



## Will corporate capex pick up after elections?

May be, may be not

- According to the official statistics, corporate (public + private financial and non-financial companies) capex in FY23 was 14.8% of GDP, better than its two-decade low of 12.9% of GDP in FY21, but the same as in the pre-pandemic years (FY17 to FY20) and much lower than its all-time peak of 21.6% of GDP in FY08. This single set of data holds the answers to two very important questions, which dominate the current economic discussions in India:
  - 1. Notwithstanding a four-decade low household net financial savings (HHNFS), why isn't India's current account deficit (CAD) wider?
  - 2. Will corporate capex pick up after 2024 general elections, assuming political stability prevails?
- The first question pertains to the present (and the recent past), while the second question is speculative regarding the future. Because of an absence of a widening in India's CAD, many analysts have dismissed the collapse in HHNFS. However, one must remember that CAD represents the entire economy's behavior, and household sector is only a subset of an economy. The answer to the first question lies in the sea change witnessed in the behavior of India's corporate sector post the great financial crisis (GFC) of 2008. Corporate investments in India took a sharp dip post-GFC, falling from its peak of 21.6% of GDP in FY08 to around 17% of GDP over the next few years (up to FY16), before it took another south bound move toward 15% of GDP in the run-up to the pandemic (Exhibit 1).
- At the same time, corporate savings fell from 14% of GDP in FY08 to about 11% of GDP in the immediate years post-GFC, but has picked up back to 14% of GDP since FY15 (it averaged 13% of GDP between FY19 and FY21). In FY23, corporate savings are estimated at 14.1% of GDP, same as in FY22 (Exhibit 2). It means that while corporate investments are way off their peak (or a decade ago) levels, corporate savings are almost the same as its pinnacle seen in FY08.
- Consequently, the corporate sector has turned from a huge net borrower (i.e., higher investments vis-à-vis savings) till early-2010s to a marginal borrower in recent years. At its peak, the net borrowings of the corporate sector amounted to 7.7% of GDP in FY08, which came down to 3% of GDP between FY14 and FY16 (Exhibit 3). During the past seven years (including the pre- and post-pandemic years, i.e. FY17-FY23), its net borrowings have averaged only 0.8% of GDP, with 0.1% of GDP in FY22 and 0.7% of GDP in FY23. At one hand, lower net borrowings of the corporate sector reflects their muted confidence (or the need) to invest; on the other hand, it represents the space available with the corporate sector to push its capex, as and when they decide to.
- In any case, it's the weak corporate investments (or lower borrowings on their part) which is keeping India's CAD contained, despite a sharp decline in HHNFS. If HHNFS remains low (to which many commentators don't give too much importance right now) but the corporate investments pick up (as is almost unanimously believed), CAD will undoubtedly widen. This is exactly what happened in all three previous episodes of investment recovery in India in late 1980s, mid-2000s and early 2010s (Exhibit 4). As India's investment rate (as % of GDP) increased to 26% in FY91 from 20% in FY87, CAD widened by 1.2 percentage points (pp) of GDP, contributing about 20% to the pick-up in investment. The contribution of foreign savings (or CAD) increased to 32% during the mid-2000s (as investment rate picked up to 38.1% of GDP in FY08 from 26.8% in FY04, CAD widened by 3.6pp of GDP) and further to 43% during the post-GFC episode (investment rate was 39% of GDP in FY12 from 34.3% in FY09, and CAD widened by 2pp of GDP during this period).
- This brings us to the second question: Will corporate capex pick up strongly from FY25 onwards after the elections are over, and assuming political stability? Like most of the times, we resort to historical data to answer this question and while it doesn't take our hopes away, it also certainly does not provide a lot of enthusiasm (Exhibit 5). A look at the movements in corporate capex in nominal terms in the pre- and post-election two-year periods since 2004 confirms that while it picked up strongly in the post-election period vs. pre-election period in 2004 and 2009, the growth difference was not significant in the last two elections (i.e., 2014 and 2019).



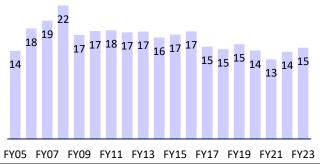
- One of the clear limitations of such analysis is that many election years in India coincided with other important developments, which, at least to some extent, cloud this analysis. 2004 was the inflection point for India (and the World), coming out from a slow-growth at the turn of the century to the best-ever growth period. 2009 was immediately after the GFC (FY09 was the pre-election year and FY10 was the post-election year for India). Again, 2014 was the year immediately after the 'Taper tantrum' and while pre-2019 was a more normal period, the post-2019 period was affected by the pandemic in early 2020 (that's why we have used FY20-FY23 average for post-2019 election period).
- Although this analysis of performance of corporate capex during the pre- and post-elections comes with major riders, there are two key takeaways: a) that post-election growth in corporate capex has been better than the pre-election growth in three of the last four elections, and b) that there was only a marginal pick-up in growth post-2014 elections, and corporate investments grew slowly after 2019 elections (based on FY20-FY23 average). The last two elections, I believe, hold more weight than 2004 and 2009 to understand the potential scenario post-2024 elections.
- Further details suggest that PSU investments exhibit greater volatility compared to those in the private corporate sector. In 2014, the recovery in corporate investments in the post-election period was largely driven by PSUs, while the same sector was responsible for the weak growth in the post-election period in 2019 (Exhibit 6). The average growth in private corporate investments during the pre- and post-election period in 2014 and 2019 was narrow-ranged, between 11% and 13%. However, the growth in PSUs capex moved wildly, as it picked up strongly in the post-election period in 2014 and weakened dramatically post-2019 election.
- Overall, thus, historical data (especially the last two elections) do not confirm any strong pick up in corporate capex in the post-election period. However, it could still happen if the central government decides to go back to pre-2021 arrangement; pushing the capex through PSEs, as it focuses on the fiscal deficit consolidation. If so, even though corporate capex improves, it will only offset lower government's capex. At the same time, if the private corporate capex also picks up after election, we must be well aware of the constraint posed by lower HHNFS, as a benign CAD could go out of hand very quickly.

Exhibit 1: Corporate capex in FY23 was similar to that in the pre-pandemic years, but lower than in FY08...

Corporate investments (% of GDP)

years are closer to FY08 peak

Corporate savings (% of GDP)



Including private and public financial and non-financial companies 2004-05 up to FY11; 2011-12 base since FY12

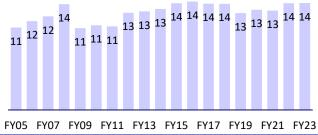


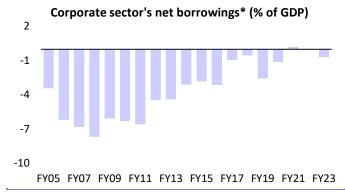
Exhibit 2: ...however, corporate savings in the past many

Source: Central Statistics Office (CSO), Reserve Bank of India (RBI), CEIC, MOFSL

30 April 2024 2

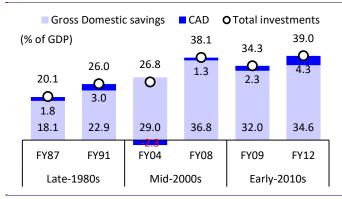


Exhibit 3: Corporate sector has moved from a large net borrower to only a marginal one in recent years



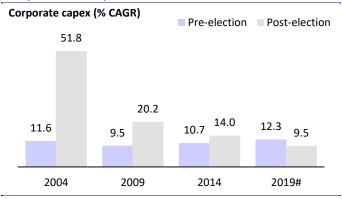
\*Savings - Investments

Exhibit 4: Investment recovery in the past has always been supported by wider CAD

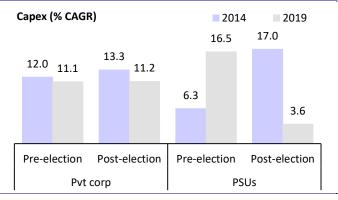


A 'negative' CAD means current account surplus Source: CSO, RBI, CEIC, MOFSL

Exhibit 5: A comparison of corporate investments in the preand post-election periods since 2004



Pre- and post-election period in 2004 was FY03-FY04 and FY05-FY06, respectively and so on except post-2019 period #Because of the pandemic, post-2019 period is FY20-FY23 average Exhibit 6: Public corporate capex has weakened materially in post-2019 election period



Pre-election 2014/2019 period = FY13-FY14/FY18-FY19; Postelection 2014/2019 period = FY15-FY16/FY20-FY23 Source: CSO, RBI, CEIC, MOFSL

Investment in securities market are subject to market risks. Read all the related documents carefully before investing

30 April 2024 3



# NOTES

30 April 2024



5

Explanation of Investment Rating		
Investment Rating	Expected return (over 12-month)	
BUY	>=15%	
SELL	<-10%	
NEUTRAL	< - 10 % to 15%	
UNDER REVIEW	Rating may undergo a change	
NOT RATED	We have forward looking estimates for the stock but we refrain from assigning recommendation	

\*In case the recommendation given by the Research Analyst is inconsistent with the investment rating legend for a continuous period of 30 days, the Research Analyst shall be within following 30 days take appropriate measures to make the recommendation consistent with the investment rating legend.

#### Disclosures

The following Disclosures are being made in compliance with the SEBI Research Analyst Regulations 2014 (herein after referred to as the Regulations).

Motial Oswal Financial Services Ltd. (MOFSL) is a SEBI Registered Research Analyst having registration no. INH000000412. MOFSL, the Research Entity (RE) as defined in the Regulations, is engaged in the business of providing Stock broking services, Depository participant services & distribution of various financial products. MOFSL is a listed public company, the details in respect of which are available on <a href="https://www.motilaloswal.com">www.motilaloswal.com</a>, MOFSL (erstwhile Motilal Oswal Securities Limited - MOSL) is registered with the Securities & Exchange Board of India (SEBI) and is a registered Trading Member with National Stock Exchange of India Ltd. (NSE) and Bombay Stock Exchange Limited (SEBI), Multi Commodity Exchange of India Limited (MCX) and National Commodity & Derivatives Exchange Limited (NCDEX) for its stock broking activities & is Depository participant with Central Depository Services Limited (CDSL) National Securities Depository Limited (NSDL),NERL, COMRIS and CCRL and is member of Association of Mutual Funds of India (IMFI) for distribution of financial products and Insurance Regulatory & Development Authority of India (IRDA) as Corporate Agent for insurance products. Details of associate entities of Motilal Oswal Financial Services Limited are available on the website at <a href="http://onlinereports.motilaloswal.com/Dormant/documents/List%20of%20Associate%20companies.pdf">http://onlinereports.motilaloswal.com/Dormant/documents/List%20of%20Associate%20companies.pdf</a>

MOFSL and its associate company(ies), their directors and Research Analyst and their relatives may; (a) from time to time, have a long or short position in, act as principal in, and buy or sell the securities or derivatives thereof of companies mentioned herein. (b) be engaged in any other transaction involving such securities and earn brokerage or other compensation or act as a market maker in the financial instruments of the company(ies) discussed herein or act as an advisor or lender/borrower to such company(ies) or may have any other potential conflict of interests with respect to any recommendation and other related information and opinions.; however the same shall have no bearing whatsoever on the specific recommendations made by the analyst(s), as the recommendations made by the analyst(s) are completely independent of the views of the associates of MOFSL even though there might exist an inherent conflict of interest in some of the stocks mentioned in the research report.

MOFSL and / or its affiliates do and seek to do business including investment banking with companies covered in its research reports. As a result, the recipients of this report should be aware that MOFSL may have a potential conflict of interest that may affect the objectivity of this report. Compensation of Research Analysts is not based on any specific merchant banking, investment banking or brokerage service transactions. Details of pending Enquiry Proceedings of Motilal Oswal Financial Services Limited are available on the website at <a href="https://galaxy.motilaloswal.com/ResearchAnalyst/PublishViewLitigation.aspx">https://galaxy.motilaloswal.com/ResearchAnalyst/PublishViewLitigation.aspx</a>

A graph of daily closing prices of securities is available at <a href="www.nseindia.com">www.nseindia.com</a>, <a href="www.nseindia.com">www.bseindia.com</a>. Research Analyst views on Subject Company may vary based on Fundamental research and Technical Research. Proprietary trading desk of MOFSL or its associates maintains arm's length distance with Research Team as all the activities are segregated from MOFSL research activity and therefore it can have an independent view with regards to Subject Company for which Research Team have expressed their views.

#### Regional Disclosures (outside India)

This report is not directed or intended for distribution to or use by any person or entity resident in a state, country or any jurisdiction, where such distribution, publication, availability or use would be contrary to law, regulation or which would subject MOFSL & its group companies to registration or licensing requirements within such jurisdictions.

### For Hong Kong:

This report is distributed in Hong Kong by Motilal Oswal capital Markets (Hong Kong) Private Limited, a licensed corporation (CE AYY-301) licensed and regulated by the Hong Kong Securities and Futures Commission (SFC) pursuant to the Securities and Futures Ordinance (Chapter 571 of the Laws of Hong Kong) "SFO". As per SEBI (Research Analyst Regulations) 2014 Motilal Oswal Securities (SEBI Reg. No. INH000000412) has an agreement with Motilal Oswal capital Markets (Hong Kong) Private Limited for distribution of research report in Hong Kong. This report is intended for distribution only to "Professional Investors" as defined in Part I of Schedule 1 to SFO. Any investment or investment activity to which this document relates is only available to professional investors and will be engaged only with professional investors." Nothing here is an offer or solicitation of these securities, products and services in any jurisdiction where their offer or sale is not qualified or exempt from registration. The Indian Analyst(s) who compile this report is/are not located in Hong Kong & are not conducting Research Analysis in Hong Kong.

#### For U.S.

Motilal Oswal Financial Services Limited (MOFSL) is not a registered broker - dealer under the U.S. Securities Exchange Act of 1934, as amended (the "1934 act") and under applicable state laws in the United States. In addition MOFSL is not a registered investment adviser under the U.S. Investment Advisers Act of 1940, as amended (the "Advisers Act" and together with the 1934 Act, the "Acts), and under applicable state laws in the United States. Accordingly, in the absence of specific exemption under the Acts, any brokerage and investment services provided by MOFSL, including the products and services described herein are not available to or intended for U.S. persons. This report is intended for distribution only to "Major Institutional Investors" as defined by Rule 15a-6(b)(4) of the Exchange Act and interpretations thereof by SEC (henceforth referred to as "major institutional investors"). This document must not be acted on or relied on by persons who are not major institutional investors. Any investment activity to which this document relates is only available to major institutional investors and will be engaged in only with major institutional investors. In reliance on the exemption from registration provided by Rule 15a-6 of the U.S. Securities Exchange Act of 1934, as amended (the "Exchange Act") and interpretations thereof by the U.S. Securities and Exchange Commission ("SEC") in order to conduct business with Institutional Investors based in the U.S., MOFSL has entered into a chaperoning agreement with a U.S. registered broker-dealer, Motilal Oswal Securities International Private Limited. ("MOSIPL"). Any business interaction pursuant to this report will have to be executed within the provisions of this chaperoning agreement.

The Research Analysts contributing to the report may not be registered /qualified as research analyst with FINRA. Such research analyst may not be associated persons of the U.S. registered broker-dealer, MOSIPL, and therefore, may not be subject to NASD rule 2711 and NYSE Rule 472 restrictions on communication with a subject company, public appearances and trading securities held by a research analyst account.

### For Singapore

In Singapore, this report is being distributed by Motilal Oswal Capital Markets (Singapore) Pte. Ltd. ("MOCMSPL") (UEN 201129401Z), which is a holder of a capital markets services license and an exempt financial adviser in Singapore. This report is distributed solely to persons who (a) qualify as "institutional investors" as defined in section 4A(1)(c) of the Securities and Futures Act of Singapore ("SFA") or (b) are considered "accredited investors" as defined in section 2(1) of the Financial Advisers Regulations of Singapore read with section 4A(1)(a) of the SFA. Accordingly, if a recipient is neither an "institutional investor" nor an "accredited investor", they must immediately discontinue any use of this Report and inform MOCMSPL.

In respect of any matter arising from or in connection with the research you could contact the following representatives of MOCMSPL. In case of grievances for any of the services rendered by MOCMSPL write to grievances@motilaloswal.com.

Nainesh Rajani

Email: nainesh.rajani@motilaloswal.com

Contact: (+65) 8328 0276

### **Specific Disclosures**

- 1 MOFSL, Research Analyst and/or his relatives does not have financial interest in the subject company, as they do not have equity holdings in the subject company.
- 2 MOFSL, Research Analyst and/or his relatives do not have actual/beneficial ownership of 1% or more securities in the subject company
- 3 MOFSL, Research Analyst and/or his relatives have not received compensation/other benefits from the subject company in the past 12 months
- 4 MOFSL, Research Analyst and/or his relatives do not have material conflict of interest in the subject company at the time of publication of research report
- 5 Research Analyst has not served as director/officer/employee in the subject company
- 6 MOFSL has not acted as a manager or co-manager of public offering of securities of the subject company in past 12 months
- 7 MOFSL has not received compensation for investment banking/ merchant banking/brokerage services from the subject company in the past 12 months
- 8 MOFSL has not received compensation for other than investment banking/merchant banking/brokerage services from the subject company in the past 12 months
- 9 MOFSL has not received any compensation or other benefits from third party in connection with the research report
- 10 MOFSL has not engaged in market making activity for the subject company

### The associates of MOFSL may have:

30 April 2024

- financial interest in the subject company
- actual/beneficial ownership of 1% or more securities in the subject company at the end of the month immediately preceding the date of publication of the Research Report or date of the public appearance.
- received compensation/other benefits from the subject company in the past 12 months
- any other potential conflict of interests with respect to any recommendation and other related information and opinions.; however the same shall have no bearing whatsoever on the specific recommendations made by the analyst(s), as the recommendations made by the analyst(s) are completely independent of the views of the associates of MOFSL even though there might exist an inherent conflict of interest in some of the stocks mentioned in the research report.
- acted as a manager or co-manager of public offering of securities of the subject company in past 12 months
- be engaged in any other transaction involving such securities and earn brokerage or other compensation or act as a market maker in the financial instruments of the company(ies) discussed herein or act as an advisor or lender/borrower to such company(ies)
- received compensation from the subject company in the past 12 months for investment banking / merchant banking / brokerage services or from other than said services.



Served subject company as its clients during twelve months preceding the date of distribution of the research report.

The associates of MOFSL has not received any compensation or other benefits from third party in connection with the research report

Above disclosures include beneficial holdings lying in demat account of MOFSL which are opened for proprietary investments only. While calculating beneficial holdings, It does not consider demat accounts which are opened in name of MOFSL for other purposes (i.e holding client securities, collaterals, error trades etc.). MOFSL also earns DP income from clients which are not considered in above disclosures. Analyst Certification

The views expressed in this research report accurately reflect the personal views of the analyst(s) about the subject securities or issues, and no part of the compensation of the research analyst(s) was, is, or will be directly or indirectly related to the specific recommendations and views expressed by research analyst(s) in this report.

This report has been prepared by MOFSL and is meant for sole use by the recipient and not for circulation. The report and information contained herein is strictly confidential and may not be altered in any way, transmitted to, copied or distributed, in part or in whole, to any other person or to the media or reproduced in any form, without prior written consent of MOFSL. The report is based on the facts, figures and information that are considered true, correct, reliable and accurate. The intent of this report is not recommendatory in nature. The information is obtained from publicly available media or other sources believed to be reliable. Such information has not been independently verified and no guaranty, representation of warranty, express or implied, is made as to its accuracy, completeness or correctness. All such information and opinions are subject to change without notice. The report is prepared solely for informational purpose and does not constitute an offer document or solicitation of offer to buy or sell or subscribe for securities or other financial instruments for the clients. Though disseminated to all the customers simultaneously, not all customers may receive this report at the same time. MOFSL will not treat recipients as customers by virtue of their receiving this report.

#### Disclaimer:

The report and information contained herein is strictly confidential and meant solely for the selected recipient and may not be altered in any way, transmitted to, copied or distributed, in part or in whole, to any other person or to the media or reproduced in any form, without prior written consent. This report and information herein is solely for informational purpose and may not be used or considered as an offer document or solicitation of offer to buy or sell or subscribe for securities or other financial instruments. Nothing in this report constitutes investment, legal, accounting and tax advice or a representation that any investment or strategy is suitable or appropriate to your specific circumstances. The securities discussed and opinions expressed in this report may not be suitable for all investors, who must make their own investment decisions, based on their own investment objectives, financial positions and needs of specific recipient. This may not be taken in substitution for the exercise of independent judgment by any recipient. Each recipient of this document should make such investigations as it deems necessary to arrive at an independent evaluation of an investment in the securities of companies referred to in this document (including the merits and risks involved), and should consult its own advisors to determine the merits and risks of such an investment. The investment discussed or views expressed may not be suitable for all investors. Certain transactions -including those involving futures, options, another derivative products as well as non-investment grade securities - involve substantial risk and are not suitable for all investors. No representation or warranty, express or implied, is made as to the accuracy, completeness or fairness of the information and opinions contained in this document. The Disclosures of Interest Statement incorporated in this document is provided solely to enhance the transparency and should not be treated as endorsement of the views expressed in the report. This information is subject to change without any prior notice. The Company reserves the right to make modifications and alternations to this statement as may be required from time to time without any prior approval. MOFSL, its associates, their directors and the employees may from time to time, effect or have effected an own account transaction in, or deal as principal or agent in or for the securities mentioned in this document. They may perform or seek to perform investment banking or other services for, or solicit investment banking or other business from, any company referred to in this report. Each of these entities functions as a separate, distinct and independent of each other. The recipient should take this into account before interpreting the document. This report has been prepared on the basis of information that is already available in publicly accessible media or developed through analysis of MOFSL. The views expressed are those of the analyst, and the Company may or may not subscribe to all the views expressed therein. This document is being supplied to you solely for your information and may not be reproduced, redistributed or passed on, directly or indirectly, to any other person or published, copied, in whole or in part, for any purpose. This report is not directed or intended for distribution to, or use by, any person or entity who is a citizen or resident of or located in any locality, state, country or other jurisdiction, where such distribution, publication, availability or use would be contrary to law, regulation or which would subject MOFSL to any registration or licensing requirement within such jurisdiction. The securities described herein may or may not be eligible for sale in all jurisdictions or to certain category of investors. Persons in whose possession this document may come are required to inform themselves of and to observe such restriction. Neither the Firm, not its directors, employees, agents or representatives shall be liable for any damages whether direct or indirect, incidental, special or consequential including lost revenue or lost profits that may arise from or in connection with the use of the information. The person accessing this information specifically agrees to exempt MOFSL or any of its affiliates or employees from, any and all responsibility/liability arising from such misuse and agrees not to hold MOFSL or any of its affiliates or employees responsible for any such misuse and further agrees to hold MOFSL or any of its affiliates or employees free and harmless from all losses, costs, damages, expenses that may be suffered by the person accessing this information due to any errors and delays This report is meant for the clients of Motilal Oswal only.

Investment in securities market are subject to market risks. Read all the related documents carefully before investing.

Registration granted by SEBI and certification from NISM in no way guarantee performance of the intermediary or provide any assurance of returns to investors.

Registered Office Address: Motilal Oswal Tower, Rahimtullah Sayani Road, Opposite Parel ST Depot, Prabhadevi, Mumbai-400025; Tel No.: 022 - 71934200 / 71934263; www.motilaloswal.com.

Correspondence Address: Palm Spring Centre, 2nd Floor, Palm Court Complex, New Link Road, Malad (West), Mumbai- 400 064. Tel No: 022 71881000. Details of Compliance Officer: Neeraj Agarwal, Email Id: na@motilaloswal.com, Contact No.:022-40548085.

Grievance Redressal Cell:

Contact Person	Contact No.	Email ID
Ms. Hemangi Date	022 40548000 / 022 67490600	query@motilaloswal.com
Ms. Kumud Upadhyay	022 40548082	servicehead@motilaloswal.com
Mr. Ajay Menon	022 40548083	am@motilaloswal.com
D : : :: : : : : : : : : : : : : : : :		1110D1 111 DD 10 0015 D

Registration details of group entities.: Motilal Oswal Financial Services Ltd. (MOFSL): INZ000158836 (BSE/NSE/MCX/NCDEX); CDSL and NSDL: IN-DP-16-2015; Research Analyst: INH000000412 . AMFI: ARN .: 146822. IRDA Corporate Agent - CA0579. Motilal Oswal Financial Services Ltd. is a distributor of Mutual Funds, PMS, Fixed Deposit, Insurance, Bond, NCDs and IPO products

Customer having any query/feedback/ clarification may write to query@motilaloswal.com. In case of grievances for any of the services rendered by Motilal Oswal Financial Services Limited (MOFSL) write to grievances@motilaloswal.com, for DP to dpgrievances@motilaloswal.com.

30 April 2024 6