Daily Trading Bites I Equity Derivatives I



Market Round Up

After initial volatility, Indian markets continued to inch northwards on back of short covering coupled with fresh buying in auto, metal, capital goods, nbfc and selected heavy weight stocks that helped nifty to close at record high. In last few minutes some profit booking was seen in markets that dragged nifty from higher levels but finally managed to close above 9250 with gains of 27 points.

- Fresh long accumulation was seen in banknifty fut. whereas nifty fut continued to see short covering and shed almost 3.30 lakh shares in OI.
- From lower levels short unwinding pressure was seen in infra, pharma, auto and metal sector. Major covering was seen in stocks like lupin, zee, dabur, infratel, ncc and maruti.
- Buying interest was seen in banking, capital goods and realty sector. Stocks like pvr, mfsl, titan, tvsmotor, engineersin and adaniport added fresh longs.
- Ujjivan, apollohosp, bharatfin, coalindia, hdfc and cesc were some of the stocks that saw short addition.

Taking clues from weak global markets, today domestic indices will open on negative note but on lower end nifty will find strong support around 9200 levels and from those levels pullback is expected. Overall, market undertone remains bullish and nifty is expected to test 9320-9380 levels in short term.

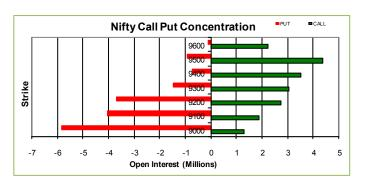
Recommendation

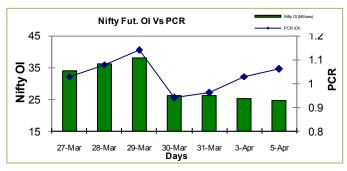
Script	Action	Initiation	Target	SL
SBIN	BUY	Above 295	308	290
TECHM	SELL	Around 450	432	458

FII ACTION (RS. Crores)				
	Buy	Sell	Net(Cr)	OI (Cr.)
Index Fut.	2046.08	1411.18	634.90	22882.49
Index Opt	22127.97	22225.39	-97.42	54960.20
Stock Fut.	5970.14	6261.50	-291.36	82148.14
Stock Opt	4854.24	4806.33	47.92	3896.25
Total	34998	34704	294	163887

Options					
Most Active Nifty Options					
Scrip Strike Option Contract Open Price Type Traded Interest					
NIFTY	9300	CE	133116	3067350	
NIFTY	9200	PE	102452	3676200	
NIFTY	9500	CE	101174	4382700	
Most Active Stock Options					
RELIANCE	1400	CE	9788	992000	
RELIANCE	1420	CE	5499	409000	
RELIANCE	1440	CE	5182	538000	

F&O Statistics



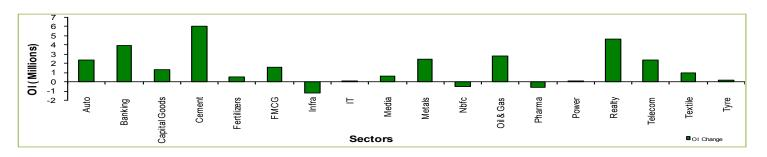


Nifty Futures Support / Resistance

RESISTANCE	9305	9323
SUPPORT	9258	9229

Gainers / Losers					
Top OI Gainer					
Scrip	CI. Price	OI Chg.	Price Chg	OI % Ch	
PVR	1531.4	121200	86.4	202.0	
MFSL	598.6	1298000	28.0	101.5	
MUTHOOTFIN	398.4	330000	15.4	67.3	
DALMIABHA	2077.9	48000	98.4	48.2	
EQUITAS	170.7	1299200	-1.0	30.7	
Top OI Loser / Least Gainers					
WOCKPHARMA	769.1	-201000	-0.4	-5.1	
CIPLA	593.4	-343000	-0.1	-5.2	
BHARATFORG	1075.1	-228000	-3.0	-5.2	
DABUR	284.1	-642500	3.4	-5.5	
SRTRANSFIN	1109.9	-145800	3.9	-7.2	

Sector OI Change





Daily Trading Bites I Equity Derivatives I



TEAM

ANALYST	DESIGNATION	EMAIL	TELEPHONE
Aditya Agarwal	Head — Technical Research	aditya@way2wealth.com	+9122-61462955
Harish Jujarey	Sr. Technical Analyst – Commodity	harishjujarey@way2wealth.com	+9122-61462952
Mohit Agarwal	Technical Analyst – Forex & Commodity	mohitk@way2ealth.com	+9122-61462954
Monil Shah, CMT	Technical Analyst – Equity & Forex	monilshah@way2wealth.com	+9122-61462980

<u>Disclaimer</u>

Analyst Certification: I, Aditya Agarwal, the research analyst and author of this report, hereby certify that the views expressed in this research report accurately reflect our personal views about the subject securities, issuers, products, sectors or industries. It is also certified that no part of the compensation of the analyst(s) was, is, or will be directly or indirectly related to the inclusion of specific recommendations or views in this research. The analyst(s), principally responsible for the preparation of this research report, receives compensation based on overall revenues of the company (Way2Wealth Brokers Private Limited, hereinafter referred to as Way2Wealth) and has taken reasonable care to achieve and maintain independence and objectivity in making any recommendations.

It is confirmed that Aditya Agarwal, the author of this report has not received any compensation from the companies mentioned in the report in the preceding 12 months. Our research professionals are paid in part based on the profitability of Way2Wealth, which include earnings from other business. Neither Way2Wealth nor its directors, employees, agents or representatives shall be liable for any damages whether direct or indirect, incidental, special or consequential including lost revenue or lost profits that may arise from or in connection with the use of the information contained in this report.

This report is for the personal information of the authorized recipient and does not construe to be any investment, legal or taxation advice to you. Way2Wealth is not soliciting any action based upon it. Nothing in this research shall be construed as a solicitation to buy or sell any security or product, or to engage in or refrain from engaging in any such transaction. The contents of this material are general and are neither comprehensive nor appropriate for every individual and are solely for the informational purposes of the readers. This material does not take into account the specific objectives, financial situation or needs of an individual/s or a Corporate/s or any entity/s.

This research has been prepared for the general use of the clients of the Way2Wealth and must not be copied, either in whole or in part, or distributed or redistributed to any other person in any form. If you are not the intended recipient you must not use or disclose the information in this research in any way. Though disseminated to all the customers simultaneously, not all customers may receive this report at the same time. Way2Wealth will not treat recipients as customers by virtue of their receiving this report. The distribution of this document in other jurisdictions may be restricted by the law applicable in the relevant jurisdictions and persons into whose possession this document comes should inform themselves about, and observe any such restrictions.

The report is based upon information obtained from sources believed to be reliable, but we do not make any representation or warranty that it is accurate, complete or up to date and it should not be relied upon as such. Way2Wealth or any of its affiliates or employees makes no warranties, either express or implied of any kind regarding any matter pertaining to this report, including, but not limited to warranties of suitability, fitness for a particular purpose, accuracy, timeliness, completeness or non-infringement. We accept no obligation to correct or update the information or opinions in it. Way2Wealth or any of its affiliates or employees shall not be in any way responsible for any loss or damage that may arise to any person from any inadvertent error in the information contained in this report. The recipients of this report should rely on their own investigations. In no event shall Way2Wealth be liable for any damages of any kind, including, but not limited to, indirect, special, incidental, consequential, punitive, lost profits, or lost opportunity, whether or not Way2Wealth has advised of the possibility of such damages.

This material contains statements that are forward-looking; such statements are based upon the current beliefs and expectations and are subject to significant risks and uncertainties. Actual results may differ from those set forth in the forward-looking statements. These uncertainties include but are not limited to: the risk of adverse movements or volatility in the securities markets or in interest or foreign exchange rates or indices; adverse impact from an economic slowdown; downturn in domestic or foreign securities and trading conditions or markets; increased competition; unfavourable political and diplomatic developments; change in the governmental or regulatory policies; failure of a corporate event and such others. This is not an offer to buy or sell or a solicitation of an offer to buy or sell any security or instrument or to participate in any particular trading strategy. No part of this material may be copied or duplicated in any form by any means or redistributed without the written consent of Way2Wealth. In no event shall any reader publish, retransmit, redistribute or otherwise reproduce any information provided by Way2Wealth in any format to anyone. Way2Wealth and its affiliates, officers, directors and employees including persons involved in the preparation or issuance of this report may from time to time have interest in securities / positions, financial or otherwise in the securities related to the information contained in this report.

