Daily Trading Bites I Equity Derivatives I



Market Round Up

Taking clues from strong global markets, Indian indices opened on positive note but as expected nifty failed to sustain above 9200 levels and sharp selling pressure was seen in second half of trades that dragged indices in negative zone and finally nifty closed at day's low level of 9105 down by 34 points.

- Long unwinding was seen in all the major indices in yesterday's session. Nifty fut. shed almost 3 lakh shares in OI whereas premium reduced to 18 points from 29 points a day before.
- Profit booking was seen across the board in Tuesday's trade and overall stock fut shed almost 2.50 Cr. shares in OI. Major unwinding was seen in stocks like ibrealest, cairn, dlf, infibeam, hdil and jswsteel.
- Fresh short positions were added in cement, infra and metal sector. Stocks like arvind, indigo, hindzinc, ambujacem, tatasteel and cummins saw short accumulation.
- Irb, muthootfin, adanient, adanipower, l&tfh and bankindia were some of the stocks that saw buying interest.

Taking yesterdays correction ahead, today markets are expected to open on flat to negative note and will continue to see selling pressure on higher levels. On lower side, if nifty sustain below 9100-9080 levels than selling pressure will intensified and in that case we expect nifty to test 9000-8980 levels in short term.

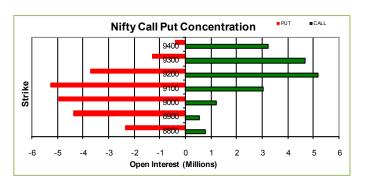
Recommendation

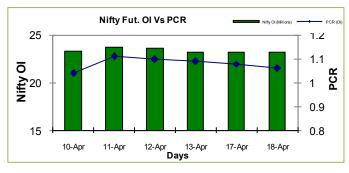
Script	Action	Initiation	Target	SL
ARVIND	SELL	Below 385	370	392
TATACOMM	BUY	Around 712	730	704

FII Action (Rs. Crores)				
	Buy	Sell	Net(Cr)	OI (Cr.)
Index Fut.	1878.73	2123.50	-244.78	22087.23
Index Opt	66236.54	64843.45	1393.09	66004.93
Stock Fut.	9420.65	9260.47	160.18	78888.67
Stock Opt	9983.37	9870.36	113.01	7176.07
Total	87519	86098	1422	174157

Options				
Most Active Nifty Options				
Scrip	Strike Price	Option Type	Contract Traded	Open Interest
NIFTY	9100	PE	381214	5272800
NIFTY	9200	CE	358783	5198925
NIFTY	9300	CE	321667	4671150
Most Active Stock Options				
ICICIBANK	290	CE	9242	6862500
RELINFRA	600	CE	6875	1879800
RELIANCE	1400	CE	6399	1197500
		<u> </u>	·	

F&O Statistics



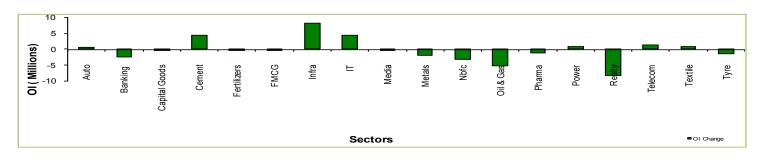


Nifty Futures Support / Resistance

RESISTANCE	9208	9293
SUPPORT	9077	9030

Gainers / Losers					
Top OI Gainer					
Scrip	Cl. Price	OI Chg.	Price Chg	OI % Ch	
			Clig		
MUTHOOTFIN	397.7	166500	1.8	13.8	
ARVIND	388.5	740000	-11.8	11.1	
INDIGO	1081.0	105600	-15.5	10.9	
HINDZINC	274.3	1110400	-4.8	8.3	
UBL	734.0	78400	-20.5	8.0	
Top OI Loser / Least Gainers					
APOLLOTYRE	227.1	-1206000	-2.3	-9.7	
JSWENERGY	63.8	-6760000	0.0	-9.8	
DCBBANK	177.2	-936000	3.7	-12.9	
CAIRN	282.5	-3314500	-6.3	-12.9	
IBREALEST	135.1	-3650000	-12.7	-15.5	

Sector OI Change





Daily Trading Bites I Equity Derivatives I



TEAM

ANALYST	DESIGNATION	EMAIL	TELEPHONE
Aditya Agarwal	Head — Technical Research	aditya@way2wealth.com	+9122-61462955
Harish Jujarey	Sr. Technical Analyst – Commodity	harishjujarey@way2wealth.com	+9122-61462952
Mohit Agarwal	Technical Analyst – Forex & Commodity	mohitk@way2ealth.com	+9122-61462954
Monil Shah, CMT	Technical Analyst – Equity & Forex	monilshah@way2wealth.com	+9122-61462980

<u>Disclaimer</u>

Analyst Certification: I, Aditya Agarwal, the research analyst and author of this report, hereby certify that the views expressed in this research report accurately reflect our personal views about the subject securities, issuers, products, sectors or industries. It is also certified that no part of the compensation of the analyst(s) was, is, or will be directly or indirectly related to the inclusion of specific recommendations or views in this research. The analyst(s), principally responsible for the preparation of this research report, receives compensation based on overall revenues of the company (Way2Wealth Brokers Private Limited, hereinafter referred to as Way2Wealth) and has taken reasonable care to achieve and maintain independence and objectivity in making any recommendations.

It is confirmed that Aditya Agarwal, the author of this report has not received any compensation from the companies mentioned in the report in the preceding 12 months. Our research professionals are paid in part based on the profitability of Way2Wealth, which include earnings from other business. Neither Way2Wealth nor its directors, employees, agents or representatives shall be liable for any damages whether direct or indirect, incidental, special or consequential including lost revenue or lost profits that may arise from or in connection with the use of the information contained in this report.

This report is for the personal information of the authorized recipient and does not construe to be any investment, legal or taxation advice to you. Way2Wealth is not soliciting any action based upon it. Nothing in this research shall be construed as a solicitation to buy or sell any security or product, or to engage in or refrain from engaging in any such transaction. The contents of this material are general and are neither comprehensive nor appropriate for every individual and are solely for the informational purposes of the readers. This material does not take into account the specific objectives, financial situation or needs of an individual/s or a Corporate/s or any entity/s.

This research has been prepared for the general use of the clients of the Way2Wealth and must not be copied, either in whole or in part, or distributed or redistributed to any other person in any form. If you are not the intended recipient you must not use or disclose the information in this research in any way. Though disseminated to all the customers simultaneously, not all customers may receive this report at the same time. Way2Wealth will not treat recipients as customers by virtue of their receiving this report. The distribution of this document in other jurisdictions may be restricted by the law applicable in the relevant jurisdictions and persons into whose possession this document comes should inform themselves about, and observe any such restrictions.

The report is based upon information obtained from sources believed to be reliable, but we do not make any representation or warranty that it is accurate, complete or up to date and it should not be relied upon as such. Way2Wealth or any of its affiliates or employees makes no warranties, either express or implied of any kind regarding any matter pertaining to this report, including, but not limited to warranties of suitability, fitness for a particular purpose, accuracy, timeliness, completeness or non-infringement. We accept no obligation to correct or update the information or opinions in it. Way2Wealth or any of its affiliates or employees shall not be in any way responsible for any loss or damage that may arise to any person from any inadvertent error in the information contained in this report. The recipients of this report should rely on their own investigations. In no event shall Way2Wealth be liable for any damages of any kind, including, but not limited to, indirect, special, incidental, consequential, punitive, lost profits, or lost opportunity, whether or not Way2Wealth has advised of the possibility of such damages.

This material contains statements that are forward-looking; such statements are based upon the current beliefs and expectations and are subject to significant risks and uncertainties. Actual results may differ from those set forth in the forward-looking statements. These uncertainties include but are not limited to: the risk of adverse movements or volatility in the securities markets or in interest or foreign exchange rates or indices; adverse impact from an economic slowdown; downturn in domestic or foreign securities and trading conditions or markets; increased competition; unfavourable political and diplomatic developments; change in the governmental or regulatory policies; failure of a corporate event and such others. This is not an offer to buy or sell or a solicitation of an offer to buy or sell any security or instrument or to participate in any particular trading strategy. No part of this material may be copied or duplicated in any form by any means or redistributed without the written consent of Way2Wealth. In no event shall any reader publish, retransmit, redistribute or otherwise reproduce any information provided by Way2Wealth in any format to anyone. Way2Wealth and its affiliates, officers, directors and employees including persons involved in the preparation or issuance of this report may from time to time have interest in securities / positions, financial or otherwise in the securities related to the information contained in this report.

