

Equity

Nifty

Sensex

Nasdaq

DowJones

Hangseng

Shanghai

Strait Times

Nikkei

Kospi

Taiwan

FTSE

CAC

DAX

Latest

8186

26626

19763

5383

22001

3104

19114

2881

2026

9254

7143

4862

11481

% Chg

1.01

0.99

-0.29

-0.90

0.96

0.24

-0.16

-0.29

0.00

1.10

0.32

0.49

0.26

Morning Report

| 02 | Ja | nu | a | ry | 2 | 0 | 1 | 7 |
|----|----|----|---|----|---|---|---|---|
|----|----|----|---|----|---|---|---|---|

| • | | | | | |
|---------------------|----------|-------|------------|-----------|--------|
| NSE Sect. Indices | Latest | % Chg | Nift | y Gainers | |
| NIFTY IT | 10399.25 | 1.04 | Company | Price(Rs) | Chg(%) |
| NIFTY BANK | 18177.20 | 0.80 | AUROPHARMA | 668.00 | 3.21 |
| NIFTY 500 | 6982.80 | 0.97 | BOSCHLTD | 21200.00 | 2.66 |
| NIFTY FMCG | 20754.10 | 1.73 | GAIL | 436.55 | 2.58 |
| NIFTY INFRA | 2712.25 | 0.88 | SUNPHARMA | 628.80 | 2.29 |
| NIFTY AUTO | 9141.75 | 0.36 | ITC | 240.80 | 2.03 |
| NIFTY ENERGY | 10271.55 | 1.21 | Nif | ty Losers | |
| NIFTY PHARMA | 10267.00 | 1.33 | Company | Price(Rs) | Chg(%) |
| Advances / Declines | BSE | NSE | BPCL | 633.95 | (0.89) |
| Advances | 1772 | 1146 | BAJAJ-AUTO | 2634.00 | (0.66) |
| Declines | 853 | 437 | ONGC | 190.80 | (0.42) |
| Unchanged | 188 | 94 | TATASTEEL | 391.00 | (0.34) |
| Total | 2813 | 1677 | DRREDDY | 3056.00 | (0.33) |

Market Sensor

US market finished 2016 with a thud on Friday after all three major indexes ended the year with three straight days of losses for the first time since Nov. 4.Dow Jones Industrial Average was down 0.29% or 57.18 points at 19762.60 Nasdaq Composite was down 0.90% or 48.97 points at 5383.12 Standard & Poor's 500 was down 0.46% or 10.43 points at 2238.83.

Indian Equity market gained nearly a percent on final trading day of the calendar year, thanks to favorable domestic cues. FM's statement on positive impact of demonetization on tax collection and easing of working capital lending norms to MSEs by the RBI aided to the sentiment. Nifty ended the previous day with a gain of 1.01% or 82.20 points at 8185.85. On Friday's trading session, FIIs sold net Rs.585.64 Cr in cash market and bought Rs.3244.28 Cr in derivative segment. Whereas, DII bought net Rs.725.26 Cr in cash segment.

Global News

China's economy is on a steady growth path as 2016 ends, supported by a housing boom and billions in government investment, but the mood of policymakers is more cautious than celebratory as they face "complexity" in the new year. (Reuters)

China will focus freeing foreign on up investment in banking, insurance, securities and futures as part of a wider opening up of the services sector, the country's state planner said in a document on Friday. (Reuters)

South Korea lowered its growth outlook for next year as it sees weaker domestic demand and waning job growth holding back recovery in Asia's fourth-largest economy. (Reuters)

Morale in large British companies hit an 18-month high in the fourth quarter, bolstered by robust economic growth and recovering fully from a slump that followed the Brexit vote, a survey showed on Thursday. (Reuters)

Japan's factory output rose in November and manufacturers expect to ramp up production in coming months, data showed on Wednesday, underscoring the central bank's view that a pick-up in global demand will underpin a steady economic recovery. (Reuters)

| TATASTEEL | 391 | 391.00 | | | |
|---------------|--------------------|------------------------|---------------------|--|--|
| DRREDDY | 3056 | .00 | (0.33) | | |
| Vol. Shockers | Last Day (Lakh) | 2 Wk Avg. (Lakh) | Vol. Ch. (Times) | | |
| ABIRLANUVO | 62.70 | 6.4 | 10 | | |
| GPPL | 20.96 | 2.4 | 9 | | |
| HAVELLS | 24.99 | 3.1 | 8 | | |
| LUXIND | 0.92 | 0.2 | 6 | | |
| RBL | 0.50 | 0.1 | 5 | | |

| Indian Forex | Clos | sing | Chį | 3 | % Chg | |
|---------------|------------------|-------|---------|----|----------|--|
| USD/INR | 67.9 | 955 | (0.169) | | (0.25) | |
| GBP/INR | 83.4 | 421 | 0.0 | 03 | 0.00 | |
| EUR/INR | 71.6 | 618 | 0.4 | 07 | 0.57 | |
| JPY/INR | 58.2 | 220 | (0.19 | 0) | (0.33) | |
| Precious Me | tal | Clo | sing | Cł | ng (Rs.) | |
| Gold (Rs/10 | gm) | 27 | 7771 | | 167 | |
| Silver (Rs/1k | (g) | 39 | 9770 | | 109 | |
| Commoditie | S | | Price | ç | % Chg. | |
| Crude (US\$/ | Crude (US\$/BBL) | | 53.7 | | (0.32) | |
| Brent (US\$/E | Brent (US\$/BBL) | | 56.8 | | (0.14) | |
| Gold (US/oz) |) | 1 | 1151.7 | | (0.93) | |
| Silver (US\$/ | oz) | | 16.0 | | (1.90) | |
| Copper (US\$ | /MT) | 5 | 5501.0 | | (0.24) | |
| Alum (US\$/N | 1T) | 1 | 1713.5 | | 0.03 | |
| Zinc(US\$/M | Г) | 2 | 2563.0 | | 0.91 | |
| ADR | | Cl. \ | /alues | 9 | % Chg. | |
| ICICI Bank | | | 7.49 | | 1.22 | |
| HDFC Bank | | | 60.68 | | (0.25) | |
| Infosys | | | 14.83 | | 0.61 | |
| Vedanta Ltd | | | 12.72 | | 0.95 | |
| Dr. Deddy's l | abs | | 45.28 | | 1.12 | |
| Wipro | | | 9.68 | | 0.83 | |
| | | | | | | |

34.39

0.44

Tata Motors



Economic News

- Fiscal deficit touched the Rs 4.58 lakh crore mark, or 85.8 per cent of the budget estimate (BE) for the whole financial year, at the end of April-November.
- Extending warm wishes to citizens of India on the occasion of New Year, Union Finance Minister Arun Jaitley on Sunday said that he is hopeful about the Goods and Service Tax (GST) being implemented in 2017 and confident that the digistised economy would be the future of the country.
- Deposits in Jan Dhan account have more than doubled to Rs 87,000 crore in 45 days post demonetisation, prompting the tax department to "dissect" information relating to such deposits, a top government official said.
- The Reserve Bank of India (RBI) on Saturday night came out with conditions for exchange of defunct notes for those, including nonresident Indians (NRIs), who failed to do so till the last day for depositing the invalid currency notes in banks.
- Banning of high value notes would lower growth rate due to economic slowdown in the third and fourth quarters of financial year 2016-17, said industry apex body Assocham on Friday.
- The Prime Minister Narendra Modi in a major fillip to the government's housing for all initiative, announced two schemes launched under Pradhan Mantri Awas Yojana (PMAY), which according to analysts help the poor in rural and semi-urban areas.
- Prime Minister Narendra Modi on Saturday said it was unacceptable that only 2.4 million people in the country have declared that they earn over Rs 10 lakh a year.
- Prime Minister Narendra Modi on Saturday announced the government would give rebates of three and four per cent on interest rates to the people who would seek loans to build their houses in 2017.
- Addressing the nation on New Year's Eve on the impact of demonetisation and the roadmap ahead for the economy, Prime Minister Narendra Modi on Saturday said India has gone through a massive cleansing process and purification drive (Shuddhi Yatra).

Domestic News

Oil marketing companies increased petrol prices by Rs 1.29 a litre -- the third increase in a month, and diesel rate was raised by 97 paise a litre -the second hike in a fortnight. Jet fuel price hiked by 8.6 percent.

In a major land deal, realty firm K Raheja Corp and Singapore's sovereign wealth fund GIC will jointly purchase a property located at Worli, Mumbai for Rs 610 crore from Siemens.

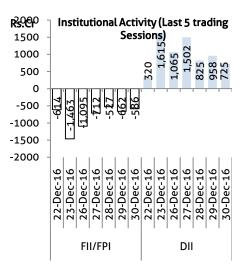
✤ Bed and bath linen retailer Bombay Dyeing & Manufacturing Co said it has inked an agreement for sale of land, building and some machinery of Ranjangaon unit at an aggregate value of Rs 174.45 crore.

Transformers and Rectifiers India has been awarded the order amounting to Rs 92 crore from Gujarat Energy Transmission Corporation Limited (GETCO).

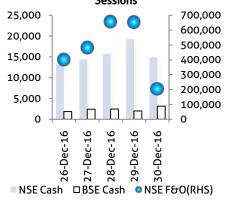
Navneet Education completed 100% acquisition of Encyclopedia Britannica

Public sectot banks State Bank, Punjab National Bank (PNB) and Union Bank slashed their benchmark lending rates by up to 90 basis points.

| Ch | g % Chg |
|-------|---------------------------------------|
| 0.00 | 30 0.00 |
| 0.00 | 87 0.71 |
| 0.40 | 00 0.34 |
| | |
| osing | Chg |
| 6.81 | 0.70 bps |
| 6.10 | -1.67 bps |
| | 0.00 0.00 0.40 osing 6.81 |



Rs.Cr Market Turnover - last 5 Trading Rs.Cr Sessions





Domestic News (Cont...)

Premier Explosives has bagged an order worth Rs 33.18 crore from the Ministry of Defence for supplying chaffs and flares.

Mahanagar Gas launched CNG-fueled two-wheeler, whose cost of running comes to 60 paise a kilometre and will also help in cutting emission level.

IL&FS Engineering gets Rs 242 crore road contract in Karnataka.

Shilpi Cables board approves acquisition of 100 percent stake in UAE-based Gulf Aglow LED, a maker of lighting products, for an disclosed amount.

ONGC's acquisition of 80 percent stake in GSPC will be without a debt takeover.

♦ As many as five developers, including that of L&T Construction have sought the government's nod to set up new special economic zones in the country.

Merck gets demand notice from National Pharmaceutical Pricing Authority (NPPA) demanding a sum of Rs 11.68 crore plus interest of Rs 15.78 crore for alleged overcharging of price of the formulation, Polybion L 100 ML syrup.

♦ GTPL Hathway, a material subsidiary of Hathway Cable & Datacom has filed Draft Red Herring Prospectus with Securities and Exchange Board of India as well as with both the Stock Exchanges.

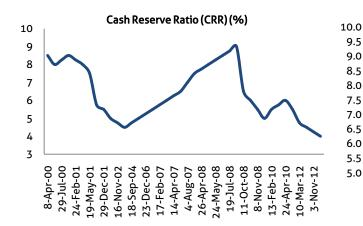
Ujaas Energy Limited has received Letter of Intent from MOIL Limited for design, engineering, procurement and supply, construction, erection, testing and commissioning of a 5 MW Solar power PV Plant in Maharashtra.

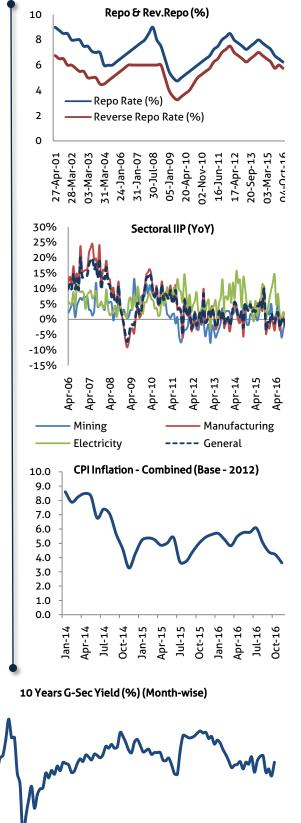
✤ Majestic Reasearch Services and Solutions divestment of stake in the Joint Venture between MRSS and Analysis the Scent International GmbH on December 28,2016 due to strategic differences in the business model will be followed.

Navy cut, Gold Flake price hike could hit ITC's sales

Country's largest car maker Maruti Suzuki India (MSI) reported 1 per cent decline in total sales at 1,17,908 units in December 2016 as against 1,19,149 units in the year-ago period.

Royal Enfield, the two-wheeler division of Eicher Motors, reported a 42 per cent jump in total sales at 57,398 units in December 2016.





an-13

Jul-13 an-14 Jul-14

Jul-08 an-09 Jul-09 Jan-10 Jul-10 Jul-11 Jul-12 Jul-12 Jul-12

an-08

an-16

Jul-15



Bulk Deal - NSE

| Date | Security Name | Client Name | Buy/Sell | Traded Qty. | Price |
|-----------|---------------------------|---|----------|-------------|-------|
| 30-Dec-16 | Cholamandalam In & Fin Co | DYNASTY ACQUISITION (FDI) LTD | SELL | 3775089 | 975.0 |
| 30-Dec-16 | R.P.P. Infra Projects Ltd | SHAH BABULAL VADILAL | BUY | 151234 | 232.6 |
| 30-Dec-16 | Energy Development Compan | ADJUVANT TECHNOLOGIES PRIVATE LIMITED . | SELL | 293944 | 77.8 |
| 30-Dec-16 | Upper Ganges Sug & Ind | ARUNA ANANT DESAI | BUY | 60695 | 312.9 |
| 30-Dec-16 | Sanco Industries Ltd. | HUF SANJAY GUPTA | SELL | 100000 | 110.0 |

Bulk Deal - BSE

| Date | Security Name | Client Name | Buy/Sell | Traded Qty. | Price |
|-----------|---------------|------------------------------------|----------|-------------|--------|
| 30-Dec-16 | ABIRLANUVO | IGH HOLDINGS PRIVATE LIMITED | В | 4,200,000 | 1358.7 |
| 30-Dec-16 | VISHAL | LTS INVESTMENT FUND LTD | В | 78,000 | 375.0 |
| 30-Dec-16 | ARNAVCORP | BULLTEXT REALITY PRIVATE LIMITED | S | 1,123,829 | 2.5 |
| 30-Dec-16 | RIBATEX | STRM TRADING FOCUS PRIVATE LIMITED | В | 60,031 | 43.3 |
| 30-Dec-16 | SYBLY | DINESH SHAH | В | 319,724 | 7.3 |

Corporate Actions

| Scrip Code | Scrip Name | Ex-Date | Purpose | Record Date |
|------------|------------|-----------|------------------------------------|-------------|
| 533373 | IPRU1099 | 02-Jan-17 | Temporary Suspension | 03-Jan-17 |
| 533375 | IPRU1100P | 02-Jan-17 | Temporary Suspension | 03-Jan-17 |
| 533369 | IPRU1306 | 02-Jan-17 | Temporary Suspension | 03-Jan-17 |
| 533371 | IPRU1307P | 02-Jan-17 | Temporary Suspension | 03-Jan-17 |
| 533376 | IPRU1692 | 02-Jan-17 | Temporary Suspension | 03-Jan-17 |
| 535675 | IPRU8065 | 02-Jan-17 | Temporary Suspension | 03-Jan-17 |
| 535676 | IPRU8066 | 02-Jan-17 | Temporary Suspension | 03-Jan-17 |
| 535677 | IPRU8119 | 02-Jan-17 | Temporary Suspension | 03-Jan-17 |
| 539982 | ASYL | 04-Jan-17 | Bonus issue 3:20 | 05-Jan-17 |
| 500228 | JSWSTEEL | 04-Jan-17 | Stock Split From Rs.10/- to Rs.1/- | 05-Jan-17 |
| 532129 | HEXAWARE | 05-Jan-17 | Buy Back of Shares | 06-Jan-17 |
| 539997 | KPL | 05-Jan-17 | Interim Dividend - Rs 0.6000 | 06-Jan-17 |
| 532663 | SASKEN | 05-Jan-17 | Buy Back of Shares | 06-Jan-17 |
| 530759 | STERTOOLS | 09-Jan-17 | Stock Split From Rs.10/- to Rs.2/- | 10-Jan-17 |
| 533106 | OIL | 12-Jan-17 | Bonus issue 1:3 | 13-Jan-17 |
| 532424 | GODREJCP | 06-Feb-17 | | 07-Feb-17 |
| | | | | |
| | | | | |
| | | | | |
| | | | | |
| | | | | |
| | | | | |



Global Economic Calendar

| Date | Curr. | Event | Actual | Forecast | Previous |
|----------|-------|-------------------------------------|--------|----------|----------|
| 2-Jan-17 | CNY | Manufacturing PMI (Dec) | | 51.5 | 51.7 |
| 2-Jan-17 | EUR | Manufacturing PMI (Dec) | | 54.9 | 54.9 |
| 3-Jan-17 | GBP | Manufacturing PMI (Dec) | | 53.3 | 53.4 |
| 3-Jan-17 | USD | Manufacturing PMI (Dec) | | | 54.2 |
| 3-Jan-17 | USD | Construction Spending (MoM) (Nov) | | 0.50% | 0.50% |
| 3-Jan-17 | USD | ISM Manufacturing PMI (Dec) | | 53.5 | 53.2 |
| 4-Jan-17 | JPY | Manufacturing PMI (Dec) | | | 51.9 |
| 4-Jan-17 | EUR | Markit Composite PMI (Dec) | | 53.9 | 53.9 |
| 4-Jan-17 | EUR | Services PMI (Dec) | | 53.1 | 53.1 |
| 4-Jan-17 | GBP | BoE Consumer Credit (Nov) | | | 1.618B |
| 4-Jan-17 | GBP | Construction PMI (Dec) | | 53 | 52.8 |
| 4-Jan-17 | GBP | Mortgage Approvals (Nov) | | | 67.52K |
| 4-Jan-17 | EUR | CPI (YoY) (Dec) | | 1.00% | 0.60% |
| 4-Jan-17 | USD | MBA 30-Year Mortgage Rate | | | 4.41% |
| 4-Jan-17 | USD | ADP Nonfarm Employment Change (Dec) | | 170K | 216K |
| 5-Jan-17 | USD | Domestic Truck Sales (Dec) | | 8.72M | 8.92M |
| 5-Jan-17 | EUR | PPI (YoY) (Nov) | | 0.10% | -0.40% |
| 5-Jan-17 | USD | Initial Jobless Claims | | | 265K |
| 5-Jan-17 | USD | Markit Composite PMI (Dec) | | | 53.7 |
| 5-Jan-17 | USD | Services PMI (Dec) | | | 53.4 |
| 5-Jan-17 | USD | ISM Non-Manufacturing PMI (Dec) | | 56.8 | 57.2 |
| 6-Jan-17 | EUR | Business and Consumer Survey (Dec) | | 107 | 106.5 |
| 6-Jan-17 | EUR | Consumer Confidence (Dec) | | -5 | -5.1 |
| 6-Jan-17 | EUR | Industrial Sentiment (Dec) | | -1 | -1.1 |
| 6-Jan-17 | EUR | Retail Sales (MoM) (Nov) | | -0.40% | 1.10% |
| 6-Jan-17 | USD | Nonfarm Payrolls (Dec) | | 175K | 178K |
| 6-Jan-17 | USD | Private Nonfarm Payrolls (Dec) | | 170K | 156K |
| 6-Jan-17 | USD | Trade Balance (Nov) | | -42.00B | -42.60B |
| 6-Jan-17 | USD | Unemployment Rate (Dec) | | 4.70% | 4.60% |
| 6-Jan-17 | USD | Factory Orders (MoM) (Nov) | | -2.20% | 2.70% |

Indian Economic Calendar

| Date | Curr. | Event | Actual | Forecast | Previous |
|----------|-------|---------------------------------------|--------|----------|----------|
| 2-Jan-17 | INR | Nikkei Markit Manufacturing PMI (Dec) | | | 52.3 |
| 4-Jan-17 | INR | Nikkei Services PMI (Dec) | | | 46.7 |
| 6-Jan-17 | INR | Bank Loan Growth | | | 5.80% |
| 6-Jan-17 | INR | Deposit Growth | | | 15.90% |
| | | | | | |



Research Team

| Name | Designation | Email ID | Contact No. |
|-----------------------|--------------------------------|------------------------------|------------------|
| Paras Bothra | President Equity Research | paras@ashikagroup.com | +91 22 6611 1704 |
| Krishna Kumar Agarwal | Equity Research Analyst | krishna.a@ashikagroup.com | +91 33 4036 0646 |
| Partha Mazumder | Equity Research Analyst | partha.m@ashikagroup.com | +91 33 4036 0647 |
| Arijit Malakar | Equity Research Analyst | amalakar@ashikagroup.com | +91 33 4036 0644 |
| Kapil Jagasia, CFA | Equity Research Analyst | kapil.j@ashikagroup.com | +91 22 6611 1715 |
| Tirthankar Das | Technical & Derivative Analyst | tirthankar.d@ashikagroup.com | +91 33 4036 0645 |

SEBI Registration No. INH00000206

Disclosure

The Research Analysts and /or Ashika Stock Broking Limited do hereby certify that all the views expressed in this research report accurately reflect their views about the subject issuer(s) or securities. Moreover, they also certify the followings:-

- > The Research Analyst or Ashika Stock Broking Limited or his/its Associates or his/its relative, has any financial interest in the subject company (ies) covered in this report. Yes
- The Research Analyst or Ashika Stock Broking Limited or his/its Associates or his/its relative, have actual/beneficial ownership of 1% or more in the subject company, at the end of the month immediately preceding the date of the publication of the research report. No
- The Research Analyst or Ashika Stock Broking Limited or his/its Associates or his/its relatives has any material conflict of interest at the time of publication of the research report. No
- The Research Analyst or Ashika Stock Broking Limited or his/its Associates have received compensation for investment banking or merchant banking or brokerage services or for product other than for investment banking or merchant banking or brokerage services from the companies covered in this report in the past 12 months. No
- The Research Analyst or Ashika Stock Broking Limited or his/its Associates have managed or co managed in the previous 12 months any private or public offering of securities for the company (ies) covered in this report. No
- The Research Analyst or Ashika Stock Broking Limited or his/its Associates have received any compensation or other benefits from the company (ies) covered in this report or any third party in connection with the Research Report. No
- > The Research Analyst has served as an officer, director or employee of the company (ies) covered in the research report. No
- The Research Analyst or Ashika Stock Broking Limited has been engaged in Market making activity of the company (ies) covered in the research report. No

Disclaimer

This report is for the personal information of the authorized recipient and does not construe to be any investment, legal or taxation advice to you. Ashika Stock Broking Ltd. is not soliciting any action based upon it. This report is not for public distribution and has been furnished to you solely for your information and should not be reproduced or redistributed to any other person in any form. The report is based upon information that we consider reliable, but we do not represent that it is accurate or complete, and it should not be relied upon such. Ashika Stock Broking Ltd. or any of its affiliates or employees shall not be in anyway responsible for any loss or damage that may arise to any person from any inadvertent error in the information contained in this report. Ashika Stock Broking Ltd., or any of its affiliates or employees do not provide, at any time, any express or implied warranty of any kind, regarding any matter pertaining to this report, including without limitation the implied warranties of merchantability, fitness for a particular purpose, and non-infringement. The recipients of this report should rely on their own investigations.