

% Chg

(0.85)

(0.46)

(0.24)

0.03

(0.76)

(0.60)

(0.16)

1.25

832

840

74

1746

NSE

Morning Report

NSE Sect. Indices Latest Latest % Chg Equity NIFTY IT Nifty 9578 -0.42 10278.00 -0.26 NIFTY BANK Sensex 31076 23391.75 **DowJones** 21360 -0.07 NIFTY 500 8400.20 NIFTY FMCG 25753.35 6166 -0.47 Nasdaq NIFTY INFRA 3209.40 25665 0.39 Hangseng NIFTY AUTO Shanghai 3125 -0.25 10839.40 NIFTY ENERGY 11779.00 Nikkei 6821 0.85 NIFTY PHARMA 9695.85 Strait Times 3241 0.29 Advances / Declines BSE Kospi 2360 -0.07 Taiwan 10116 0.27 Advances 1369 Declines FTSE 7419 -0.74 1291 CAC 5217 -0.50 Unchanged 159 DAX -0.89 Total 2819 12692

Market Sensor

US market closed lower on Thursday as large-cap technology stocks faced renewed pressure. Dow Jones Industrial Average was down 0.07% or 14.66 points at 21359.90 Nasdaq Composite was down 0.47% or 29.39 points at 6165.50 Standard & Poor's 500 was down 0.22% or 5.46 points at 2432.46

Indian Equity market traded under pressure and lost nearly half a percent, mainly pressurized by weak global cues after the US Federal Reserve hiked interest rates for the third time in six months. Advance decline ratio was almost 1:1 despite a market fall. Oil & Gas, select NBFC, Auto and Tech stocks declined while Pharma and Realty stocks surged. Nifty ended the previous day with a decline of 0.42% or 40.10 points at 9578.05. On Thursday's trading session, FIIs sold net Rs.645.35 Cr in cash market and sold Rs.682.91 Cr in derivative segment. Whereas, DII bought net Rs.854.85 Cr in cash segment.

Global News

Euro zone governments threw Greece another 11th-hour credit lifeline on Thursday worth \$9.5 billion and sketched new detail on possible debt relief as the IMF finally offered to help out after two years of hesitation. (Reuters)

♦Years of tepid economic recovery have Fed Chair Janet Yellen and other central bankers considering what was once unthinkable: abandoning decades-long efforts to hold inflation down and allowing price expectations to creep up. (Reuters)

♦South Korea's new finance chief said rock-bottom interest rates aren't the sole factor behind record household debt, indicating his support for the nation's current easy money policy even as Asia's fourth-largest economy shows signs of strengthening, propelled by robust exports. (Reuters)

The European Union is ready to propose immediately scrapping import tariffs on most Japanese car parts in trade negotiations now under way, the Nikkei daily said on Friday. (Reuters)

China's central bank left interest rates for open market operations unchanged on Thursday, shrugging off an overnight increase in the U.S. Federal Reserve's key policy rate. (Reuters) 16 June 2017

| Nifty Gainers | | | | | | | |
|---------------|--------------|--------|--|--|--|--|--|
| Company | Price(Rs) | Chg(%) | | | | | |
| AUROPHARMA | 644.05 | 6.97 | | | | | |
| WIPRO | 260.10 | 1.56 | | | | | |
| CIPLA | 548.00 | 1.50 | | | | | |
| RELIANCE | 1377.35 | 1.46 | | | | | |
| DRREDDY | 2699.00 | 1.11 | | | | | |
| Nif | Nifty Losers | | | | | | |
| Company | Price(Rs) | Chg(%) | | | | | |
| IOC | 406.60 | (3.35) | | | | | |
| BPCL | 670.55 | (3.10) | | | | | |
| TCS | 2410.00 | (2.44) | | | | | |
| INFRATEL | 378.25 | (2.03) | | | | | |
| HINDALCO | 196.35 | (1.90) | | | | | |

| Vol. Shockers | Last Day (Lakh) 2 Wk Avg. (Lakh) | | Vol. Ch. (Times) | |
|---------------|---|-----|---------------------|--|
| AKCAPIT | 1.13 | 0.2 | 7 | |
| AARTIIND | 0.83 | 0.1 | 7 | |
| GINNIFILA | 18.73 | 2.9 | 6 | |
| SCI | 31.59 | 5.3 | 6 | |
| DREDGECORP | 3.40 | 0.6 | 5 | |

| Indian Forex | Clos | ing | Ch | ~ | % Chg | |
|------------------|--------------|------|--------|-----|----------|--|
| mulantorex | Clus | sing | Cit | 5 | 70 Clig | |
| USD/INR | 64. | 280 | (0.03 | 54) | (0.05) | |
| GBP/INR | 81.9 | 912 | (0.19 | 98) | (0.24) | |
| EUR/INR | 72. | 109 | (0.01 | .9) | (0.03) | |
| JPY/INR | 58. | 620 | 0.1 | 70 | 0.29 | |
| Precious Me | tal | Cl | osing | Cł | ng (Rs.) | |
| Gold (Rs/10 | gm) | 2 | 8604 | | (223) | |
| Silver (Rs/1 | (g) | 3 | 8900 | | (100) | |
| Commoditie | Commodities | | Price | C | % Chg. | |
| Crude (US\$/BBL) | | | 44.4 | | (0.58) | |
| Brent (US\$/BBL) | | | 46.9 | | (0.23) | |
| Gold (US/oz | Gold (US/oz) | | 1253.7 | | (1.00) | |
| Silver (US\$/ | oz) | | 16.7 | | (1.53) | |
| Copper (US\$ | /MT) | | 5637.0 | | (0.84) | |
| Alum (US\$/N | 4T) | | 1864.0 | | (1.19) | |
| Zinc(US\$/M | Г) | | 2495.0 | | 0.93 | |
| ADR | | Cl. | Values | 9 | % Chg. | |
| ICICI Bank | | | 11.55 | | 3.24 | |
| HDFC Bank | | | 50.75 | | (20.97) | |
| Infosys | | | 31.46 | | 16.18 | |
| Tata Steel Ltd | | | 14.42 | | [0] | |
| Dr. Deddy's Labs | | | 50.45 | | 7.73 | |
| Wipro | | | 11.32 | | 1.43 | |
| Tata Motors | | | 42.28 | | 7.64 | |



Economic News

- It is turning out to be bonanza time for consumers as companies, ranging from apparels to car manufacturers, woo them with attractive discounts ahead of the implementation of the goods and services tax (GST) next month.
- Bihar is eyeing an investment of Rs 20,000 crore in the renewable energy sector in the next five years to generate over 3,000 megawatts (Mw) of clean energy, officials on Thursday said in Patna.
- Union Law Minister Ravi Shankar Prasad on Thursday said that in the three years tenure of Prime Minister Narendra Modi-led government, 17 judges in the Supreme Court and 232 judges in the High Court have been appointed.
- The Congress on Thursday said during his visit to the US, Prime Minister Narendra Modi should "demand and obtain credible and firm assurances from President Donald Trump that he will reverse his decision on granting H-1B visa to Indian professionals".
- The country's first smart industrial port city (SIPC), coming up near Gandhidham, Kandla, is expected to attract private investments in excess of Rs 10,000 crore.
- The current account deficit soared to \$3.4 billion, or 0.6 per cent of gross domestic product (GDP), in the fourth quarter of financial year 2017, from \$0.3 billion a year ago, the Reserve Bank said on Thursday.
- The Centre will reduce it's stake in MSTC Limited to 64 per cent from 89.85 per cent in the current round of divestment plan.
- Country's trade deficit further widened to \$13.84 billion in May, its highest in two-and-a-half years, on higher gold imports, government data showed on Thursday.
- India's oil imports from Iran have fallen to their lowest since June 2016, shipping data shows, in possible retaliation for Tehran not awarding a gas field development to Indian companies.
- The Goods and Services Tax Council will hold its next meeting, chaired by Finance Minister Arun Jaitley, here on June 18 to discuss revision of GST rates on some more items and approval of draft rules.

Domestic News

✤ Petrol price was cut by Rs 1.12 per litre and diesel by Rs 1.24 per litre, the last of the fortnightly revisions after which daily correction in rates in step with cost will be implemented.

✤ Deepak Fertilizers has received an intimation that Department of Fertilisers (DOF), Ministry of Chemicals and Fertilisers, Government of India would release the balance withheld amount of Rs 310.52 crores on providing a Bank Guarantee of equivalent amount.

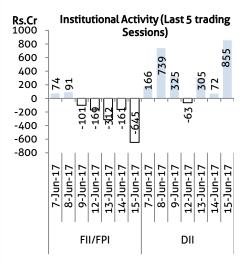
Pennar Industries intends to set up a 50:50 joint venture with Pennar Engineered Building System in the U.S. to supply their goods and services.

✤ Reliance Industries, BP agree to invest up to Rs 40,000 crore in the KG-D6 basin over the next 3-5 years. Development of 3 trillion cubic feet of resources will result in production of an additional 30-35 million cubic meters per day of gas between 2020-2022.

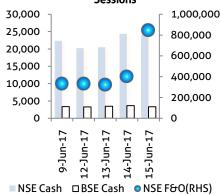
Nucleus Software Exports shareholder approve for buyback of shares.

AstraZeneca Pharma receives import and market permission in Form 45 from Drug Controller General of India for FD of inhalation powder.

| Global Forex | Clo | osing | Ch | 5 | % Chg |
|----------------|--------|-------|--------|---|-----------|
| EUR-USD | 1.1256 | | 0.0002 | | 0.02 |
| GBP-USD | 1.2776 | | 0.0018 | | 0.14 |
| USD-JPY | 111.23 | | 0.2900 | | 0.26 |
| | | | | | |
| Bond Markets | | Clo | sing | | Chg |
| 10-yr bond | | | 6.73 | | -2.40 bps |
| Interbank call | | | | | |
| Interbank cal | l | | 6.06 | | -6.08 bps |



Rs.Cr Market Turnover - last 5 Trading Rs.Cr Sessions





Domestic News (Cont...)

Almost all drugs manufactured by Ipca Laboratories at its facilities at Pithampur, Silvassa and Ratlam have been banned from the US market by the country's health regulator.

Century Plyboards Singapore-based subsidiary of the company acquires 49 percent stake in Huesoulin Wood Processing Factory.

✤ DB Corp terminates license agreement with DMCL, which will stop DNA newspaper publication in Rajasthan and Gujarat.

NMDC monthly production of iron ore up 89 percent in May at 5.63 million tonne from 2.98 million tonne in April, monthly sales of iron ore up 85 percent in May at 6.59 million tonne from 3.56 million tonne in April.

Engineers India shareholders approve buyback of equity shares.

Infosys will set revised growth targets in place of the muchtouted goal of \$20 billion by 2020 as it aims to forge a consensus with its iconic promoters on the strategy for future growth in a turbulent market for global outsourcing.

Great Eastern Shipping Company takes delivery of secondhand medium range product tanker. The current fleet of the company stands at 46 vessels.

Edelweiss Group set to take over Adhunik Power and Natural Resources after a consortium of 24 lenders led by SBI sold their majority stake to the company.

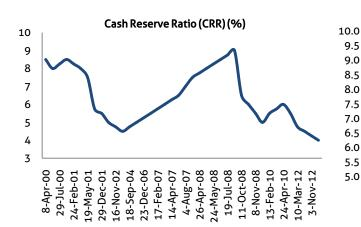
JSPL may wade into ammonia and urea production as it is keen to use the spare gas from its coal gasification plant

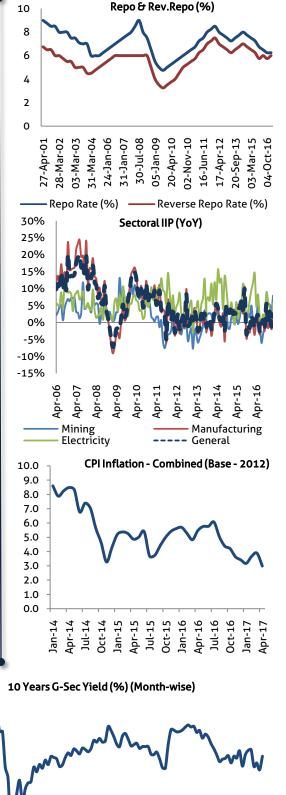
Apollo Hospitals Enterprise Ltd plans to ramp up occupancies and work towards improving operational efficiency over the next three years, a strategy that is likely to help the company tide over its persisting problem of constrained operating margins.

HPCL-Mittal Energy Ltd has delayed the start-up of its Bathinda refinery in Punjab state by a fortnight to the end of this month.

TCS has launched ignio for SAP ERP to help customers run their operations in SAP more effectively. ignio is a cognitive automation solution for enterprise IT. ignio has also achieved certified integration with SAP ERP.

Canara Bank will raise Rs 6,300 crore through various routes, including QIP, rights issue or follow on public offer.





Institutional Research





Bulk Deal - NSE

| Date | Security Name | Client Name | Buy/Sell | Traded Qty. | Price |
|-----------|---------------------------|---------------------------------------|----------|-------------|-------|
| 15-Jun-17 | laiprakash Associates Lim | ADROIT SHARE & STOCK BROKER PVT. LTD. | BUY | 16633320 | 14.1 |
| 15-Jun-17 | Lovable Lingerie Ltd | N.K. SECURITIES | SELL | 95849 | 272.1 |
| 15-Jun-17 | Ginni Filaments Ltd | VAIBHAV DOSHI | SELL | 392568 | 58.7 |
| 15-Jun-17 | Man Industries (I) Ltd | KARTHIKEYAN R | BUY | 302000 | 75.7 |
| 15-Jun-17 | Global Vectra Helicorp Li | N.K. SECURITIES | SELL | 80471 | 171.7 |

Bulk Deal - BSE

| Date | Security Name | Client Name | Buy/Sell | Traded Qty. | Price |
|-----------|---------------|--------------------------------------|----------|-------------|-------|
| 15-Jun-17 | AKCAPIT | J S L ENTERPRISES | В | 40,000 | 557.9 |
| 15-Jun-17 | SEIL | MANUJ ASHOKKUMAR CHIRIPAL | В | 116,000 | 109.0 |
| 15-Jun-17 | LACTOSE | ALAUKIK MINES AND POWER P LTD | В | 55,300 | 155.0 |
| 15-Jun-17 | TANAA | ORANGE MAURITIUS INVESTMENTS LIMITED | S | 138,260 | 56.2 |
| 15-Jun-17 | JDML | SHERWOOD SECURITIES PVT LTD | S | 99,000 | 42.0 |

Corporate Actions

| Scrip Code | Scrip Name | Ex-Date | Purpose | Record Date |
|------------|------------|-----------|------------------------------------|-------------|
| 532504 | NAVINFLUOR | 16-Jun-17 | Final Dividend - Rs 13.0000 | - |
| 500483 | ТАТАСОММ | 16-Jun-17 | Dividend - Rs 4.5000 | - |
| 500483 | ТАТАСОММ | 16-Jun-17 | Special Dividend - Rs 1.5000 | - |
| 509945 | THACKER | 16-Jun-17 | Bonus issue 32:21 | 19-Jun-17 |
| 521220 | DAMOTH | 19-Jun-17 | Dividend - Rs 2.8000 | - |
| 500420 | TORNTPHARM | 19-Jun-17 | Final Dividend - Rs 4.0000 | - |
| 532174 | ICICIBANK | 20-Jun-17 | Bonus issue 1:10 | - |
| 532174 | ICICIBANK | 20-Jun-17 | Dividend - Rs 2.5000 | - |
| 500171 | GHCL* | 21-Jun-17 | Final Dividend - Rs 3.5000 | - |
| 517354 | HAVELLS | 21-Jun-17 | Final Dividend - Rs 3.5000 | - |
| 534809 | PCJEWELLER | 21-Jun-17 | Dividend - Rs 1.0000 | - |
| 511218 | SRTRANSFIN | 21-Jun-17 | Final Dividend - Rs 6.0000 | - |
| 509930 | SUPREMEIND | 21-Jun-17 | Final Dividend - Rs 7.0000 | - |
| 509930 | SUPREMEIND | 21-Jun-17 | Special Dividend - Rs 5.0000 | - |
| 530521 | VIRAT | 21-Jun-17 | Final Dividend - Rs 2.5000 | - |
| 532914 | ARCOTECH | 22-Jun-17 | Stock Split From Rs.10/- to Rs.2/- | 23-Jun-17 |
| 532134 | BANKBARODA | 22-Jun-17 | Dividend - Rs 1.2000 | - |
| 509567 | GOACARBON | 22-Jun-17 | Final Dividend - Rs 3.0000 | - |
| 532424 | GODREJCP | 22-Jun-17 | Bonus issue 1:1 | 24-Jun-17 |
| 500696 | HINDUNILVR | 22-Jun-17 | Final Dividend - Rs 10.0000 | - |
| 521248 | KITEX | 22-Jun-17 | Bonus issue 2:5 | 23-Jun-17 |
| 520059 | MUNJALAU | 22-Jun-17 | Final Dividend - Rs 2.0000 | - |



Global Economic Calendar

| Date | Curr. | Event | Actual | Forecast | Previous |
|-----------|-------|--|--------|----------|----------|
| 12-Jun-17 | JPY | Core Machinery Orders (YoY) (Apr) | | 6.30% | -0.70% |
| 12-Jun-17 | JPY | PPI (YoY) (May) | | 2.20% | 2.10% |
| 12-Jun-17 | JPY | Machine Tool Orders (YoY) | | | 34.70% |
| 13-Jun-17 | GBP | CPI (YoY) (May) | | 2.70% | 2.70% |
| 13-Jun-17 | GBP | PPI Input (YoY) (May) | | | 16.60% |
| 13-Jun-17 | GBP | RPI (YoY) (May) | | 3.60% | 3.50% |
| 13-Jun-17 | USD | PPI (MoM) (May) | | 0.10% | 0.50% |
| 14-Jun-17 | CNY | Industrial Production (YoY) (May) | | 6.30% | 6.50% |
| 14-Jun-17 | JPY | Industrial Production (MoM) (Apr) | | | 4.00% |
| 14-Jun-17 | GBP | Unemployment Rate (Apr) | | 4.60% | 4.60% |
| 14-Jun-17 | EUR | Employment Change (YoY) (Q1) | | | 1.10% |
| 14-Jun-17 | EUR | Industrial Production (YoY) (Apr) | | 1.30% | 1.90% |
| 14-Jun-17 | USD | MBA 30-Year Mortgage Rate | | | 4.14% |
| 14-Jun-17 | USD | CPI (MoM) (May) | | 0.10% | 0.20% |
| 14-Jun-17 | USD | Retail Sales (MoM) (May) | | 0.20% | 0.40% |
| 14-Jun-17 | USD | Business Inventories (MoM) (Apr) | | 0.20% | 0.20% |
| 14-Jun-17 | USD | Fed Interest Rate Decision | | 1.25% | 1.00% |
| 15-Jun-17 | GBP | Retail Sales (YoY) (May) | | 1.60% | 4.00% |
| 15-Jun-17 | EUR | Trade Balance (Apr) | | | 30.9B |
| 15-Jun-17 | GBP | BoE QE Total (Jun) | | 435B | 435B |
| 15-Jun-17 | GBP | BoE Interest Rate Decision (Jun) | | 0.25% | 0.25% |
| 15-Jun-17 | USD | Import Price Index (MoM) (May) | | 0.10% | 0.50% |
| 15-Jun-17 | USD | NY Empire State Manufacturing Index (Jun) | | 1 | -1 |
| 15-Jun-17 | USD | Philadelphia Fed Manufacturing Index (Jun) | | 29.5 | 38.8 |
| 15-Jun-17 | USD | Industrial Production (MoM) (May) | | 0.20% | 1.00% |
| 16-Jun-17 | USD | TIC Net Long-Term Transactions (Apr) | | | 59.8B |
| 16-Jun-17 | JPY | BoJ Interest Rate Decision | | -0.10% | -0.10% |
| 16-Jun-17 | EUR | CPI (YoY) (May) | | 1.40% | 1.40% |
| 16-Jun-17 | USD | Building Permits (May) | | 1.248M | 1.228M |
| 16-Jun-17 | USD | Housing Starts (May) | | 1.215M | 1.172M |
| 16-Jun-17 | USD | Michigan Consumer Sentiment (Jun) | | 97.1 | 97.1 |

Indian Economic Calendar

| Date | Curr. | Event | Actual | Forecast | Previous |
|-----------|-------|-----------------------------------|--------|----------|----------|
| 12-Jun-17 | INR | Industrial Production (YoY) (Apr) | | 3.00% | 2.70% |
| 12-Jun-17 | INR | CPI (YoY) (May) | | 2.60% | 2.99% |
| 14-Jun-17 | INR | WPI Inflation (YoY) (May) | | 3.11% | 3.85% |
| | | | | | |
| | | | | | |
| | | | | | |



Research Team

| Name | Designation | Email ID | Contact No. |
|-----------------------|--------------------------------|------------------------------|------------------|
| Paras Bothra | President Equity Research | paras@ashikagroup.com | +91 22 6611 1704 |
| Krishna Kumar Agarwal | Equity Research Analyst | krishna.a@ashikagroup.com | +91 33 4036 0646 |
| Partha Mazumder | Equity Research Analyst | partha.m@ashikagroup.com | +91 33 4036 0647 |
| Arijit Malakar | Equity Research Analyst | amalakar@ashikagroup.com | +91 33 4036 0644 |
| Kapil Jagasia, CFA | Equity Research Analyst | kapil.j@ashikagroup.com | +91 22 6611 1715 |
| Tirthankar Das | Technical & Derivative Analyst | tirthankar.d@ashikagroup.com | +91 33 4036 0645 |

Ashika Stock Broking Limited ("ASBL") or Research Entity has started its journey in the year 1994 and is engaged in the business of broking services, depository services, distributor of financial products (Mutual fund, IPO & Bonds). This research report has been prepared and distributed by ASBL in the sole capacity of a Research Analyst (Reg No. INH00000206) of SEBI (Research Analyst) Regulations 2014. ASBL is a wholly owned subsidiary of Ashika Global Securities (P) Ltd., a RBI registered non-deposit taking NBFC Company. Ashika group (details is enumerated on our website www.ashikagroup.com) is an integrated financial service provider inter alia engaged in the business of Investment Banking, Corporate Lending, Commodity Broking, Debt Syndication & Other Advisory Services.

There were no significant and material disciplinary actions against ASBL taken by any regulatory authority during last three years.

Disclosure

ASBL or its associates, its Research Analysts (including their relatives) may have financial interest in the subject company(ies). However, the said financial interest is not limited to having an open stock market position in /acting as advisor to /having a loan transaction with the subject company(ies) apart from registration as clients.

- ASBL or its Research Analysts (including their relatives) do not have any actual / beneficial ownership of 1% or more of securities of the subject company(ies) at the end of the month immediately preceding the date of publication of this report or date of the public appearance. However ASBL's associates may have actual / beneficial ownership of 1% or more of securities of the subject company(ies).
- ASBL or their Research Analysts (including their relatives) do not have any other material conflict of interest at the time of publication of this research report or date of the public appearance. However ASBL's associates might have an actual / potential conflict of interest (other than ownership).
- 3) ASBL or its associates may have received compensation for investment banking, merchant banking, and brokerage services and for other products and services from the subject companies during the preceding 12 months. However, ASBL or its associates or its Research analysts (forming part of Research Desk) have not received any compensation or other benefits from the subject companies or third parties in connection with the research report. Moreover, Research Analysts have not received any compensation from the companies mentioned herein in the past twelve months.
- 4) ASBL or their Research Analysts have not managed or co-managed public offering of securities for the subject company(ies) in the past twelve months. However ASBL's associates may have managed or co-managed public offering of securities for the subject company(ies) in the past twelve months.
- 5) Research Analysts have not served as an officer, director or employee of the companies mentioned in the report.
- 6) Neither ASBL nor its Research Analysts have been engaged in market making activity for the companies mentioned in the report.

Disclaimer

The research recommendation and information herein are solely for the personal information of the authorized recipient and does not construe to be an offer documents or any investment, legal or taxation advice or solicitation of any action based upon it. This report is not for public distribution or use by any person or entity, where such distribution, publication, availability or use would be contrary to law, regulation or subject to any registration or licensing requirement. We will not treat recipients as customer by virtue of their receiving this report. The report is based upon the information obtained from public sources that we consider reliable, but we do not guarantee its accuracy or completeness. ASBL shall not be in anyways responsible for any loss or damage that may arise to any such person from any inadvertent error in the information contained in this report. The recipients of this report should rely on their own investigations.