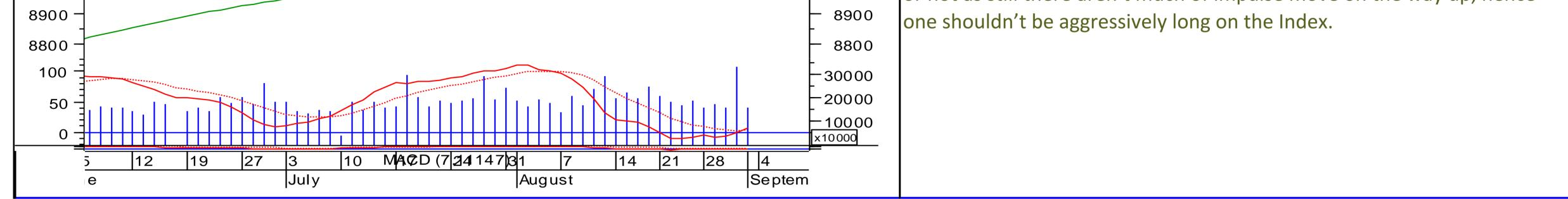
#### **FIRST MORNING TECHNICAL CALL** Monday, September 4, 2017 С E S NIFTY 50 COMMENTS \* NIFTY 50 (9,937.65, 9,983.45, 9,909.85, 9,974.40, +56.5000) 10200 -10200 10100 -10100 10000 -10000 9900 9900 9800 9800 9700 9700 **Nifty** has provided a breakout from a symmetrical triangular pattern with 9600 9600 a buy crossover in its momentum indicator MACD on the daily charts. The 9500 · 9500 volumes have been increasing with increase in price which is also a short 9400 9400 9300

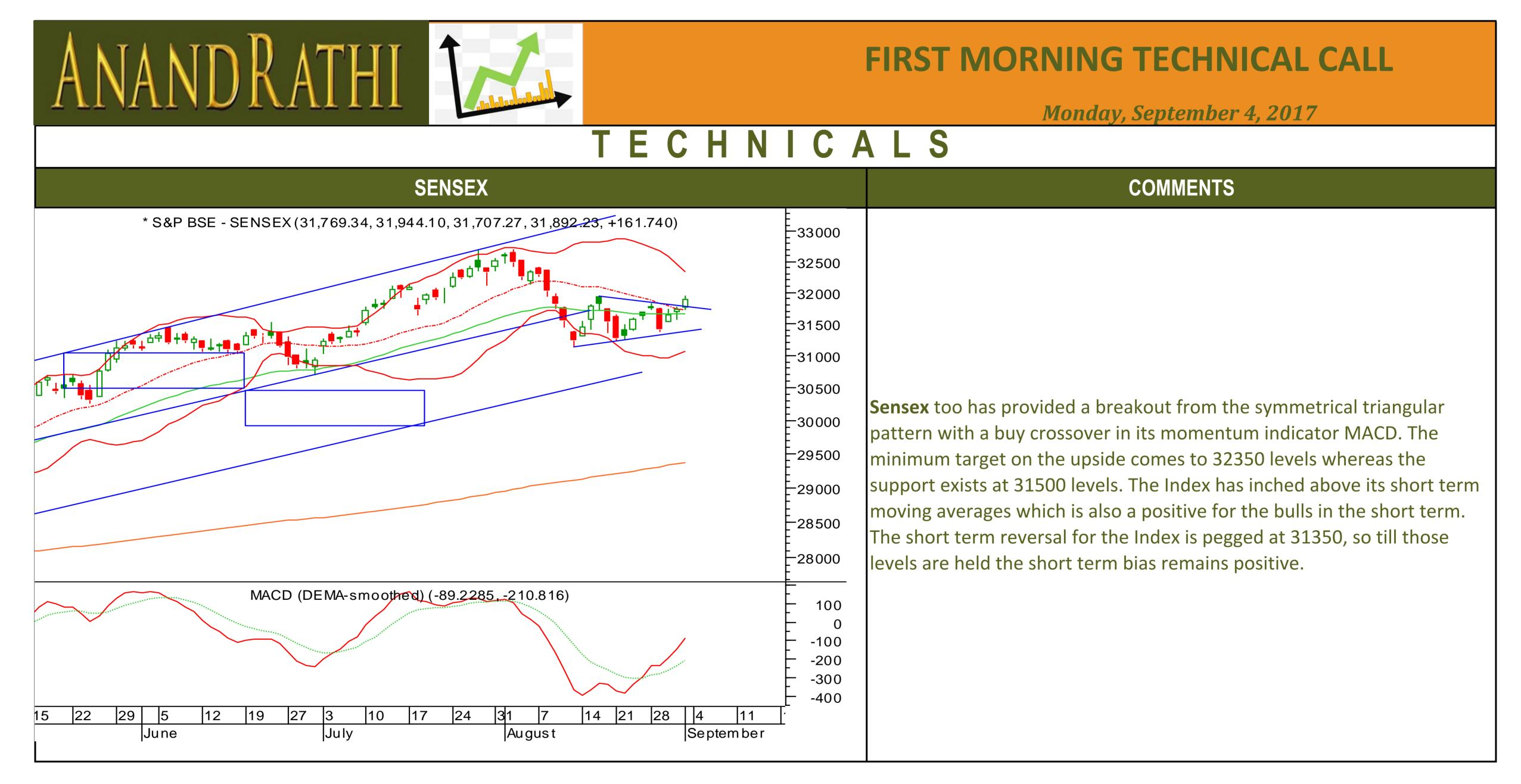
term positive for the bulls. Now, on the upside, the immediate resistance
is pegged at 10050 levels and thereafter 10137 levels whereas the
support on the lower side is pegged at 9940 levels and below those 9900
levels. There is not much of evidence whether the fresh leg up has started
or not as still there aren't much of impulse move on the way up, hence



9200

9100 ·

9000 -

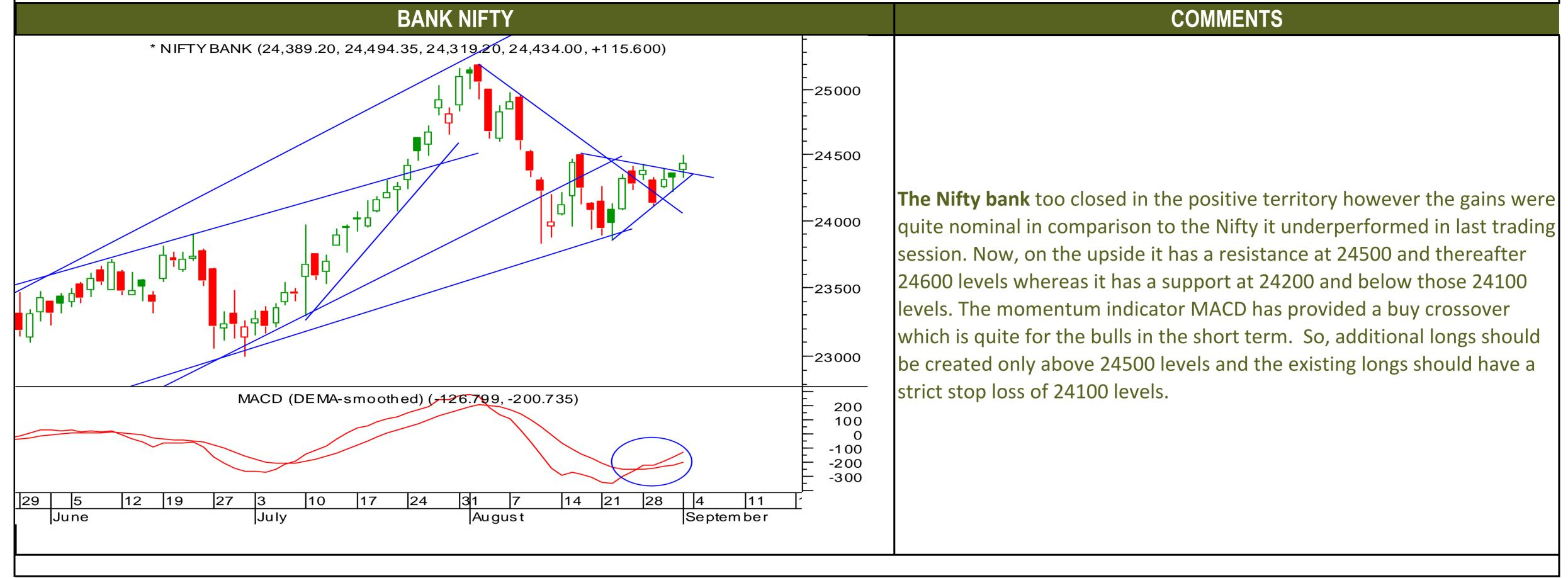




## FIRST MORNING TECHNICAL CALL

Monday, September 4, 2017

TECHNICALS
------------





FIRST	MORNING	<b>TECHNICAL</b>	CALL
-------	---------	------------------	------

	_IN	DIAN INDICES	
			0/ 0110
INDICES	CLOSE	CHANGE	% CHG
SENSEX	31892	161.74	0.51
NIFTY	9974	56.50	0.57
	TURNOV	ER & MARKE	ТСАР
Rs. (Cr.)	YEST'DAY	PREV.DAY	% CHG
BSE Cash	3695	2479	49.08
NSE Cash	27330	34429	-20.62
Derviatives(bn)	11708	7305	60.27
	INSTITU <sup>-</sup>	TIONAL ACTI	VITIES
DII Equity	291	1391	-79.10
FII Equity	-12	-1460	-99.15
FII F&O	2386	1120	113.09
	ADVAN	ICES & DECL	INES

#### Monday, September 4, 2017

	TC	<b>OP OUTPERF</b>	ORMERS			
SENSEX			NIFTY			
SYMBOL	CLOSE	%	SYMBOL	CLOSE		
Jindal Steel	142.6	3.94	DR REDDYS	2217.6		
Bajaj Auto	2918.7	3.92	IDFC	57.9		
DLF	192.0	3.76	AUROBINDO PHARMA	758.6		
Tata Motors	390.7	3.76	ASIAN PAINT	1215.9		
JP Asso.	24.6	2.93	TATA MOTORS	390.9		
	TOF	UNDERPER	FORMERS			
SENSE			NIFTY			
SYMBOL	CLOSE	%	SYMBOL	CLOSE		
TCS	2463.2	-1.34	IDEA	88.7		
Bharti Airtel	422.5	-1.26	POWERGRID	216.5		
HDFC	1759.2	-0.92	BHARTI	422.6		
Wipro	296.8	-0.75	TECH MAHINDRA	423.4		
Cipla/India	568.6	-0.54	HDFC	1759.6		
		BSE 50				
TOP OUTPERI	-ORMERS		TOP UNDERPERFORMERS			
SYMBOL	CLOSE	%	SYMBOL	CLOSE		
Himachal Futuristic Communication	20.3	13.41	Religare Enterprises Ltd	44.9		
Dynamatic Technologies Ltd	2657.1	11.46	Kansai Nerolac Paints Ltd	489.2		
Sun TV Network Ltd	768.0	10.15	Kwality Ltd	142.8		
NIIT Ltd	103.5	9.07	Shipping Corp of India Ltd	97.1		
Central Bank of India	95.4	8.04	SML ISUZU Ltd	943.6		
Bombay Dyeing & Manufacturing C	122.5	6.66	Srei Infrastructure Finance Ltd	124.8		
Reliance Capital Ltd	857.6	6.66	Trident Ltd/India	96.7		
Hindustan Construction Co Ltd	37.0	6.47		50.7		
			IDilin Buildeon I ta	501 0		
HT Media I td			Dilip Buildcon Ltd	591.0 88.9		
HT Media Ltd	99.5	6.42	Idea Cellular Ltd	88.9		
IDFC Ltd	99.5 58.0	6.42 6.33	Idea Cellular Ltd Omaxe Ltd	88.9 198.7		
IDFC Ltd JM Financial Ltd	99.5 58.0 142.3	6.42 6.33 6.08	Idea Cellular Ltd Omaxe Ltd Gujarat State Petronet Ltd	88.9 198.7 187.1		
IDFC Ltd JM Financial Ltd SH Kelkar & Co Ltd	99.5 58.0 142.3 251.4	6.42 6.33 6.08 5.74	Idea Cellular Ltd Omaxe Ltd Gujarat State Petronet Ltd Essel Propack Ltd	88.9 198.7 187.1 265.7		
IDFC Ltd JM Financial Ltd SH Kelkar & Co Ltd Advanced Enzyme Technologies Lt	99.5 58.0 142.3 251.4 303.8	6.42 6.33 6.08 5.74 5.69	Idea Cellular Ltd Omaxe Ltd Gujarat State Petronet Ltd Essel Propack Ltd Entertainment Network India Ltd	88.9 198.7 187.1 265.7 821.2		
IDFC Ltd JM Financial Ltd SH Kelkar & Co Ltd Advanced Enzyme Technologies Lt Indiabulls Real Estate Ltd	99.558.0142.3251.4303.8246.6	6.42 6.33 6.08 5.74 5.69 5.54	Idea Cellular Ltd Omaxe Ltd Gujarat State Petronet Ltd Essel Propack Ltd Entertainment Network India Ltd Adani Power Ltd	88.9 198.7 187.1 265.7 821.2 32.6		
IDFC Ltd JM Financial Ltd SH Kelkar & Co Ltd Advanced Enzyme Technologies Lt Indiabulls Real Estate Ltd Ashok Leyland Ltd	99.558.0142.3251.4303.8246.6112.9	6.42 6.33 6.08 5.74 5.69 5.54 5.42	Idea Cellular Ltd Omaxe Ltd Gujarat State Petronet Ltd Essel Propack Ltd Entertainment Network India Ltd Adani Power Ltd Grasim Industries Ltd	88.9     198.7     187.1     265.7     821.2     32.6     1169.6		
IDFC Ltd JM Financial Ltd SH Kelkar & Co Ltd Advanced Enzyme Technologies Lt Indiabulls Real Estate Ltd Ashok Leyland Ltd Balkrishna Industries Ltd	99.558.0142.3251.4303.8246.6112.91652.2	6.42 6.33 6.08 5.74 5.69 5.54 5.42 5.31	Idea Cellular Ltd Omaxe Ltd Gujarat State Petronet Ltd Essel Propack Ltd Entertainment Network India Ltd Adani Power Ltd Grasim Industries Ltd Polaris Consulting & Services Ltd/India	88.9     198.7     187.1     265.7     821.2     32.6     1169.6     237.9		
IDFC Ltd JM Financial Ltd SH Kelkar & Co Ltd Advanced Enzyme Technologies Lt Indiabulls Real Estate Ltd Ashok Leyland Ltd Balkrishna Industries Ltd Sterlite Technologies Ltd	99.558.0142.3251.4303.8246.6112.91652.2231.9	6.42 6.33 6.08 5.74 5.69 5.54 5.42 5.31 5.27	Idea Cellular Ltd Omaxe Ltd Gujarat State Petronet Ltd Essel Propack Ltd Entertainment Network India Ltd Adani Power Ltd Grasim Industries Ltd Polaris Consulting & Services Ltd/India Welspun Corp Ltd	88.9     198.7     187.1     265.7     821.2     32.6     1169.6     237.9     137.6		
IDFC Ltd JM Financial Ltd SH Kelkar & Co Ltd Advanced Enzyme Technologies Lt Indiabulls Real Estate Ltd Ashok Leyland Ltd Balkrishna Industries Ltd Sterlite Technologies Ltd Intellect Design Arena Ltd	99.558.0142.3251.4303.8246.6112.91652.2231.9113.3	6.42 6.33 6.08 5.74 5.69 5.54 5.42 5.31 5.27 5.25	Idea Cellular Ltd Omaxe Ltd Gujarat State Petronet Ltd Essel Propack Ltd Entertainment Network India Ltd Adani Power Ltd Grasim Industries Ltd Polaris Consulting & Services Ltd/India Welspun Corp Ltd Bajaj Electricals Ltd	88.9     198.7     187.1     265.7     821.2     32.6     1169.6     237.9     137.6     342.5		
IDFC Ltd JM Financial Ltd SH Kelkar & Co Ltd Advanced Enzyme Technologies Lt Indiabulls Real Estate Ltd Ashok Leyland Ltd Balkrishna Industries Ltd Sterlite Technologies Ltd Intellect Design Arena Ltd BEML Ltd	99.558.0142.3251.4303.8246.6112.91652.2231.9113.31847.9	6.42     6.33     6.08     5.74     5.69     5.54     5.42     5.31     5.27     5.25     4.85	Idea Cellular Ltd Omaxe Ltd Gujarat State Petronet Ltd Essel Propack Ltd Entertainment Network India Ltd Adani Power Ltd Grasim Industries Ltd Polaris Consulting & Services Ltd/India Welspun Corp Ltd Bajaj Electricals Ltd Hatsun Agro Products Ltd	88.9     198.7     187.1     265.7     821.2     32.6     1169.6     237.9     137.6     342.5     628.0		
IDFC Ltd JM Financial Ltd SH Kelkar & Co Ltd Advanced Enzyme Technologies Lt Indiabulls Real Estate Ltd Ashok Leyland Ltd Balkrishna Industries Ltd Sterlite Technologies Ltd Intellect Design Arena Ltd BEML Ltd South Indian Bank Ltd/The	99.558.0142.3251.4303.8246.6112.91652.2231.9113.31847.929.2	6.42     6.33     6.08     5.74     5.69     5.54     5.42     5.31     5.27     5.25     4.85     4.66	Idea Cellular Ltd Omaxe Ltd Gujarat State Petronet Ltd Essel Propack Ltd Entertainment Network India Ltd Adani Power Ltd Grasim Industries Ltd Polaris Consulting & Services Ltd/India Welspun Corp Ltd Bajaj Electricals Ltd Hatsun Agro Products Ltd RBL Bank Ltd	88.9     198.7     187.1     265.7     821.2     32.6     1169.6     237.9     137.6     342.5     628.0     536.2		
IDFC Ltd JM Financial Ltd SH Kelkar & Co Ltd Advanced Enzyme Technologies Lt Indiabulls Real Estate Ltd Ashok Leyland Ltd Balkrishna Industries Ltd Sterlite Technologies Ltd Intellect Design Arena Ltd BEML Ltd South Indian Bank Ltd/The Elgi Equipments Ltd	99.558.0142.3251.4303.8246.6112.91652.2231.9113.31847.929.2236.4	6.42     6.33     6.08     5.74     5.69     5.54     5.42     5.31     5.27     5.25     4.85     4.66     4.63	Idea Cellular Ltd Omaxe Ltd Gujarat State Petronet Ltd Essel Propack Ltd Entertainment Network India Ltd Adani Power Ltd Grasim Industries Ltd Polaris Consulting & Services Ltd/India Welspun Corp Ltd Bajaj Electricals Ltd Hatsun Agro Products Ltd RBL Bank Ltd Prestige Estates Projects Ltd	88.9     198.7     187.1     265.7     821.2     32.6     1169.6     237.9     137.6     342.5     628.0     536.2     270.0		
IDFC Ltd JM Financial Ltd SH Kelkar & Co Ltd Advanced Enzyme Technologies Lt Indiabulls Real Estate Ltd Ashok Leyland Ltd Balkrishna Industries Ltd Sterlite Technologies Ltd Intellect Design Arena Ltd BEML Ltd South Indian Bank Ltd/The Elgi Equipments Ltd NMDC Ltd	99.558.0142.3251.4303.8246.6112.91652.2231.9113.31847.929.2	6.42     6.33     6.08     5.74     5.69     5.54     5.42     5.31     5.27     5.25     4.85     4.66	Idea Cellular Ltd Omaxe Ltd Gujarat State Petronet Ltd Essel Propack Ltd Entertainment Network India Ltd Adani Power Ltd Grasim Industries Ltd Polaris Consulting & Services Ltd/India Welspun Corp Ltd Bajaj Electricals Ltd Hatsun Agro Products Ltd RBL Bank Ltd	88.9     198.7     187.1     265.7     821.2     32.6     1169.6     237.9     137.6     342.5     628.0     536.2		
IDFC Ltd JM Financial Ltd SH Kelkar & Co Ltd Advanced Enzyme Technologies Lt Indiabulls Real Estate Ltd Ashok Leyland Ltd Balkrishna Industries Ltd Sterlite Technologies Ltd Intellect Design Arena Ltd BEML Ltd South Indian Bank Ltd/The Elgi Equipments Ltd	99.558.0142.3251.4303.8246.6112.91652.2231.9113.31847.929.2236.4	6.42     6.33     6.08     5.74     5.69     5.54     5.42     5.31     5.27     5.25     4.85     4.66     4.63	Idea Cellular Ltd Omaxe Ltd Gujarat State Petronet Ltd Essel Propack Ltd Entertainment Network India Ltd Adani Power Ltd Grasim Industries Ltd Polaris Consulting & Services Ltd/India Welspun Corp Ltd Bajaj Electricals Ltd Hatsun Agro Products Ltd RBL Bank Ltd Prestige Estates Projects Ltd	88.9     198.7     187.1     265.7     821.2     32.6     1169.6     237.9     137.6     342.5     628.0     536.2     270.0		
IDFC Ltd JM Financial Ltd SH Kelkar & Co Ltd Advanced Enzyme Technologies Lt Indiabulls Real Estate Ltd Ashok Leyland Ltd Balkrishna Industries Ltd Sterlite Technologies Ltd Intellect Design Arena Ltd BEML Ltd South Indian Bank Ltd/The Elgi Equipments Ltd NMDC Ltd	99.558.0142.3251.4303.8246.6112.91652.2231.9113.31847.929.2236.4132.4	6.42     6.33     6.08     5.74     5.69     5.54     5.42     5.31     5.27     5.25     4.85     4.66     4.63     4.62	Idea Cellular Ltd Omaxe Ltd Gujarat State Petronet Ltd Essel Propack Ltd Entertainment Network India Ltd Adani Power Ltd Grasim Industries Ltd Polaris Consulting & Services Ltd/India Welspun Corp Ltd Bajaj Electricals Ltd Hatsun Agro Products Ltd RBL Bank Ltd Prestige Estates Projects Ltd Carborundum Universal Ltd	88.9     198.7     187.1     265.7     821.2     32.6     1169.6     237.9     137.6     342.5     628.0     536.2     270.0     348.9		

EXCHANGE	ADV	DECLINES		TOTAL			
BSE	1617	912	2529				
NSE	1095	568	1663				
	IN	DIAN ADR's					
ADR	CLOSE	PREV.CLOSE		% CHG			
Infosys	15.05	15.00	-0.33				
HDFC Bank	96.16	97.43	1.32				
Wipro	5.94	5.94	0.00				
ICICI Bank	9.37	9.37	0.00				
Sterlite Inds.	22.25	22.45	0.90				
Dr. Reddy's Lab	31.54	32.19	2.06				
			S				
	BSE			NSE			
INDICES	CLOSE	%	INDICES	CLOSE	%		
CNX Bank	24434	0.48	BSE MIDcap	15687	0.95		
	10514	-0.42	BSE SmallCa		0.78		
CNX Reality	288	2.59	BSE 200	4364	0.68		
CNX FMCG	25907	0.28	OTHER IMP				
CNX Infra	3328	0.12	10 Yr Gsec yi	ield	6.48		
CNX Pharma	9072	2.39	RS/\$		64.04		
BSE Auto	24148	1.94	\$ Index		92.66 52.35		
BSE Metal	13531	1.86		1.1			
	13268	0.98		Gold (\$)			
BSE 500	13858	0.69	Silver (\$)		17.51		
			PE CURREI		IAVG		
Nifty Midcap BSE 100	4771	0.98	NIFTY	23.5			



### FIRST MORNING TECHNICAL CALL

Monday, September 4, 2017

# **TRENDER+ OF NIFTY 50 STOCKS**

SCRIP NAME	CLOSE	R 1	R 2	S 1	S 2	TRENDER+	PIVOT TABLE				
ACC Ltd	1818	1831	1845	1799	1781	UP					
Adani Ports & Special Econom	ni(395	397	399	392	390	UP					
Ambuja Cements Ltd	283	285	287	280	278	UP		NIFTY	SENSEX	BANK NIFTY	CNX IT
Asian Paints Ltd	1216	1235	1253	1182	1147	UP	HIGH	9983	31944	24494	10564
Aurobindo Pharma Ltd	759	773	786	734	710	UP	LOW	9910	31707	24319	10456
Axis Bank Ltd	508	512	517	501	494	UP	CLOSE	9974	31892	24434	10514
Bajaj Auto Ltd	2916	2958	3000	2851	2786	UP	PIVOT	9956	31848	24416	10511
Bank of Baroda	138	140	142	137	136	Down	R 1	10002	31988	24513	10567
Bharat Petroleum Corp Ltd	537	543	549	528	519	UP	R 2	10030	32085	24591	10619
Bharti Airtel Ltd	423	428	434	419	415	Down	S 1	9928	31752	24337	10459
Bharti Infratel Ltd	380	383	386	376	372	Down	S 2	9882	31611	24241	10403
Bosch Ltd	22168	22285	22403	22007	21846	Flat					
Cipla Ltd/India	568	575	583	563	558	Down					
Coal India Ltd	239	240	241	238	237	Down					
Dr Reddy's Laboratories Ltd	2218	2262	2307	2144	2071	UP					
Eicher Motors Ltd	31772	32062	32352	31391	31009	UP					
GAIL India Ltd	384	390	396	378	373	UP					

				• • •	• • •	
Grasim Industries Ltd	1171	1222	1273	1136	1102	UP
HCL Technologies Ltd	866	882	899	852	839	Flat
HDFC Bank Ltd	1768	1779	1790	1759	1750	UP
Hero MotoCorp Ltd	4049	4096	4142	3999	3948	UP
Hindalco Industries Ltd	244	246	249	240	235	UP
Hindustan Unilever Ltd	1216	1223	1230	1208	1200	UP
Housing Development Finance	1760	1773	1787	1749	1738	UP
CICI Bank Ltd	298	300	301	297	296	Down
ndiabulls Housing Finance Ltd	1222	1231	1240	1212	1201	UP
ndian Oil Corp Ltd	448	456	463	444	440	UP
ndusInd Bank Ltd	1692	1707	1722	1666	1639	UP
nfosys Ltd	920	927	935	911	903	Down
TC Ltd	284	285	287	281	279	UP
Kotak Mahindra Bank Ltd	993	1003	1013	977	962	UP
arsen & Toubro Ltd	1139	1145	1151	1132	1126	Flat
_upin Ltd	996	1009	1023	982	968	UP
Mahindra & Mahindra Ltd	1348	1354	1360	1339	1331	UP
Maruti Suzuki India Ltd	7812	7855	7897	7750	7688	UP
NTPC Ltd	168	169	170	167	166	Down
Dil & Natural Gas Corp Ltd	160	161	162	158	156	Flat
Power Grid Corp of India Ltd	217	218	220	215	214	Down
Reliance Industries Ltd	1610	1618	1626	1601	1591	UP
State Bank of India	278	280	282	276	274	UP
Sun Pharmaceutical Industries	486	492	498	481	475	UP
<b>Fata Consultancy Services Ltd</b>	2456	2491	2525	2429	2402	Down
Tata Motors Ltd	225	227	229	221	217	Flat
Fata Motors Ltd	391	396	402	382	373	Flat
Tata Power Co Ltd/The	80	81	82	79	78	UP
Tata Steel Ltd	651	656	661	643	634	UP
Fech Mahindra Ltd	423	428	433	421	418	Down
JItraTech Cement Ltd	4000	4023	4047	3982	3965	UP
Nipro Ltd	296	298	299	295	294	UP
Yes Bank Ltd	1776	1787	1797	1760	1743	UP
Zee Entertainment Enterprises I	524	527	531	520	516	UP



## **FIRST MORNING TECHNICAL CALL**

Monday, September 4, 2017

## **HOW TO TRADE USING THE TRENDER+**

### **CLOSING PRICES**

Closing price is the price at which scrip closes on the date mentioned in the report. Traders may initiate their intraday trade on this level. The stock or index should sustain above or below the pivot else you should exit the trade.

### TREND

Trend is the level at which the tendency of stocks can be identified. For best results, you can use the 'trender' to trade. A 'weak' trend denoted by "DOWN" means that traders can trade with a negative bias. If the trend is 'strong', denoted by "UP", one can trade with a positive bias on the long side. Base price should be the pivot point price.

### **IF THE TREND IS UP**

Ideally, for a buy position, buy at the pivot point and use S1 as the stop loss for a target of levels around R2 and higher.

#### **IF THE TREND IS DOWN**

Ideally, for a sell position, sell at the pivot point and use R1 as a stop loss and S2 or lower levels as a target level.

TRENDER + : This is a broad based technical trend of the stock prevailant, may or may not be necessarily for the day.

DAILY PROJECTED RANGE : Projected Daily high and low are indicative range for the day, if the price moves out of the range the trend in that side may accelerate and turn bullish or bearish.

#### THE TREND AND THE DAILY PROJECTED RANGE IS BASED ON CERTAIN SIMPLE CALCULATIONS WHICH IS PROVIDED BY BLOOMBERG, EXCLUSIVELY USED BY ANAND RATH

**Disclaimer**:-Thisreport has been issued by Anand Rathi Share and Stock Brokers Limited (ARSSBL), which is regulated by SEBI. The informationherein was obtained from various sources; we do not guarantee its accuracy or completeness. Neither the information nor any opinion expressed constitutes an offer, or an invitation to make an offer, to buy or sell any securities or any options, futures or other derivatives related to such securities ("related investments"). ARSSBL and its affiliatesmay trade for their own accounts as market maker / jobber and/or arbitrageur in any securities of this issuer(s) or in related investments, and may be on the opposite side of public orders. ARSSBL, its affiliates, directors, officers, and employees may have a long or short position in any securities of this issuer(s) or in related investment banking or other business from, any entity mentioned in this report. This research report is prepared for private circulation. It does not have regard to the specific investment objectives, financial advice regarding the ppropriateness of investing in any securities or investment strategies discussed or recommended in this report and should understand that statements regarding future prospects may not be realized. Investors should note that income from such securities, if any, may fluctuate and that each security or related investment mentioned in this report.

#### ANAND RATHI SHARE AND STOCK BROKERS LIMITED

4 th Floor, Silver Metropolis, Jaicoach Compound Opposite Bimbisar Nagar, Goregaon (East), Mumbai - 400063.

Tel No: +91 22 4001 3700 | Fax No: +91 22 4001 3770 | Website: www.rathi.com