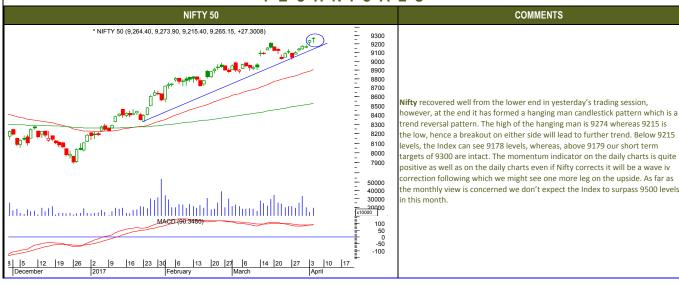


Thursday, April 6, 2017

T E C H N I C A L S

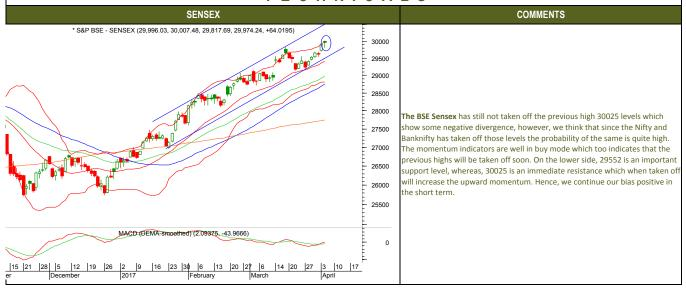


ANANDRATHI 12

FIRST MORNING TECHNICAL CALL

Thursday, April 6, 2017

TECHNICALS



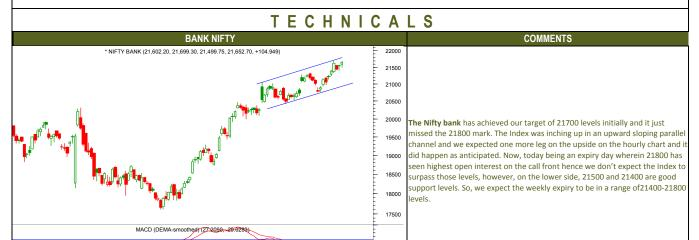


December

February

FIRST MORNING TECHNICAL CALL

Thursday, April 6, 2017



April





4.69 4.45 3.11 2.94 2.83

-2.84 -1.36 -1.27

-1.12 -0.92

-6.63 -5.17 -4.78

-3.16 -2.78 -2.67 -2.66

-2.60 -2.54 -2.20 -2.18

-2.08 -2.03 -2.00 -1.96 -1.93 -1.87

-1.85 -1.73

-1.72 -1.69 -1.69

-1.66 -1.61 -1.60

Thursday, April 6, 2017

CHANGE 64.02 127.30 IER & MARKE PREV.DAY 4954 22072 2042 TIONAL ACTI 1499 -296 804 ICES & DECL DECLINES 809 490 IDIAN ADR'S PREV.CLOS 15.39	24.28 37.22 24.98 VITIES -97.78 -280.61 132.89 LINES 2809 1698	TOTAL % CHG		SENSEX SYMBOL Maruti JP Asso. Reliance Ind BHEL Hindalco SYMBOL HDFC Coal India Infosys Tata power ITC SYMBOL Sobha Ltd	SENS	CLOSE 1490.1 290.0 995.4 88.1 279.0	% -2.78 -1.69 -1.39 -1.18 -0.98 BSE \$	TOP UI	CLOSE 388.2 6342.4 87.8 1415.0 543.5 NIFTY CLOSE 1490.2 447.0 996.0 88.2 279.0 NDERPERFOR CLOSE 348.1	% 4.69 4.45 3.11 2.94 2.83 % -2.8 -1.3 -1.2 -1.1.1 -0.9
27.30 ER & MARKE PREV.DAY 4954 22072 2042 TIONAL ACTI 1499 -296 804 ICES & DECL DECLINES 809 490 JDIAN ADR'S	0.30 ET CAP % CHG -24.28 37.22 24.98 IVITIES -97.78 -280.61 132.89 LINES 280.9 1698			Maruti JP Asso. Reliance Ind BHEL Hindalco SYMBOL HDFC Coal India Infosys Tata power ITC SYMBOL Sobha Ltd	SENS	6339.4 14.2 1414.9 171.2 198.2 TOP SEX CLOSE 1490.1 290.0 995.4 88.1 279.0	3.80 3.19 2.51 2.38 UNDERPE 4 -2.78 -1.69 -1.139 -1.18 -0.98 BSE \$	ADANI PORTS & MARUTI IDEA RELIANCE Zee Entertainment ERFORMERS SYMBOL HDFC TECH MAHINDRA INFY TATA POWER ITC TOP UI	358.2 6342.4 87.8 1415.0 543.5 NIFTY CLOSE 1490.2 447.0 996.0 88.2 279.0	4.45 3.11 2.94 2.83 % -2.8 -1.3 -1.2 -1.1 -0.9
PREV.DAY 4954 22072 2042 TIONAL ACTI 1499 -296 804 ICES & DECL DECLINES 809 490 IDIAN ADR'S	% CHG -24.28 37.22 24.98 VITIES -97.78 -280.61 132.89 LINES 3 2809 1698			Maruti JP Asso. Reliance Ind BHEL Hindalco SYMBOL HDFC Coal India Infosys Tata power ITC SYMBOL Sobha Ltd	SENS	6339.4 14.2 1414.9 171.2 198.2 TOP SEX CLOSE 1490.1 290.0 995.4 88.1 279.0	3.80 3.19 2.51 2.38 UNDERPE 4 -2.78 -1.69 -1.139 -1.18 -0.98 BSE \$	ADANI PORTS & MARUTI IDEA RELIANCE Zee Entertainment ERFORMERS SYMBOL HDFC TECH MAHINDRA INFY TATA POWER ITC TOP UI	358.2 6342.4 87.8 1415.0 543.5 NIFTY CLOSE 1490.2 447.0 996.0 88.2 279.0	4.45 3.111 2.94 2.83 % -2.84 -1.34 -1.21 -1.11 -0.92
PREV.DAY 4954 22072 2042 TIONAL ACTI 1499 -296 804 ICES & DECL DECLINES 809 490 IDIAN ADR'S	% CHG -24.28 37.22 24.98 VVITIES -97.78 -280.61 132.89 LINES 3 2809 1698			JP Asso. Reliance Ind BHEL Hindalco SYMBOL HDFC Coal India Infosys Tata power ITC SYMBOL Sobha Ltd	SENS	14.2 141.4.9 171.2 198.2 TOP SEX CLOSE 1490.1 290.0 995.4 88.1 279.0	3.80 3.19 2.51 2.38 UNDERPE 4 -2.78 -1.69 -1.139 -1.18 -0.98 BSE \$	MARUTI IDEA RELIANCE Zee Entertainment RFORMERS SYMBOL HDFC TECH MAHINDRA INFY TATA POWER ITC TOP UI SYMBOL	6342.4 87.8 87.8 1415.0 543.5 NIFTY CLOSE 1490.2 447.0 996.0 88.2 279.0	4.45 3.111 2.94 2.83 % -2.84 -1.34 -1.21 -1.11 -0.92
PREV.DAY 4954 22072 2042 TIONAL ACTI 1499 -296 804 ICES & DECL DECLINES 809 490 IDIAN ADR'S	% CHG -24.28 37.22 24.98 VVITIES -97.78 -280.61 132.89 LINES 3 2809 1698			Reliance Ind BHEL Hindalco SYMBOL HDFC Coal India Infosys Tata power ITC SYMBOL Sobha Ltd	SENS	1414.9 171.2 198.2 TOP SEX CLOSE 1490.1 290.0 995.4 88.1 279.0	3.19 2.51 2.38 UNDERPE % -2.78 -1.69 -1.39 -1.18 -0.98 BSE \$	IDEA RELIANCE Zee Entertainment ERFORMERS SYMBOL HDFC TECH MAHINDRA INFY TATA POWER ITC TOP UI SYMBOL	87.8 1415.0 543.5 NIFTY CLOSE 1490.2 447.0 996.0 88.2 279.0	3.11 2.94 2.83 % -2.84 -1.33 -1.22 -1.11 -0.92
4954 22072 2042 11ONAL ACTI 1499 -296 804 ICES & DECL DECLINES 809 490 4DIAN ADR'S	-24.28 37.22 4.98 VITIES -97.78 -280.61 132.89 LINES 2809 1698			BHEL Hindalco SYMBOL HDFC Coal India Infosys Tata power ITC SYMBOL Sobha Ltd	SENS	171.2 198.2 TOP SEX CLOSE 1490.1 290.0 995.4 88.1 279.0	2.51 2.38 UNDERPE % -2.78 -1.69 -1.39 -1.18 -0.98 BSE 5	RELIANCE Zee Entertainment ERFORMERS SYMBOL HDFC TCH MAHINDRA INFY TATA POWER ITC TOP UI SYMBOL	1415.0 543.5 NIFTY CLOSE 1490.2 447.0 996.0 88.2 279.0 NDERPERFOR	2.94 2.83 % -2.8 -1.3 -1.2 -1.1; -0.9;
4954 22072 2042 11ONAL ACTI 1499 -296 804 ICES & DECL DECLINES 809 490 4DIAN ADR'S	-24.28 37.22 4.98 VITIES -97.78 -280.61 132.89 LINES 2809 1698			SYMBOL HDFC Coal India Infosys Tata power ITC SYMBOL Sobha Ltd		198.2 TOP SEX CLOSE 1490.1 290.0 995.4 88.1 279.0	2.38 UNDERPE % -2.78 -1.69 -1.39 -1.18 -0.98 BSE 5	Zee Entertainment RFORMERS SYMBOL HDFC TECH MAHINDRA INFY TATA POWER ITC TOP UI SYMBOL	543.5 NIFTY CLOSE 1490.2 447.0 996.0 88.2 279.0 NDERPERFOR	2.83 % -2.8 -1.3 -1.2 -1.1; -0.9;
22072 2042 TIONAL ACTI 1499 -296 804 ICES & DECL DECLINES 809 490 490 IDIAN ADR'S	37.22 24.98 VVITES -97.78 -280.61 132.89 LINES 2809 1698			SYMBOL HDFC Coal India Infosys Tata power ITC SYMBOL Sobha Ltd		TOP SEX CLOSE 1490.1 290.0 995.4 88.1 279.0 RFORMERS	% -2.78 -1.69 -1.39 -1.18 -0.98 BSE 5	SYMBOL HDFC TECH MAHINDRA INFY TATA POWER ITC TOP UI	NIFTY CLOSE 1490.2 447.0 996.0 88.2 279.0 NDERPERFOR CLOSE	% -2.8 -1.3 -1.2 -1.11 -0.9:
2042 TIONAL ACTI 1499 -296 804 ICES & DECL DECLINES 809 490 IDIAN ADR'S	24.98 VITIES -97.78 -280.61 132.89 LINES 2809 1698			HDFC Coal India Infosys Tata power ITC SYMBOL Sobha Ltd		CLOSE 1490.1 290.0 995.4 88.1 279.0 RFORMERS	% -2.78 -1.69 -1.39 -1.18 -0.98 BSE 5	SYMBOL HDFC TECH MAHINDRA INFY TATA POWER ITC TOP UI SYMBOL	CLOSE 1490.2 447.0 996.0 88.2 279.0 NDERPERFOR	-1.3 -1.2 -1.1: -0.99
1499 -296 -804	VITIES			HDFC Coal India Infosys Tata power ITC SYMBOL Sobha Ltd		CLOSE 1490.1 290.0 995.4 88.1 279.0 RFORMERS	-1.69 -1.39 -1.18 -0.98 BSE 5	HDFC TECH MAHINDRA INFY TATA POWER ITC TOP UI	CLOSE 1490.2 447.0 996.0 88.2 279.0 NDERPERFOR	-1.3 -1.2 -1.1: -0.99
1499 -296 804 ICES & DECL DECLINES 809 490 491 491 491 491 491 491 491 491 491 491	-97.78 -280.61 132.89 -INES 			HDFC Coal India Infosys Tata power ITC SYMBOL Sobha Ltd	TOP OUTPER	1490.1 290.0 995.4 88.1 279.0 RFORMERS	-1.69 -1.39 -1.18 -0.98 BSE 5	HDFC TECH MAHINDRA INFY TATA POWER ITC TOP UI	1490.2 447.0 996.0 88.2 279.0 NDERPERFOR	-1.3 -1.2 -1.1: -0.99
-296 804 ICES & DECL DECLINES 809 490 IDIAN ADR'S	-280.61 132.89 LINES 2809 1698			HDFC Coal India Infosys Tata power ITC SYMBOL Sobha Ltd	TOP OUTPER	1490.1 290.0 995.4 88.1 279.0 RFORMERS	-1.69 -1.39 -1.18 -0.98 BSE 5	HDFC TECH MAHINDRA INFY TATA POWER ITC TOP UI	1490.2 447.0 996.0 88.2 279.0 NDERPERFOR	-1.3 -1.2 -1.1 -0.9 RMERS
B04 ICES & DECL DECLINES 809 490 IDIAN ADR'S	132.89 LINES 2809 1698			Coal India Infosys Tata power ITC SYMBOL Sobha Ltd	TOP OUTPER	290.0 995.4 88.1 279.0 RFORMERS	-1.69 -1.39 -1.18 -0.98 BSE 5	TECH MAHINDRA INFY TATA POWER ITC 500 TOP UI	447.0 996.0 88.2 279.0 NDERPERFOR	-1.3 -1.2 -1.1: -0.99
DECLINES 809 490 IDIAN ADR'S	2809 1698			Infosys Tata power ITC SYMBOL Sobha Ltd	TOP OUTPER	995.4 88.1 279.0 RFORMERS	-1.39 -1.18 -0.98 BSE 5	INFY TATA POWER ITC 500 TOP UI	996.0 88.2 279.0 NDERPERFOR	-1.2 -1.1: -0.9: RMERS
B09 490 UDIAN ADR'S	2809 1698			Tata power ITC SYMBOL Sobha Ltd	TOP OUTPER	88.1 279.0 RFORMERS	-1.18 -0.98 BSE \$	TATA POWER ITC 500 TOP UI	88.2 279.0 NDERPERFOR	-1.11 -0.99
B09 490 UDIAN ADR'S	2809 1698			SYMBOL Sobha Ltd	TOP OUTPER	279.0 RFORMERS CLOSE	-0.98 BSE 5	TOP UI	279.0 NDERPERFOR	-0.92 RMERS
809 490 NDIAN ADR's	2809 1698			SYMBOL Sobha Ltd	TOP OUTPER	RFORMERS	BSE 5	TOP UI	NDERPERFOR	RMERS
809 490 NDIAN ADR's	2809 1698			Sobha Ltd	TOP OUTPER	CLOSE	%	TOP UI	CLOSE	%
490 IDIAN ADR's PREV.CLOS	1698 SE	% CHG		Sobha Ltd	TOP OUTPER	CLOSE	%	SYMBOL	CLOSE	%
DIAN ADR'S	SE CONTRACTOR	% CHG		Sobha Ltd	101 0011 21	CLOSE	%	SYMBOL	CLOSE	%
PREV.CLOS	SE E	% CHG		Sobha Ltd			%			% -6.61
		% CHG		Sobha Ltd			16.40			-E 61
		% CHG						Bajaj Electricals Lt		
				Unitech Ltd		5.9	15.38	Delta Corp Ltd	202.6	-5.1
				Magma Find	orp Ltd	121.0	11.32	KSK Energy Ventu		-4.7
76.01	0.25			Future Cons		33.3	9.56	Techno Electric &	394.3	-3.10
10.00	-0.70			Godrej Prop		435.6	8.36	Housing Developm	1490.1	-2.78
8.71	-0.23			VRL Logistic	s Ltd	342.6	8.23	Gujarat State Petro	160.5	-2.6
23.40	0.65			DEN Networ		91.5	8.22	Radico Khaitan Ltd	129.7	-2.6
41.24	0.10			Jai Corp Ltd		81.3	7.90	Bharat Financial In	797.1	-2.6
TORAL INDIC	EC			IIFL Holding	s Ltd	432.0	7.88	Mahindra CIE Auto	221.0	-2.54
I ORAL INDIC	ES			Westlife Dev	elopment Ltd	239.4	7.36	Thomas Cook Indi	224.6	-2.2
		NSE		Mahanagar	Telephone Nigam Ltd	26.2	6.95	SpiceJet Ltd	100.9	-2.18
%	INDICES	CLOSE	%	Titan Co Ltd		491.4	6.73	Eros International	270.7	-2.0
0.49	BSE MIDcap	14256	0.46	TV Today N	etwork Ltd	277.6	6.71	Jet Airways India L	521.0	-2.0
-0.77	BSE SmallC	ap 14785	1.12	Ashoka Build	dcon Ltd	207.2	6.37	SML ISUZU Ltd	1321.7	-2.0
3.10	BSE 200	4035	0.41	Sunteck Rea	alty Ltd	406.8		Torrent Pharmacei	1477.3	-1.9
				Texmaco Ra	il & Engineering Ltd			Yamini Investment		-1.93
		yield						OnMobile Global L		-1.8
	RS/\$		64.93			550.0		Akzo Nobel India L	1924.7	-1.8
	\$ Index				.td			Shriram City Union		-1.73
		e (\$)								-1.72
										-1.69
										-1.6
										-1.66
	NIFTY	22.2	19.7							-1.6°
	-0.77	0.77 BSE SmallC	0.77 BSE SmallCap 14785 3.10 BSE 200 4035 -0.24 OTHER IMP_DATA 1.53 10 Yr Gsec yield 0.36 RS\(^2\) 1.09 S Index 0.94 Brent Crude (\$) 1.52 Gold (\$) 0.50 Silver (\$) 1.52 PE CURREN	0.77 BSE SmallCap 14785 1.12	0.77 BSE SmallCap 14785 1.12 Ashoka Bulic	0.77 BSE SmallCap 14785 1.12 Ashoka Buildcon Ltd 3.10 BSE 200 4035 0.41 -0.24 OTHER IMP.DATA Texmaco Rail & Engineering Ltd 1.53 10 Yr Gsec yield 6.66 0.36 RS/\$ 64.93 Syngene International Ltd 1.09 \$ Index 100.52 1.09 \$ Sindex 100.52 1.52 Gold (\$) 1253.07 1.52 Gold (\$) 1253.07 1.52 PE CURRENT AVC 0.41 NIFTY 22.2 19.7 GIC Housing Finance Ltd 1.52 GIC Housing Finance Ltd 1.52 PE CURRENT AVC 0.41 NIFTY 22.2 19.7	0.77 BSE SmallCap 14785 1.12 Ashoka Buildcon Ltd 207.2 3.10 BSE 200 4035 0.41 Sunteck Realty Ltd 406.8 -0.24 OTHER IMP.DATA 1.53 10 Yr Gsec yield 6.66 Indooc Remedies Ltd 243.3 0.36 RSI\$ 64.93 Syngene International Ltd 550.0 1.09 \$ Index 100.52 1.09 \$ Index 100.52 1.52 Gold (\$) 1253.07 1.52 Gold (\$) 1253.07 1.52 PE CURRENT AVG Solar Industries India Ltd 413.4 1.52 PE CURRENT AVG Solar Industries India Ltd 413.4 1.52 PE CURRENT AVG Solar Industries India Ltd 413.4 1.54 PSI PSI	Ashoka Buildoon Ltd 207.2 6.37	Ashoka Buildcon Ltd 207.2 6.37 SML ISUŽU Ltd	Ashoka Buildcon Ltd 207.2 6.37 SML ISUŽU Ltd 1321.7





TRENDER+ OF NIFTY 50 STOCKS

SCRIP NAME	CLOSE	R 1	R 2	S 1	S 2	TRENDER+	
ACC	1470	1481	1493	1455	1439	UP	
AMBUJA CEMENT	239	240	242	237	235	UP	
ASIAN PAINTS	1083	1095	1108	1069	1055	UP	I
AXIS BANK	508	513	518	501	494	UP	H
BAJAJ AUTO	2761	2788	2816	2744	2727	UP	L
BHARTI AIRTEL	345	348	352	340	335	Down	С
BHEL	171	174	176	167	163	Down	P
BPCL	638	644	650	631	625	UP	F
CAIRN INDIA	303	306	308	301	299	UP	F
CIPLA	593	601	609	588	582	UP	S
COAL INDIA	290	295	301	287	284	Down	S
LUPIN	1455	1461	1468	1444	1434	UP	Г
Dr.REDDY'S LABS	2741	2784	2827	2686	2630	UP	1
GAIL INDIA	382	387	391	379	375	Flat	Ī
GRASIM INDS	1065	1078	1091	1052	1039	UP	ı
HCL TECH	851	864	878	842	833	Down	ı
HDFC	1490	1520	1549	1473	1456	Down	ı
HDFC BANK	1432	1443	1454	1424	1417	Down	ı
HERO MOTOCORP	3198	3224	3250	3181	3165	Down	ı
HINDALCO	198	200	202	195	192	UP	ı
HINDUSTAN UNILEVER	935	942	950	923	911	UP	ı
ICICI BANK	285	287	289	283	281	UP	ı
IDFC	55	55	55	54	54	UP	ı
INDUSIND BANK	1401	1409	1416	1393	1385	Down	ı
INFOSYS	996	1004	1013	989	983	Down	ı
ITC	279	282	286	277	274	Down	ı
ULTRATECH CEMENT	4081	4106	4130	4041	4000	UP	ı
TECH MAHINDRA	447	454	461	442	438	Down	ı
KOTAK MAHINDRA BANK	890	898	907	879	869	UP	ı
LARSEN & TOUBRO	1696	1715	1734	1663	1629	UP	ı
MAHINDRA & MAHINDRA	1291	1301	1310	1275	1260	Flat	Ī
MARUTI SUZUKI	6342	6444	6545	6156	5970	UP	ı
ADANI PORTS & SPECIAL ECON	358	364	370	347	337	UP	ı
NTPC	167	168	170	165	163	UP	ı
ONGC	186	187	188	185	184	Flat	1
POWERGRID	195	197	199	193	192	Down	ı
PUNJAB NATIONAL BANK	151	153	155	149	147	UP	ı
IDEA	88	89	90	86	84	Flat	1
RELIANCE INDS	1415	1429	1442	1391	1366	UP	ı
ZEE ENTERTAINMENT ENTERPR	544	550	557	532	520	UP	ı
SAIL	65	67	68	64	62	UP	ı
SBI	297	301	304	292	286	UP	ı
VEDANTA Ltd	273	274	276	271	270	Down	ı
YES BANK	1568	1580	1592	1546	1524	UP	ı
SUNPHARMA	691	696	702	686	681	Flat	1
TATA MOTORS	474	477	480	469	464	UP	ı
TATA POWER	88	89	90	87	87	Down	
TATA STEEL	493	499	505	487	480	UP	1
TCS	2401	2416	2430	2391	2380	Down	ı
WIPRO	511	514	518	505	498	Down	ı

	PIVOT TABLE								
	NIFTY	SENSEX	BANK NIFTY	CNX IT					
HIGH	9274	30007	21699	10597					
LOW	9215	29818	21500	10493					
CLOSE	9265	29974	21653	10510					
PIVOT	9251	29933	21617	10534					
R 1	9288	30049	21735	10574					
R 2	9310	30123	21817	10638					
S 1	9229	29859	21535	10470					
S 2	9193	29743	21418	10429					



Thursday, April 6, 2017

HOW TO TRADE USING THE TRENDER+

CLOSING PRICES

Closing price is the price at which scrip closes on the date mentioned in the report. Traders may initiate their intraday trade on this level. The stock or index should sustain above or below the pivot else you should exit the trade.

TREND

Trend is the level at which the tendency of stocks can be identified. For best results, you can use the 'trender' to trade. A 'weak' trend denoted by "DOWN" means that traders can trade with a negative bias. If the trend is 'strong', denoted by "UP", one can trade with a positive bias on the long side. Base price should be the pivot point price.

IF THE TREND IS UP

Ideally, for a buy position, buy at the pivot point and use S1 as the stop loss for a target of levels around R2 and higher.

IF THE TREND IS DOWN

Ideally, for a sell position, sell at the pivot point and use R1 as a stop loss and S2 or lower levels as a target level.

TRENDER +: This is a broad based technical trend of the stock prevailant, may or may not be necessarily for the day.

DAILY PROJECTED RANGE: Projected Daily high and low are indicative range for the day, if the price moves out of the range the trend in that side may accelerate and turn bullish or bearish.

THE TREND AND THE DAILY PROJECTED RANGE IS BASED ON CERTAIN SIMPLE CALCULATIONS WHICH IS PROVIDED BY BLOOMBERG. EXCLUSIVELY USED BY ANAND RATHI

and a second sec

ANAND RATHI SHARE AND STOCK BROKERS LIMITED

4 th Floor , Silver Metropolis, Jaicoach Compound Opposite Bimbisar Nagar, Goregaon (East), Mumbai - 400063

Tel No: +91 22 4001 3700 | Fax No: +91 22 4001 3770 | Website: www.rathi.com