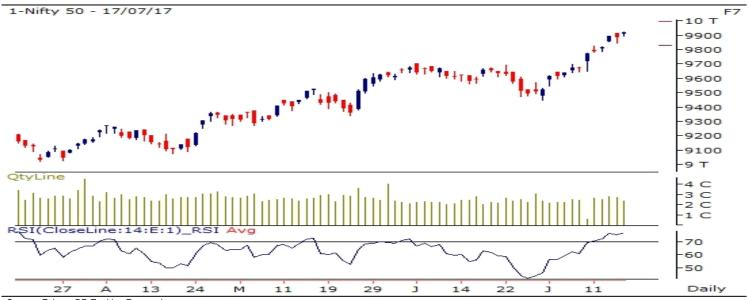


Retail Research 18th July 2017

NIFTY FUT: IMMEDIATE RESISTANCE AT 9940



Source: Falcon, BP Equities Research

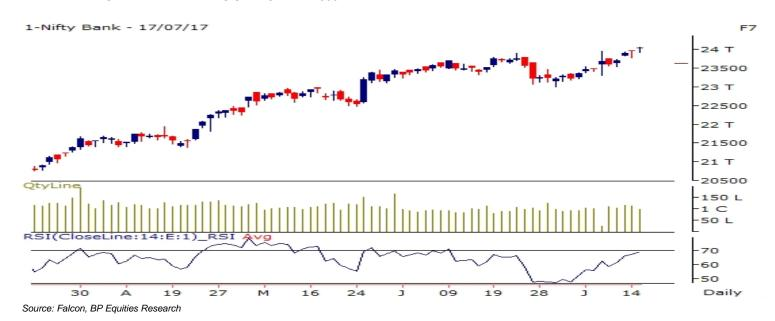
Nifty futures closed higher by 0.34% at 9933. Index opened gap up and continued its trajectory of making new high. Index is moving in an up sloping channel and is currently placed around the upper trend line, for index to continue its up move it needs to surpass and sustain above the upper trend line. Going ahead till index maintains above 9855-9820 it is expected to continue its up move towards 9980-10080 in short term while support past 9820 comes at 9770-9740.

Intraday Nifty Future

Resistance—9940/9980/10050

Support-9890/9850/9820

BANK NIFTY FUT: IMMEDIATE RESISTANCE AT 24000



Bank Nifty futures closed 0.21% higher at 24027. Index opened gap up and continued its trajectory of making new high. Index formed an indecisive candlestick pattern which suggests lack of buying interest at higher levels. Going ahead till index maintains above 23800-23700 it is expected to continue its up move towards 24250-24450 while support past 23700 comes at 23550-23450.

Intraday Bank Nifty Future

Resistance—24000/24100/24250

Support-23900/23800/23550

DERIVATIVES

INDICES SNAPSHOT

SCRIPS	CP AS ON 14/07/2017	CP AS ON 17/07/2017	Change (%)	OI AS ON 14/07/2017	OI AS ON 17/07/2017	Change (%)
BANKNIFTY	23977.4	24026.65	0.21	2790800	2852600	2.21
NIFTY	9899.55	9933.15	0.34	24489375	24205050	-1.16
NIFTYIT	10331	10450	1.15	37800	33650	-10.98

Derivative Highlights

- ⇒ Nifty Future closed with a premium of 17 point v/s a premium of 13 points in the previous session.
- ⇒ Nifty Future Open Interest decreased by 1.16%. BankNifty Future Open Interest increased by 2.21%.
- ⇒ Nifty PCR OI increased from 1.50 to 1.53, Nifty PCR Vol increased from 1.34 to 1.48
- ⇒ FII Bought Rs 673.56 crore while DII Sold Rs. 136.27 crore in the Cash Segment. FII Sold Rs. 310.89 crore in Index Futures and Sold Rs. 519.72 crore in index options, while in Future they Bought Rs. 47.17 crore and Bought Rs 44.84 crore in stock options
- ⇒ Among Index Option space, Highest Open Interest concentration was seen in 9600 & 9500 Strike price among the PE options. Where as among CE Options Highest Open Interest Concentration was seen in 10000 & 9800 Strike price.
- ⇒ Highest Open Interest Build Up among the PE options was seen in 9700 & 9800 Strike price. Among CE options highest build up was seen in 8600 & 8700 Strike price.

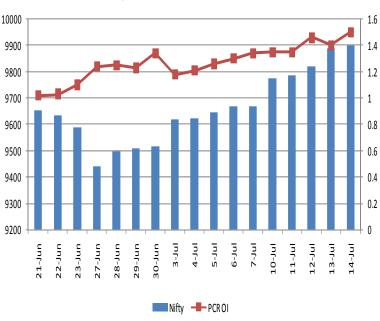
OI Concentration

PUT (OPTION	CALL OPTION		
Strike	Open	Strike	Open	
Price	Interest	Price	Interest	
9600	6707400	10000	4306500	
9500	5632350	9800	4183125	
9700	5229375	9700	3176850	
9400	4934775	9900	3169875	
9800	4038750	9600	2185650	

Highest Change in OI

PUT (NOITAC	CALL OPTION			
Strike	Change in	Strike	Change in		
Price	OI	Price	OI		
9700	868800	8600	345900		
9800	834450	8700	344475		
9400	117375	9900	207975		
9500	80775	10000	95850		
10100	63600	10100	77175		

Nifty Future Price V/S PCR-OI



Stock Analysis

Long Build-up	Long Unwinding	Short Build-up	Short Covering
ARVIND	GODFRYPHLP	BRITANNIA	ADANIPORTS
CENTURYTEX	ITC	COALINDIA	BHARATFIN
HINDUNILVR	JSWENERGY	DABUR	CASTROLIND
JUBLFOOD	SYNDIBANK	HAVELLS	HINDZINC
OIL		JUSTDIAL	MCDOWELL-N
SREINFRA		RBLBANK	ZEEL

STATISTICS

	Prem	

SCRIPS	Premium %	Price change %
JPASSOCIAT	0.90	7.47
HDIL	0.76	0.88
KSCL	0.62	-0.11
ORIENTBANK	0.57	0.13
GSFC	0.55	1.35

Highest Discount

SCRIPS	Premium %	Price change %
MRPL	-4.55	-1.83
RBLBANK	-1.37	-2.09
CUMMINSIND	-0.96	0.14
IDFCBANK	-0.81	-1.75
INFRATEL	-0.57	0.20

TOP 5 VOLUME GAINER FOR THE SESSION

SCRIPS	CP AS ON 14/07/2017	CP AS ON 17/07/2017	Change (%)	Vol AS ON 14/07/2017	Vol AS ON 17/07/2017	Change (%)
GRASIM	1276.25	1307.05	2.41	1857	9288	400%
WIPRO	260.25	267.85	2.92	1224	5287	332%
JUBLFOOD	1170.2	1275.6	9.01	8586	34049	297%
BHARATFORG	1124.25	1148.85	2.19	1469	5286	260%
CENTURYTEX	1138.3	1172.15	2.97	2991	9846	229%

TOP 5 VOLUME LOSER FOR THE SESSION

SCRIPS	CP AS ON 14/07/2017	CP AS ON 17/07/2017	Change (%)	Vol AS ON 14/07/2017 \	/ol AS ON 17/07/2017	Change (%)
TV18BRDCST	41.8	41.6	-0.48	4635	1336	-71%
INFY	975.6	987.85	1.26	42455	14320	-66%
SINTEX	32.95	32.1	-2.58	6289	2403	-62%
TCS	2396.65	2397.15	0.02	23426	8983	-62%
TATACOMM	671.9	667.45	-0.66	3086	1307	-58%

TOP 10 OPEN INTEREST GAINER FOR THE SESSION

SCRIPS	CP AS ON 14/07/2017	CP AS ON 17/07/2017	Change (%)	OI AS ON 14/07/2017	OI AS ON 17/07/2017	Change (%)
JUSTDIAL	359	358.9	-0.03	5349600	6699600	25.24
JUBLFOOD	1170.2	1275.6	9.01	2681000	3312000	23.54
SREINFRA	114.55	126.7	10.61	4715000	5790000	22.80
UBL	814.2	823.9	1.19	739200	866600	17.23
MRPL	123.7	117.5	-5.01	9756000	11277000	15.59
MINDTREE	516.9	516.2	-0.14	3340800	3825600	14.51
FORTIS	163.7	149	-8.98	35842500	41040000	14.50
DCBBANK	202.75	199.2	-1.75	8568000	9783000	14.18
HAVELLS	477.65	465.4	-2.56	4244000	4842000	14.09
NATIONALUM	70.2	70.15	-0.07	9224000	10440000	13.18

TOP 10 OPEN INTEREST LOSER FOR THE SESSION

	· · · · · · · · · · · · · · · · · · ·			SK THE GEOGION		
SCRIPS	CP AS ON 14/07/2017	CP AS ON 17/07/2017	Change (%)	OI AS ON 14/07/2017	OI AS ON 17/07/2017	Change (%)
GRASIM	1276.25	1307.05	2.41	4877250	3000750	-38.47
AUROPHARMA	747.05	753	0.80	13152000	11924800	-9.33
BIOCON	398.65	406.9	2.07	12346200	11505600	-6.81
PNB	154.2	153.4	-0.52	43477000	40530000	-6.78
INDIGO	1282.55	1282.7	0.01	1456200	1362600	-6.43
IGL	1126.7	1146.6	1.77	1641200	1543850	-5.93
STAR	1050	1046.65	-0.32	2276500	2149500	-5.58
ORIENTBANK	149.55	150.25	0.47	20340000	19206000	-5.58
NTPC	167.2	168.6	0.84	19184000	18336000	-4.42
MCX	1100.95	1096.4	-0.41	1358500	1298500	-4.42

Pivot Report- Nifty 50

ACC 1747.4 1670.8 1697.9 1722.7 1749.8 1774.5 1801.6 1828.4 ADANIPORTS 381.3 365.7 369.8 375.5 379.6 385.4 389.5 395.2 ABMBUJACEM 266.2 257.9 260.1 263.1 265.3 268.3 270.5 273.5 ASIANPAINT 1125.5 1104.1 1109.7 1117.6 1123.1 1131.0 1136.6 1144.5 AUROPHARMA 751.6 704.7 719.7 735.6 750.6 766.5 781.5 797.4 AXISBANK 510.5 502.5 505.5 508.0 511.0 513.5 516.5 519.0 BAJAJ-AUTO 2821.3 2776.1 2788.1 2804.7 2816.6 2833.2 2845.2 2861.8 BANKBARODA 164.4 160.0 161.4 162.9 164.3 165.7 167.1 168.6 BHARTIARTL 408.5 402.2 404.1 406.3 408.1 410.3 412.2 414.4 BOSCHLTD 24602.6 29985.3 24143.7 24373.2 24531.6 24761.0 24919.4 25148.9 BPCL 467.5 453.0 456.5 462.0 465.5 471.0 474.5 480.0 CIPLA 556.5 536.8 541.8 549.1 554.1 561.4 566.4 573.7 COALINDIA 247.0 240.1 243.1 245.0 248.0 250.0 253.0 254.9 DRREDDY 2697.3 2663.7 2673.0 2685.1 2694.4 2706.5 2715.8 2727.9 EICHERMOT 28059.6 27577.7 27743.8 27901.7 28067.8 2822.5.7 28391.8 28549.7 GAIL 386.2 372.2 376.7 381.4 385.9 390.7 395.2 399.9 HCLTECH 888.1 825.2 834.6 851.3 860.7 877.4 886.8 903.5 HDFCBANK 1682.4 1666.4 1671.7 1677.0 1682.3 1687.7 1683.0 1689.3 1697.5 HDFCBANK 1682.4 1666.4 1671.7 1677.0 1682.3 1687.7 1693.0 1688.3 HDFCBANK 1582.4 1666.4 1671.7 1677.0 1682.3 1687.7 1693.0 1688.3 HDFCBANK 1582.4 1666.4 1671.7 1677.0 1682.3 1687.7 1693.0 1688.3 HDFCBANK 1582.4 1666.4 1671.7 1677.0 1682.3 1687.7 1693.0 1688.3 HDFCBANK 1582.4 1666.4 1671.7 1677.0 1682.3 1687.7 1693.0 1688.3 HDFCBANK 1582.4 1666.4 1671.7 1677.0 1682.3 1687.7 1693.0 1688.3 18DLSGRIN 1142.5 1101.5 1111.3 1126.9 1136.6 1152.2 1102.0 1177.6 1102.1 1136.7 1146.3 1162.6 1172.3 1188.6 1BULSGRIN 1142.5 1101.5 1111.3 1126.9 1136.6 1152.2 1102.0 1177.6 1102.1 1136.7 1146.3 1162.6 1172.3 1188.6 1BULSGRIN 1142.5 1101.5 1111.3 1126.9 1136.6 1152.2 1102.0 1177.6 1102.1 1136.7 1146.3 1162.6 1172.3 1188.6 1BULSGRIN 1142.5 1101.5 1111.3 1126.9 1136.6 1152.2 1102.0 1177.6 1102.1 1146.8 1152.5 1101.5 1111.3 1126.9 1136.6 1152.2 1101.0 1117.6 1102.7 1146.8 1146.4 1182.4 420.7 422.8 425.3 1NFY 984.1 956.7 965.4 968.4 974.1 982.0 987.7	Symbol	PClose	Support3	Support2	Support1	Pivot	Resist1	Resist2	Resist3
ADANIPORTS 381.3 365.7 369.8 375.5 379.6 385.4 389.5 395.2 AMBUJACEM 266.2 257.9 260.1 263.1 263.1 265.3 268.3 270.5 273.5 273.5 AJIAPAINT 1125.5 1104.1 1109.7 1117.6 11123.1 1131.0 1136.6 1144.5 AUROPHARMA 751.6 704.7 719.7 735.6 750.6 760.5 781.5 797.4 AXISBANK 510.5 502.5 505.5 508.0 511.0 513.5 516.5 519.0 BAJAJ-JAUTO 2821.3 2776.1 2788.1 2804.7 2816.6 2833.2 2845.2 2861.8 BANKBARODA 164.4 160.0 161.4 162.9 164.3 165.7 167.1 166.6 BHARTIARTL 408.5 402.2 404.1 406.3 408.1 410.3 412.2 414.4 505.6 BPOL 467.5 453.0 456.5 462.0 465.5 462.0 465.5 462.0 465.5 467.0 474.5 480.0 CIPLA 556.5 536.8 541.8 549.1 554.1 561.4 566.4 573.7 COALINDIA 2470.2 249.1 2491.3 245.0 248.0 250.0 253.0 254.9 DRREDDY 2697.3 2663.7 2673.0 2685.1 2694.4 2706.5 271.6 273.6 2846.2 2846.2 2846.2 2846.2 2846.2 2846.2 2846.2 2846.2 2846.2 2846.2 2846.2 2846.2 2846.2 2441.4 406.3 408.1 410.3 410.3 410.2 414.2 414.4 406.3 408.1 410.3 410.2 414.2 414.4 406.3 408.1 410.3 410.2 414.2 414.2 414.3 406.3 408.1 410.3 410.1 410.6 24761.0 24919.4 24761.0 24919.4 24761.0 24919.4 24761.0 24919.4 24761.0 24919.4 24761.0 24919.4 24761.0 24919.4 24761.0 24919.4 24761.0 24919.4 24761.0 24919.4 24761.0 24919.4 24761.0 24919.4 24761.0 24919.4 24761.0 24919.4 24761.0 24919.4 24761.0 24919.4 24761.0 24									
AMBUJACEM 266.2 257.9 260.1 263.1 265.3 268.3 270.5 273.5 ASIANPAINT 1125.5 1104.1 1109.7 1117.6 1123.1 1131.0 1136.6 1144.5 AUROPHARMA 751.6 704.7 719.7 735.6 750.6 766.5 781.5 794.5 AXISBANK 510.5 502.5 505.5 508.0 511.0 513.5 516.5 519.0 BAJAJAUTO 2821.3 2776.1 2788.1 2804.7 2816.6 2833.2 2845.2 2861.8 BANKBARODA 164.4 160.0 161.4 162.9 164.3 165.7 167.1 168.6 BANKBARODA 164.4 160.0 161.4 162.9 164.3 165.7 167.1 168.6 BANKBARODA 164.4 160.0 161.4 162.9 164.3 165.7 167.1 168.6 BOCL 467.5 453.0 408.1 408.1 408.1 410.3 412									
ASIANPAINT 1125.5 1104.1 1109.7 1117.6 1123.1 1131.0 1136.6 1144.5 AUROPHARMA 751.6 704.7 719.7 735.6 750.6 766.5 781.5 797.4 AXISBANK 510.5 502.5 505.5 508.0 511.0 513.5 516.5 519.0 BAJAJ-AUTO 2821.3 2776.1 2788.1 2804.7 2816.6 2833.2 2845.2 2861.8 BANKBARODA 164.4 160.0 161.4 162.9 164.3 165.7 167.1 168.6 BHARTIARTL 408.5 402.2 404.1 406.3 408.1 410.3 412.2 414.4 BOSCHLTD 24602.6 23985.3 24143.7 24373.2 24531.6 24761.0 24919.4 25148.9 BPCL 467.5 453.0 456.5 462.0 465.5 471.0 474.5 480.0 CIPLA 556.5 536.8 541.8 549.1 554.1 561.4 566.4 573.7 COALINDIA 247.0 240.1 243.1 243.1 245.0 248.0 250.0 253.0 254.9 DRREDDY 2697.3 2663.7 2673.0 2685.1 2694.4 2706.5 2715.8 2727.9 EICHERMOT 28059.6 27577.7 27743.8 27901.7 28067.8 28225.7 28391.8 26594.7 GAIL 386.2 372.2 376.7 381.4 385.9 390.7 395.2 399.9 HCLTECH 868.1 825.2 834.6 851.3 860.7 877.4 886.8 903.5 HDFC 1652.4 1632.3 1638.9 1645.6 1552.3 1669.0 1665.6 1672.3 14DFCBANK 1682.4 1666.4 1671.7 1677.0 1682.3 1669.0 1665.6 1672.3 14DFCBANK 1682.4 1666.4 1671.7 1677.0 1682.3 1669.0 1665.6 1672.3 14DFCBANK 1852.4 110.7 1120.4 1136.7 1146.3 1152.2 1116.2 1137.6 IBULHSGFIN 1142.5 1110.7 1120.4 1136.7 1146.3 1152.2 1162.0 1177.6 IBULHSGFIN 1142.5 110.5 1111.3 1126.9 1136.6 1152.2 1162.0 1177.6 IGICIBANK 303.5 294.3 296.5 300.0 302.3 305.8 309.0 311.5 INDUSINDBK 1575.0 1535.2 1544.6 1559.8 1569.3 1584.5 1593.9 1609.1 INFATEL 418.7 411.5 413.6 416.1 418.2 420.7 422.8 425.3 INFY 984.1 956.7 965.4 974.7 983.4 992.7 1001.4 1010.7 IC 325.2 304.6 312.7 318.9 327.0 333.2 3341.3 347.5 INDUSINDBK 1575.0 1535.2 1544.6 1559.8 1569.3 359.4 992.7 1001.4 1010.7 IC 325.2 304.6 312.7 318.9 327.0 333.2 3341.3 347.5 INDUSINDBK 1575.0 1535.2 1544.6 1559.8 1569.3 358.4 992.7 1001.4 1010.7 IC 325.2 304.6 312.7 318.9 327.0 333.2 3341.3 347.5 INFY 984.1 956.7 965.4 974.7 983.4 992.7 1001.4 1010.7 IC 325.2 304.6 312.7 318.9 327.0 333.2 3341.3 347.5 INFY 984.1 956.7 965.4 974.7 983.4 992.7 1001.4 1010.7 IC 325.2 304.6 312.7 318.9 327.0 333.2 3341.3 347.5 INFY 984.6 1346.4 1362.3 1373.5 1389.4 1400.6									
AUROPHARMA 751.6 704.7 719.7 735.6 750.6 766.5 781.5 797.4 AXISBANK 510.5 502.5 505.5 508.0 511.0 513.5 516.5 519.0 BAJAJ-AUTO 2821.3 2776.1 2788.1 2804.7 2816.6 2833.2 2845.2 2861.8 BANKBARDDA 164.4 160.0 161.4 162.9 164.3 165.7 167.1 168.6 BHARTIARTI 408.5 402.2 404.1 406.3 408.1 410.3 412.2 414.4 BOSCHLTD 24602.6 23985.3 24143.7 24373.2 24531.6 24761.0 24919.4 25148.9 BPCL 467.5 453.0 456.5 462.0 465.5 471.0 474.5 480.0 CIPLA 556.5 536.8 541.8 549.1 554.1 561.4 566.4 573.7 COALINDIA 247.0 240.1 243.1 245.0 248.0 250.0 253.0 254.9 DRREDDY 2697.3 2663.7 2673.0 2685.1 2694.4 2706.5 2715.8 2727.9 EICHERMOT 28059.6 27577.7 27743.8 27901.7 28067.8 28225.7 28391.8 28549.7 GAIL 386.2 372.2 376.7 381.4 385.9 390.7 395.2 399.9 HCLTECH 868.1 825.2 834.6 851.3 860.7 877.4 886.8 903.5 HDFC 1652.4 1632.3 1638.9 1645.6 1652.3 1659.0 1665.6 1672.3 HDFCBANK 1682.4 1666.4 1671.7 1677.0 1682.3 1687.7 1693.0 1698.3 HEROMOTOCO 3764.4 3693.0 3715.5 3739.9 3762.5 3786.9 3809.4 3833.8 HEROMOTOCO 3764.4 3693.0 3715.5 3739.9 3762.5 3786.9 3809.4 3833.8 HEROMOTOCO 1153.0 1110.7 1120.4 1136.7 1146.3 1162.6 1172.3 1188.6 IBULHSGFIN 1142.5 1101.5 1111.3 1126.9 1136.6 1152.2 1162.0 1177.6 IOC 373.3 631.9 365.5 399.5 370.0 302.3 305.8 308.0 311.5 INDUSINDBK 1575.0 1535.2 1544.6 1559.8 1569.3 1584.5 1593.9 160.9.1 INFRATEL 418.7 411.5 413.6 416.1 418.2 420.7 422.8 425.3 INFY 984.1 956.7 965.4 974.7 983.4 992.7 1001.4 1010.7 IOC 373.6 361.9 365.5 369.5 373.1 377.1 380.7 334.7 ITC 325.2 304.6 312.7 318.9 327.0 333.2 341.3 347.5 INDUSINDBK 1575.0 1535.2 1544.6 1559.8 1569.3 1584.5 1593.9 1609.1 INFRATEL 418.7 411.5 413.6 416.1 418.2 420.7 422.8 425.3 INFY 984.1 956.7 966.4 974.7 983.4 992.7 1001.4 1010.7 IOC 373.6 361.9 365.5 369.5 373.1 377.1 380.7 334.7 347.5 INDUSINDBK 1575.0 1535.2 1544.6 1559.8 1569.3 1584.5 1593.9 1609.1 INFRATEL 418.8 1125.6 1131.3 1131.3 1171.9 1181.4 1191.5 1201.0 IUPIN 1146.8 1125.6 1131.3 1131.3 1171.9 1181.4 1191.5 1201.0 IUPIN 1146.8 1125.6 1131.3 1131.3 1139.0 347.5 140.6 1416.5 1427.7 MARUTI 7522.3 7418.0 7461.2									
AXISBANK 510.5 502.5 505.5 508.0 511.0 513.5 516.5 519.0 BAJAJ-AUTO 2821.3 2776.1 2788.1 2804.7 2816.6 2833.2 2845.2 2861.8 BANKBARODA 164.4 160.0 161.4 162.9 164.3 165.7 167.1 168.6 BHARTIARTL 408.5 402.2 404.1 406.3 408.1 410.3 412.2 414.4 BOSCHLTD 24602.6 23985.3 24143.7 24373.2 24531.6 24761.0 24919.4 25148.9 BPCL 467.5 453.0 456.5 462.0 465.5 471.0 474.5 480.0 CIPLA 556.5 536.8 541.8 549.1 554.1 561.4 566.4 573.7 COALINDIA 247.0 240.1 243.1 245.0 248.0 250.0 253.0 2548.9 DRREDDY 2697.3 2663.7 2673.0 2685.1 2694.4 2706.5 <	_								
BAJAJ-AUTO 2821.3 2776.1 2788.1 2804.7 2816.6 2833.2 2845.2 2861.8 BANKBARODA 164.4 160.0 161.4 162.9 164.3 165.7 167.1 168.6 BHARTIARTL 408.5 402.2 404.1 406.3 408.1 410.3 412.2 414.4 BOSCHLTD 24602.6 23985.3 224143.7 24373.2 24531.6 24761.0 2491.9 25148.9 BPCL 467.5 453.0 456.5 462.0 465.5 471.0 474.5 480.0 CIPLA 556.5 536.8 541.8 549.1 554.1 561.4 566.4 573.7 260.0 250.0 250.0 253.0 254.9 DRREDDY 2697.3 2663.7 2673.0 2685.1 2694.4 2706.5 2715.8 2727.9 2743.8 27901.7 28067.8 28225.7 28991.8 28549.7 GAIL 386.2 372.2 376.7 381.4 385.9 390.7 <th></th> <th></th> <th></th> <th></th> <th></th> <th></th> <th></th> <th></th> <th></th>									
BANKBARODA 164.4 160.0 161.4 162.9 164.3 165.7 167.1 168.6 BHARTIARTL 408.5 402.2 404.1 406.3 408.1 410.3 412.2 414.4 BOSCHLTD 24602.6 23985.3 24143.7 24373.2 24531.6 24761.0 24919.4 25148.9 BPCL 467.5 453.0 456.5 462.0 465.5 471.0 474.5 480.0 CIPLA 556.5 536.8 541.8 549.1 554.1 561.4 566.4 573.7 COALINDIA 247.0 240.1 243.1 245.0 248.0 250.0 253.0 254.9 DRREDDY 2697.3 2663.7 2673.0 2685.1 2694.0 2706.5 2715.8 2727.9 DRREDDY 2699.6 27577.7 27743.8 27901.7 28067.8 28225.7 28919.8 28549.7 GAIL 386.2 372.2 376.7 381.4 385.9 390.7	_								
BHARTIARTL 408.5 402.2 404.1 406.3 408.1 410.3 412.2 414.4 BOSCHLTD 24602.6 23985.3 24143.7 24373.2 24531.6 24761.0 24919.4 25148.9 BPCL 467.5 453.0 456.5 462.0 465.5 471.0 474.5 480.0 CIPLA 556.5 536.8 541.8 549.1 554.1 561.4 566.4 573.7 COALINDIA 247.0 240.1 243.1 245.0 248.0 250.0 253.0 254.9 DRREDDY 2697.3 2663.7 2673.0 2685.1 2694.4 2706.5 2715.8 2727.9 EICHERMOT 28059.6 27577.7 27743.8 27901.7 28067.8 28225.7 28391.8 28549.7 GAIL 386.2 372.2 376.7 381.4 385.9 390.7 395.2 399.9 HCLTECH 868.1 825.2 834.6 851.3 860.7 877.4									
BOSCHLTD 24602.6 23985.3 24143.7 24373.2 24531.6 24761.0 24919.4 25148.9 BPCL 467.5 453.0 456.5 462.0 465.5 471.0 474.5 480.0 CIPLA 556.5 536.8 541.8 549.1 554.1 561.4 566.4 573.7 COALINDIA 247.0 240.1 243.1 245.0 248.0 250.0 253.0 254.9 DRREDDY 2697.3 2663.7 2673.0 2685.1 2694.4 2706.5 2715.8 2727.9 EICHERMOT 28059.6 2757.7 27743.8 27901.7 28067.8 28225.7 28391.8 28549.7 GAIL 386.2 372.2 376.7 381.4 385.9 390.7 395.2 399.9 HCLTECH 868.1 825.2 834.6 851.3 860.7 877.4 886.8 903.5 HDFC 1652.4 1662.4 1671.7 1677.0 1682.3 1687.7 <									
BPCL 467.5 453.0 456.5 462.0 465.5 471.0 474.5 480.0 CIPLA 556.5 536.8 541.8 549.1 554.1 561.4 566.4 573.7 COALINDIA 247.0 240.1 243.1 245.0 248.0 250.0 253.0 254.9 DRREDDY 2697.3 2663.7 2673.0 2685.1 2694.4 2706.5 2715.8 2727.9 EICHERMOT 28059.6 2757.7 27743.8 27901.7 28067.8 28225.7 28391.8 28549.7 GAIL 386.2 372.2 376.7 381.4 385.9 390.7 395.2 399.9 HCLTECH 868.1 825.2 834.6 851.3 860.7 877.4 886.8 903.5 HDFC 1652.4 1632.3 1638.9 1645.6 1652.3 1667.0 1667.2 3786.9 380.9 430.3 1877.4 886.8 903.5 1412.0 1136.5 1373.9 3762.5									
CIPLA 556.5 536.8 541.8 549.1 554.1 561.4 566.4 573.7 COALINDIA 247.0 240.1 243.1 245.0 248.0 250.0 253.0 254.9 DRREDDY 2697.3 2663.7 2673.0 2685.1 2694.4 2706.5 2715.8 2727.9 EICHERMOT 28059.6 27577.7 27743.8 27901.7 28067.8 28225.7 28391.8 28549.7 GAIL 386.2 372.2 376.7 381.4 385.9 390.7 395.2 399.9 HCLTECH 868.1 825.2 834.6 851.3 860.7 877.4 886.8 903.5 HDFC 1652.4 1632.3 1638.9 1645.6 1652.3 1669.0 1665.6 1672.3 HDFCBANK 1682.4 1666.4 1671.7 1677.0 1682.3 1687.7 1693.0 1693.0 1693.0 1693.0 1693.0 1693.0 1693.0 1693.0 1693.0 1693.0									
COALINDIA 247.0 240.1 243.1 245.0 248.0 250.0 253.0 254.9 DRREDDY 2697.3 2663.7 2673.0 2685.1 2694.4 2706.5 2715.8 2727.9 EICHERMOT 28059.6 27577.7 27743.8 27901.7 28067.8 28225.7 28391.8 28549.7 GAIL 386.2 372.2 376.7 381.4 385.9 390.7 395.2 399.9 HCLTECH 868.1 825.2 834.6 851.3 860.7 877.4 886.8 903.5 HDFC 1652.4 1632.3 1638.9 1645.6 1652.3 1659.0 1665.6 1672.3 HDFCBANK 1682.4 1666.4 1671.7 1677.0 1682.3 1687.7 1693.0 1698.3 HEROMOTOCO 3764.4 3693.0 3715.5 3739.9 3762.5 3786.9 3809.4 3833.8 HINDUNILVR 1153.0 1110.7 1120.4 1136.7 1146.3 1									
DRREDDY 2697.3 2663.7 2673.0 2685.1 2694.4 2706.5 2715.8 2727.9 EICHERMOT 28059.6 27577.7 27743.8 27901.7 28067.8 28225.7 28391.8 28549.7 GAIL 386.2 372.2 376.7 381.4 385.9 390.7 395.2 399.9 HCLTECH 868.1 825.2 834.6 851.3 860.7 877.4 886.8 903.5 HDFC 1652.4 1632.3 1638.9 1645.6 1652.3 1687.7 1693.0 1698.3 HDFCBANK 1682.4 1666.4 1671.7 1677.0 1682.3 1687.7 1693.0 1698.3 HEROMOTOCO 3764.4 3693.0 3715.5 3739.9 3762.5 3786.9 3809.4 3833.8 HINDALCO 209.2 203.7 204.9 207.0 208.3 210.4 211.6 213.7 HINDUNILVR 1153.0 1110.7 1120.4 1136.7 1146.3 11									
EICHERMOT 28059.6 27577.7 27743.8 27901.7 28067.8 28225.7 28391.8 28549.7 GAIL 386.2 372.2 376.7 381.4 385.9 390.7 395.2 399.9 HCLTECH 868.1 825.2 834.6 851.3 860.7 877.4 886.8 903.5 HDFC 1652.4 1632.3 1638.9 1645.6 1652.3 1659.0 1665.6 1672.3 HDFCBANK 1682.4 1666.4 1671.7 1677.0 1682.3 1687.7 1693.0 1698.3 HEROMOTOCO 3764.4 3693.0 3715.5 3739.9 3762.5 3786.9 3809.4 3833.8 HINDALCO 209.2 203.7 204.9 207.0 208.3 210.4 211.6 213.7 HINDUNILVR 1153.0 1110.7 1120.4 1136.7 1146.3 1162.6 1172.3 1188.6 IBULHSGFIN 1142.5 1101.5 1111.3 1126.9 1136.6 <th< th=""><th></th><th></th><th></th><th></th><th></th><th></th><th></th><th></th><th></th></th<>									
GAIL 386.2 372.2 376.7 381.4 385.9 390.7 395.2 399.9 HCLTECH 868.1 825.2 834.6 851.3 860.7 877.4 886.8 903.5 HDFC 1652.4 1632.3 1638.9 1645.6 1652.3 1659.0 1665.6 1672.3 HDFCBANK 1682.4 1666.4 1671.7 1677.0 1682.3 1687.7 1693.0 1698.3 HEROMOTOCO 3764.4 3693.0 3715.5 3739.9 3762.5 3786.9 3809.4 3833.8 HINDALCO 209.2 203.7 204.9 207.0 208.3 210.4 211.6 213.7 HINDUNILVR 1153.0 1110.7 1120.4 1136.7 1146.3 1162.6 1172.3 1188.6 IBULHSGFIN 1142.5 1101.5 1111.3 1126.9 1136.6 1152.2 1162.0 1177.6 ICICIBANK 303.5 294.3 296.5 300.0 302.3 305.8									
HCLTECH 868.1 825.2 834.6 851.3 860.7 877.4 886.8 903.5 HDFC 1652.4 1632.3 1638.9 1645.6 1652.3 1659.0 1665.6 1672.3 HDFCBANK 1682.4 1666.4 1671.7 1677.0 1682.3 1687.7 1693.0 1698.3 HEROMOTOCO 3764.4 3693.0 3715.5 3739.9 3762.5 3786.9 3809.4 3833.8 HINDALCO 209.2 203.7 204.9 207.0 208.3 210.4 211.6 213.7 HINDUNILVR 1153.0 1110.7 1120.4 1136.7 1146.3 1162.6 1172.3 1188.6 IBULHSGFIN 1142.5 1101.5 1111.3 1126.9 1136.6 1152.2 1162.0 1177.6 IDUSINDBK 1575.0 1535.2 1544.6 1559.8 1569.3 1584.5 1593.9 1609.1 INFRATEL 418.7 411.5 413.6 416.1 418.2									
HDFC 1652.4 1632.3 1638.9 1645.6 1652.3 1659.0 1665.6 1672.3 HDFCBANK 1682.4 1666.4 1671.7 1677.0 1682.3 1687.7 1693.0 1698.3 HEROMOTOCO 3764.4 3693.0 3715.5 3739.9 3762.5 3786.9 3809.4 3833.8 HINDALCO 209.2 203.7 204.9 207.0 208.3 210.4 211.6 213.7 HINDUNILVR 1153.0 1110.7 1120.4 1136.7 1146.3 1162.6 1172.3 1188.6 BULHSGFIN 1142.5 1101.5 1111.3 1126.9 1136.6 1152.2 1162.0 1177.6 ICICIBANK 303.5 294.3 296.5 300.0 302.3 305.8 308.0 311.5 INFRATEL 418.7 411.5 413.6 416.1 418.2 420.7 422.8 425.3 INFY 984.1 956.7 965.4 974.7 983.4 992.7									
HDFCBANK 1682.4 1666.4 1671.7 1677.0 1682.3 1687.7 1693.0 1698.3 HEROMOTOCO 3764.4 3693.0 3715.5 3739.9 3762.5 3786.9 3809.4 3833.8 HINDALCO 209.2 203.7 204.9 207.0 208.3 210.4 211.6 213.7 HINDUNILVR 1153.0 1110.7 1120.4 1136.7 1146.3 1162.6 1172.3 1188.6 BULHSGFIN 1142.5 1101.5 1111.3 1126.9 1136.6 1152.2 1162.0 1177.6 ICICIBANK 303.5 294.3 296.5 300.0 302.3 305.8 308.0 311.5 INDUSINDBK 1575.0 1535.2 1544.6 1559.8 1569.3 1584.5 1593.9 1609.1 INFRATEL 418.7 411.5 413.6 416.1 418.2 420.7 422.8 425.3 INFY 984.1 956.7 965.4 974.7 983.4 992.7<									
HEROMOTOCO 3764.4 3693.0 3715.5 3739.9 3762.5 3786.9 3809.4 3833.8 HINDALCO 209.2 203.7 204.9 207.0 208.3 210.4 211.6 213.7 HINDUNILVR 1153.0 1110.7 1120.4 1136.7 1146.3 1162.6 1172.3 1188.6 IBULHSGFIN 1142.5 1101.5 1111.3 1126.9 1136.6 1152.2 1162.0 1177.6 ICICIBANK 303.5 294.3 296.5 300.0 302.3 305.8 308.0 311.5 INDUSINDBK 1575.0 1535.2 1544.6 1559.8 1569.3 1584.5 1593.9 1609.1 INFRATEL 418.7 411.5 413.6 416.1 418.2 420.7 422.8 425.3 INFY 984.1 956.7 965.4 974.7 983.4 992.7 1001.4 1010.7 IOC 373.6 361.9 365.5 369.5 373.1 377.1									
HINDALCO 209.2 203.7 204.9 207.0 208.3 210.4 211.6 213.7 HINDUNILVR 1153.0 1110.7 1120.4 1136.7 1146.3 1162.6 1172.3 1188.6 IBULHSGFIN 1142.5 1101.5 1111.3 1126.9 1136.6 1152.2 1162.0 1177.6 ICICIBANK 303.5 294.3 296.5 300.0 302.3 305.8 308.0 311.5 INDUSINDBK 1575.0 1535.2 1544.6 1559.8 1569.3 1584.5 1593.9 1609.1 INFRATEL 418.7 411.5 413.6 416.1 418.2 420.7 422.8 425.3 INFY 984.1 956.7 965.4 974.7 983.4 992.7 1001.4 1010.7 IOC 373.6 361.9 365.5 369.5 373.1 377.1 380.7 384.7 ITC 325.2 304.6 312.7 318.9 327.0 333.2 341.3 <th>_</th> <th></th> <th></th> <th></th> <th></th> <th></th> <th></th> <th></th> <th></th>	_								
HINDUNILVR 1153.0 1110.7 1120.4 1136.7 1146.3 1162.6 1172.3 1188.6 IBULHSGFIN 1142.5 1101.5 1111.3 1126.9 1136.6 1152.2 1162.0 1177.6 ICICIBANK 303.5 294.3 296.5 300.0 302.3 305.8 308.0 311.5 INDUSINDBK 1575.0 1535.2 1544.6 1559.8 1569.3 1584.5 1593.9 1609.1 INFRATEL 418.7 411.5 413.6 416.1 418.2 420.7 422.8 425.3 INFY 984.1 956.7 965.4 974.7 983.4 992.7 1001.4 1010.7 IOC 373.6 361.9 365.5 369.5 373.1 377.1 380.7 384.7 ITC 325.2 304.6 312.7 318.9 327.0 333.2 341.3 347.5 KOTAKBANK 979.7 960.5 968.4 974.1 982.0 987.7 995.6 </th <th></th> <th></th> <th></th> <th></th> <th></th> <th></th> <th></th> <th></th> <th></th>									
IBULHSGFIN 1142.5 1101.5 1111.3 1126.9 1136.6 1152.2 1162.0 1177.6 ICICIBANK 303.5 294.3 296.5 300.0 302.3 305.8 308.0 311.5 INDUSINDBK 1575.0 1535.2 1544.6 1559.8 1569.3 1584.5 1593.9 1609.1 INFRATEL 418.7 411.5 413.6 416.1 418.2 420.7 422.8 425.3 INFY 984.1 956.7 965.4 974.7 983.4 992.7 1001.4 1010.7 IOC 373.6 361.9 365.5 369.5 373.1 377.1 380.7 384.7 ITC 325.2 304.6 312.7 318.9 327.0 333.2 341.3 347.5 KOTAKBANK 979.7 960.5 968.4 974.1 982.0 987.7 995.6 1001.3 LT 1171.3 1142.2 1152.3 1161.8 1171.9 1181.4 1191.5									
ICICIBANK 303.5 294.3 296.5 300.0 302.3 305.8 308.0 311.5 INDUSINDBK 1575.0 1535.2 1544.6 1559.8 1569.3 1584.5 1593.9 1609.1 INFRATEL 418.7 411.5 413.6 416.1 418.2 420.7 422.8 425.3 INFY 984.1 956.7 965.4 974.7 983.4 992.7 1001.4 1010.7 IOC 373.6 361.9 365.5 369.5 373.1 377.1 380.7 384.7 ITC 325.2 304.6 312.7 318.9 327.0 333.2 341.3 347.5 KOTAKBANK 979.7 960.5 968.4 974.1 982.0 987.7 995.6 1001.3 LT 1171.3 1142.2 1152.3 1161.8 1171.9 1181.4 1191.5 1201.0 LUPIN 1146.8 1125.6 1131.3 1139.0 1144.7 1152.5 1158.2 <									
INDUSINDBK 1575.0 1535.2 1544.6 1559.8 1569.3 1584.5 1593.9 1609.1 INFRATEL 418.7 411.5 413.6 416.1 418.2 420.7 422.8 425.3 INFY 984.1 956.7 965.4 974.7 983.4 992.7 1001.4 1010.7 IOC 373.6 361.9 365.5 369.5 373.1 377.1 380.7 384.7 ITC 325.2 304.6 312.7 318.9 327.0 333.2 341.3 347.5 KOTAKBANK 979.7 960.5 968.4 974.1 982.0 987.7 995.6 1001.3 LT 1171.3 1142.2 1152.3 1161.8 1171.9 1181.4 1191.5 1201.0 LUPIN 1146.8 1125.6 1131.3 1139.0 1144.7 1152.5 1158.2 1165.9 M&M 1384.6 1346.4 1362.3 1373.5 1389.4 1400.6 1416.5									
INFRATEL 418.7 411.5 413.6 416.1 418.2 420.7 422.8 425.3 INFY 984.1 956.7 965.4 974.7 983.4 992.7 1001.4 1010.7 IOC 373.6 361.9 365.5 369.5 373.1 377.1 380.7 384.7 ITC 325.2 304.6 312.7 318.9 327.0 333.2 341.3 347.5 KOTAKBANK 979.7 960.5 968.4 974.1 982.0 987.7 995.6 1001.3 LT 1171.3 1142.2 1152.3 1161.8 1171.9 1181.4 1191.5 1201.0 LUPIN 1146.8 1125.6 1131.3 1139.0 1144.7 1152.5 1158.2 1165.9 M&M 1384.6 1346.4 1362.3 1373.5 1389.4 1400.6 1416.5 1427.7 MARUTI 7522.3 7418.0 7461.2 7491.7 7534.9 7565.4 7608.6 <th< th=""><th></th><th></th><th></th><th></th><th></th><th></th><th></th><th></th><th></th></th<>									
INFY 984.1 956.7 965.4 974.7 983.4 992.7 1001.4 1010.7 IOC 373.6 361.9 365.5 369.5 373.1 377.1 380.7 384.7 ITC 325.2 304.6 312.7 318.9 327.0 333.2 341.3 347.5 KOTAKBANK 979.7 960.5 968.4 974.1 982.0 987.7 995.6 1001.3 LT 1171.3 1142.2 1152.3 1161.8 1171.9 1181.4 1191.5 1201.0 LUPIN 1146.8 1125.6 1131.3 1139.0 1144.7 1152.5 1158.2 1165.9 M&M 1384.6 1346.4 1362.3 1373.5 1389.4 1400.6 1416.5 1427.7 MARUTI 7522.3 7418.0 7461.2 7491.7 7534.9 7565.4 7608.6 7639.1 NTPC 168.6 166.1 166.8 167.7 168.3 169.2 169.9 17									
IOC 373.6 361.9 365.5 369.5 373.1 377.1 380.7 384.7 ITC 325.2 304.6 312.7 318.9 327.0 333.2 341.3 347.5 KOTAKBANK 979.7 960.5 968.4 974.1 982.0 987.7 995.6 1001.3 LT 1171.3 1142.2 1152.3 1161.8 1171.9 1181.4 1191.5 1201.0 LUPIN 1146.8 1125.6 1131.3 1139.0 1144.7 1152.5 1158.2 1165.9 M&M 1384.6 1346.4 1362.3 1373.5 1389.4 1400.6 1416.5 1427.7 MARUTI 7522.3 7418.0 7461.2 7491.7 7534.9 7565.4 7608.6 7639.1 NTPC 168.6 166.1 166.8 167.7 168.3 169.2 169.9 170.8 ONGC 160.1 156.8 157.8 158.9 159.9 161.0 162.0 163.									
ITC 325.2 304.6 312.7 318.9 327.0 333.2 341.3 347.5 KOTAKBANK 979.7 960.5 968.4 974.1 982.0 987.7 995.6 1001.3 LT 1171.3 1142.2 1152.3 1161.8 1171.9 1181.4 1191.5 1201.0 LUPIN 1146.8 1125.6 1131.3 1139.0 1144.7 1152.5 1158.2 1165.9 M&M 1384.6 1346.4 1362.3 1373.5 1389.4 1400.6 1416.5 1427.7 MARUTI 7522.3 7418.0 7461.2 7491.7 7534.9 7565.4 7608.6 7639.1 NTPC 168.6 166.1 166.8 167.7 168.3 169.2 169.9 170.8 ONGC 160.1 156.8 157.8 158.9 159.9 161.0 162.0 163.1									
KOTAKBANK 979.7 960.5 968.4 974.1 982.0 987.7 995.6 1001.3 LT 1171.3 1142.2 1152.3 1161.8 1171.9 1181.4 1191.5 1201.0 LUPIN 1146.8 1125.6 1131.3 1139.0 1144.7 1152.5 1158.2 1165.9 M&M 1384.6 1346.4 1362.3 1373.5 1389.4 1400.6 1416.5 1427.7 MARUTI 7522.3 7418.0 7461.2 7491.7 7534.9 7565.4 7608.6 7639.1 NTPC 168.6 166.1 166.8 167.7 168.3 169.2 169.9 170.8 ONGC 160.1 156.8 157.8 158.9 159.9 161.0 162.0 163.1									
LT 1171.3 1142.2 1152.3 1161.8 1171.9 1181.4 1191.5 1201.0 LUPIN 1146.8 1125.6 1131.3 1139.0 1144.7 1152.5 1158.2 1165.9 M&M 1384.6 1346.4 1362.3 1373.5 1389.4 1400.6 1416.5 1427.7 MARUTI 7522.3 7418.0 7461.2 7491.7 7534.9 7565.4 7608.6 7639.1 NTPC 168.6 166.1 166.8 167.7 168.3 169.2 169.9 170.8 ONGC 160.1 156.8 157.8 158.9 159.9 161.0 162.0 163.1									
LUPIN 1146.8 1125.6 1131.3 1139.0 1144.7 1152.5 1158.2 1165.9 M&M 1384.6 1346.4 1362.3 1373.5 1389.4 1400.6 1416.5 1427.7 MARUTI 7522.3 7418.0 7461.2 7491.7 7534.9 7565.4 7608.6 7639.1 NTPC 168.6 166.1 166.8 167.7 168.3 169.2 169.9 170.8 ONGC 160.1 156.8 157.8 158.9 159.9 161.0 162.0 163.1	_								
M&M 1384.6 1346.4 1362.3 1373.5 1389.4 1400.6 1416.5 1427.7 MARUTI 7522.3 7418.0 7461.2 7491.7 7534.9 7565.4 7608.6 7639.1 NTPC 168.6 166.1 166.8 167.7 168.3 169.2 169.9 170.8 ONGC 160.1 156.8 157.8 158.9 159.9 161.0 162.0 163.1									
MARUTI 7522.3 7418.0 7461.2 7491.7 7534.9 7565.4 7608.6 7639.1 NTPC 168.6 166.1 166.8 167.7 168.3 169.2 169.9 170.8 ONGC 160.1 156.8 157.8 158.9 159.9 161.0 162.0 163.1									
NTPC 168.6 166.1 166.8 167.7 168.3 169.2 169.9 170.8 ONGC 160.1 156.8 157.8 158.9 159.9 161.0 162.0 163.1									
ONGC 160.1 156.8 157.8 158.9 159.9 161.0 162.0 163.1									
POWERGRID 216.7 213.3 214.3 215.5 216.5 217.7 218.7 219.9	ONGC								
		216.7	213.3	214.3			217.7		219.9
RELIANCE 1551.8 1516.7 1526.9 1539.3 1549.5 1561.9 1572.1 1584.5	RELIANCE					1549.5			
SBIN 293.0 286.0 287.8 290.4 292.3 294.9 296.7 299.3	SBIN	293.0	286.0	287.8	290.4	292.3	294.9	296.7	299.3
SUNPHARMA 571.5 556.5 562.0 566.7 572.2 577.0 582.5 587.2	SUNPHARMA	571.5	556.5	562.0	566.7	572.2	577.0	582.5	587.2
TATAMOTORS 454.2 447.1 450.2 452.2 455.3 457.3 460.4 462.4	TATAMOTORS	454.2	447.1	450.2	452.2	455.3	457.3	460.4	462.4
TATAMTRDVR 272.2 265.7 268.4 270.3 272.9 274.8 277.5 279.4	TATAMTRDVR	272.2	265.7	268.4	270.3	272.9	274.8	277.5	279.4
TATAPOWER 83.4 81.8 82.4 82.9 83.5 84.0 84.6 85.1	TATAPOWER	83.4	81.8	82.4	82.9	83.5	84.0	84.6	85.1
TATASTEEL 559.8 550.0 553.6 556.7 560.2 563.3 566.9 570.0	TATASTEEL	559.8	550.0	553.6	556.7	560.2	563.3	566.9	570.0
TCS 2395.5 2337.8 2360.0 2377.7 2399.9 2417.6 2439.8 2457.5	TCS	2395.5	2337.8	2360.0	2377.7	2399.9	2417.6	2439.8	2457.5
TECHM 391.9 379.1 384.2 388.0 393.1 396.9 402.0 405.8	TECHM	391.9	379.1	384.2	388.0	393.1	396.9	402.0	405.8
ULTRACEMCO 4347.8 4074.3 4138.7 4243.2 4307.6 4412.1 4476.5 4581.0	ULTRACEMCO	4347.8	4074.3	4138.7	4243.2	4307.6	4412.1	4476.5	4581.0
VEDL 269.5 257.8 260.4 264.9 267.5 272.0 274.6 279.1	VEDL	269.5	257.8	260.4	264.9	267.5	272.0	274.6	279.1
WIPRO 266.9 253.5 259.0 262.9 268.5 272.4 277.9 281.8	WIPRO	266.9	253.5	259.0	262.9	268.5	272.4	277.9	281.8
YESBANK 1547.5 1504.1 1523.8 1535.6 1555.3 1567.1 1586.8 1598.6		1547.5	1504.1	1523.8	1535.6		1567.1	1586.8	1598.6
ZEEL 524.3 502.9 507.5 515.9 520.4 528.8 533.4 541.8									



Technical Research Desk Tel: +91 22 61596173

Institutional Sales Desk Tel: +91 22 61596403/04/05

Disclaimer Appendix

Analyst s holding in the Stock: Nil

Analyst s Certification:

We analysts and the authors of this report, hereby certify that all of the views expressed in this research report accurately reflect our personal views about any and all of the subject issuer s or securities. We also certify that no part of our compensation was, is, or will be directly or indirectly related to the specific recommendation s or view s in this report. Analysts aren't registered as research analysts by FINRA and might not be an associated person of the BP Equities Pvt. Ltd. Institutional Equities.

General Disclaimer

This report has been prepared by the research department of BP EQUITIES Pvt. Ltd, is for information purposes only. This report is not construed as an offer to sell or the solicitation of an offer to buy or sell any security in any jurisdiction where such an offer or solicitation would be illegal.

BP EQUITIES Pvt. Ltd have exercised due diligence in checking the correctness and authenticity of the information contained herein, so far as it relates to current and historical information, but do not guarantee its accuracy or completeness. The opinions expressed are our current opinions as of the date appearing in the material and may be subject to change from time to time. Prospective investors are cautioned that any forward looking statement are not predictions and are subject to change without prior notice.

Recipients of this material should rely on their own investigations and take their own professional advice. BP EQUITIES Pvt. Ltd or any of its affiliates or employees shall not be in any way responsible for any loss or damage that may arise to any person from any inadvertent error in the information contained in this report. BP EQUITIES Pvt. Ltd. or any of its affiliates or employees do not provide, at any time, any express or implied warranty of any kind, regarding any matter pertaining to this report, including without limitation the implied warranties of merchantability, fitness for a particular purpose, and non-infringement. The recipients of this report should rely on their own investigations.

BP EQUITIES Pvt. Ltd and/or its affiliates and/or employees may have interests/ positions, financial or otherwise in the securities mentioned in this report. Opinions expressed are our current opinions as of the date appearing on this material only. While we endeavor to update on a reasonable basis the information discussed in this material, there may be regulatory, compliance, or other reasons that prevent us from doing so.

This report is not directed to or intended for display, downloading, printing, reproducing or for distribution to or use by any person in any locality, state and country or other jurisdiction where such distribution, publication or use would be contrary to the law or regulation or would subject to BP EQUITIES Pvt. Ltd or any of its affiliates to any registration or licensing requirement within such jurisdiction.

Corporate Office:

4th floor,
Rustom Bldg,
29, Veer Nariman Road, Fort,
Mumbai-400001
Phone- +91 22 6159 6464
Fax-+91 22 6159 6160
Website- www.bpwealth.com

Registered Office:

24/26, 1st Floor, Cama Building, Dalal street, Fort, Mumbai-400001

BP Equities Pvt. Ltd.

CIN No: U67120MH1997PTC107392