

April 16, 2024

Daily Currency & Commodities Outlook

Daily Recommendations						
Commodity/Index	Expiry	Action	Entry	Target	Stop Loss	Time Frame
Crude Oil	May	Buy	7070-7080	7220	6990	Intraday

Research Analysts

Jay Thakkar jay.thakkar@icicisecurities.com Raj Deepak Singh rajdeepak.singh@icicisecurities.com

Saif Mukadam saif.mukadam@icicisecurities.com Anup Sahu anup.sahu@icicisecurities.com

Daily Snapshot



News and Developments

- Spot Gold prices recovered from its earlier losses and closed moderately higher on increased safe haven buying. Earlier prices moved lower amid increasing hopes of de-escalation in the Iran-Israel conflict. Further strong dollar and higher treasury yields also checked its gains.
- Dollar index extended its up move and rally above the 106 mark after US retail sales rose more than expected last month. US retail sales last month rose by 0.7% in March against market expectation of 0.4% rise, suggesting strong growth in the US.
- Yields on benchmark US 10-year treasury hit its highest level since November amid diminishing prospects of rate cut in June. Hotter than expected retail sales numbers pushed the 10 year yields to 4.62% and 2-year treasury yield to 4.93%.
- Crude oil prices traded lower today amid hopes of de-escalation in the Iran-Israel conflict. Further, rally in the US dollar index to a 5month high also weighed on the oil prices.
- Copper prices rose more than 1% amid supply concerns and expectation of fresh round of stimulus in China. Further, rise in import of unwrought copper in March by 16% also supported the metal to trade higher.
- Aluminium prices hit 22-month high on Monday after US and UK banned the LME and CME from accepting new Russian production of the metal.
- Natural gas prices lost more than 4% amid forecast of lower demand as gas flow to the seven major US LNG export plants declined to 12.3 bcfd so far in April against 13.1 bcfd in March.

Price Performance				
Commodity	LTP (₹)	Change	LTP (\$)	Change
Gold	72277	0.60%	2383.34	1.66%
Silver	83851	1.25%	28.87	3.57%
Copper	831.3	1.31%	9576.00	1.25%
Aluminium	232.5	2.65%	2555.00	2.45%
Zinc	244.8	-0.59%	2774.50	-1.91%
Lead	188.6	0.37%	2185.00	0.39%
WTI Crude Oil	7115	-1.00%	85.41	-0.29%
US Nat Gas	141.3	-4.85%	1.69	-4.46%

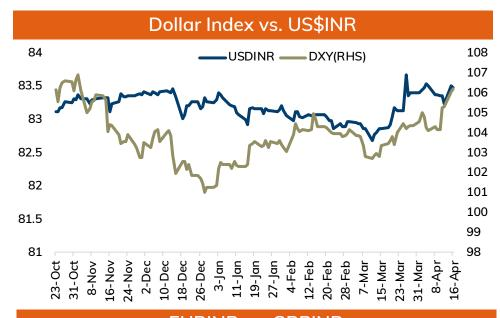
Domestic Currencies						
Futures	Close	% Change	Open Interest	Change in OI	Volume	Change in Vol
USDINR (26th Apr)	83.47	-0.04%	2458120	1431	520585	-39861
EURINR (26th Apr)	89.05	-0.01%	35504	-3482	11041	-25134
GBPINR (26th Apr)	104.32	0.13%	44208	-2127	8747	-32854

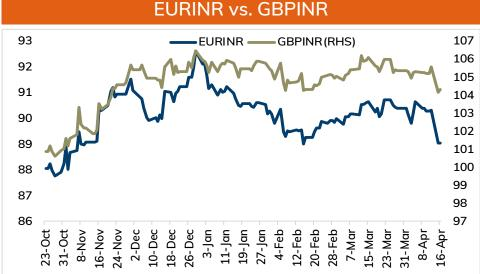
Daily Strategy Follow ap						
Commodity/Index	Expiry	Action	Entry	Target	Stoploss	Comment
Copper	April	Buy	823-824	836	816	Profit Booked

Daily Strategy Follow-up

Currency Outlook







Rupee Outlook

- Rupee ended on a negative note yesterday falling to its weakest level on record on strong dollar and escalating tension in Middle East
- Rupee is likely to depreciate today due to strong dollar and rise in US treasury yields. Dollar and Yields are moving north as stronger than expected retail sales data from US reinforced expectations that US Federal Reserve could delay its first interest rate cut this year. Market now expects first rate cut to happen in September and also expect central bank to make fewer cuts than previously estimated. Moreover, rupee may slip on risk aversion in the global markets and surge in crude oil prices amid escalating tension in Middle East. Additionally, investors will remain vigilant ahead of US Fed Chair Powell speech to get fresh cues on rate trajectory. USDINR April likely to hold the support near 83.38 (10-Day EMA) and rise towards 83.58 level.

Euro and Pound Outlook

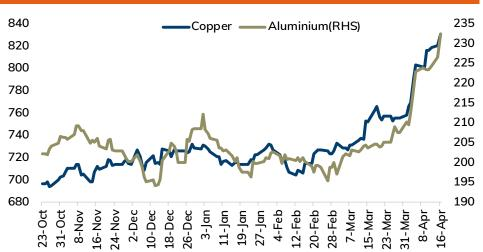
- Euro slipped by 0.13% yesterday and posted 5-month low amid strong dollar and pessimistic global market sentiments. Further, euro slipped as several ECB policymakers expressed their support for interest rate cut in June. For today, EURUSD is likely to slip further towards 1.0570 level as long as it trades below 1.0660 levels amid firm dollar, risk aversion in the global markets and divergence in monetary policy. Meanwhile, expectation of improved economic data from euro zone may prevent sharp fall in single currency. EURINR April is likely to move further south towards 88.60 levels as long as it trades below 89.15 levels
- Pound is expected to slip towards 1.2370 levels as long as it trades below 1.2450 levels amid strong dollar. Further, investors will remain cautious ahead of labor data to determine how soon BoE will cut interest rates. Additionally, market is also watching commentary from BoE officials. GBPINR April is likely to slip further towards 103.60 level as long as it stays below 104.35 level

Metal's Outlook









Bullion Outlook

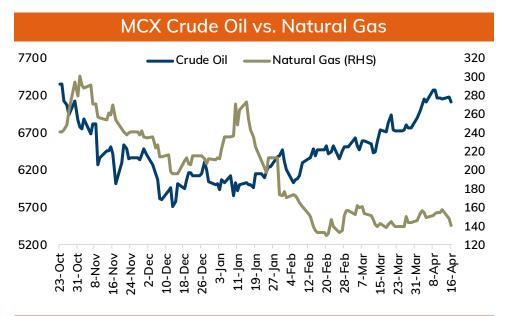
- Spot gold is expected to hold its gains and trade with the positive bias amid safe haven buying. Now, investors await response from Israel on Iran attacks. Any retaliatory action from Israel on Iran could support the bullions and push prices beyond the \$2400 mark. Meanwhile, expectation of improved economic numbers from US could check its upside. Further, focus will also remain on the Fed Chair Powell's speech which could give more clarity on the timing of first rate cut.
- MCX Gold June is likely to rise further towards 73,000 level as long as it stays above the 5 day SMA support at 71,600 level. A move above 73,200 level it may push the price towards 73,600 level. On the contrary, close below 71,600 level it may correct towards its immediate support of 71000 level.
- MCX Silver May is expected to rise towards 84,500 level as long as it sustains above 82,800 level. Supply concerns would provide strength to the precious metal.

Base Metal Outlook

- Copper prices are expected to trade with positive bias amid tightness in the physical market and lower exchange inventory in China. Worries about supply disruption after the recent sanction on Russian supplies of copper and aluminum would support the base metals to hold their gains. Additionally, China's economy grew faster than expected in the first quarter of 2024. GDP in Jan-Mar period grew 5.3% compared to year ago.
- MCX Copper is expected to find the floor near 5 day SMA at 822 and move north towards 836. A break above 836 would open doors for 844 levels.
- Aluminum is expected to hold the support at 226 and move higher towards 236. Only close below 226 it would turn weaker towards 221 mark.

Energy Outlook





Daily Commodity Pivot Levels						
Commodity	S2	S1	Pivot	R1	R2	
Gold	70782	71529	71948	72695	73114	
Silver	82332	83091	83558	84317	84784	
Copper	814.4	822.9	828.6	837.0	842.7	
Aluminium	225.9	229.2	233.7	237.0	241.5	
Zinc	234.6	239.7	244.5	249.5	254.3	
Lead	186.3	187.5	188.3	189.4	190.2	
Crude Oil	6966	7041	7103	7178	7240	
Nat Gas	136	138	144	147	152	

Energy Outlook

- NYMEX Crude oil is expected to trade higher amid heightened tension in the Middle East. Recent attack by Iran on Israel has caused a major threat to supply from the Middle east nations. Meanwhile, focus will shit on the retaliatory action from Israel which could lead to further escalation in the region and disrupt oil supplies from the region. Meanwhile, strong dollar and expectation of higher for longer interest rates by the Fed would limit any major upside in oil prices.
- MCX Crude oil is likely to rise back towards 7250 levels as long as it trades above 7000 levels. Only close below 7000, it would turn weaker.
- Natural gas is expected to remain under pressure amid higher inventory and forecast of less demand due to warm US spring temperature. MCX April futures is expected to face the hurdle near 150 and trade lower towards 136.

Daily Currency Pivot Levels					
Futures	S2	S1	Pivot	R1	R2
US\$INR (Apr)	83.36	83.41	83.45	83.50	83.54
US\$INR (May)	83.46	83.51	83.55	83.60	83.63
EURINR (Apr)	88.90	88.98	89.04	89.12	89.18
EURINR (May)	88.99	89.17	89.31	89.49	89.63
GBPINR (Apr)	103.88	104.10	104.22	104.44	104.56
GBPINR (May)	103.76	104.16	104.41	104.81	105.06
JPYINR (Apr)	53.97	54.13	54.41	54.57	54.85
JPYINR (May)	54.72	54.84	55.07	55.20	55.43

Key Parameters



Major Currency Pairs						
Currencies	Close	Pvs. Close	% Change			
DXY	106.21	106.04	0.16%			
US\$INR	83.45	83.42	0.04%			
EURUSD	1.0624	1.0643	-0.18%			
EURINR	88.92	88.93	-0.02%			
GBPUSD	1.2446	1.2452	-0.05%			
GBPINR	104.19	104.26	-0.07%			

10 year government - Global Bonds Yields					
Country	Close	Pvs. Close	Change		
India	7.178	7.179	-0.001		
US	4.601	4.522	0.0798		
Germany	2.440	2.359	0.081		
UK	4.241	4.137	0.104		
Japan	0.864	0.855	0.009		

	US Crude Stocks C	nange (Barre	is)
Release Date	Time (IST)	Actual	Forecast
10-04-2024	8:00 PM	5.8M	0.9M
03-04-2024	8:00 PM	3.2M	-0.3M
27-03-2024	8:00 PM	3.2M	-0.7M
20-03-2024	8:00 PM	-2.0M.	-0.9M
13-03-2024	8:00 PM	-1.5M	0.9M
06-03-2024	9:00 PM	1.4M	2.4M
28-02-2024	9:00 PM	4.2M	3.1M

z warenouse su	ocks (Tonnes)	
Current Stock	Change in Stock	% Change
123475	-950	-0.76%
521600	-1500	-0.29%
258475	0	0.00%
271525	0	0.00%
75534	18	0.02%
	Current Stock 123475 521600 258475 271525	123475 -950 521600 -1500 258475 0 271525 0

Economic Calendar



Date & Time (IST)	Country	Data & Events	Actual	Expected	Previous	Impact
Monday, April 15, 2024						
2:30 PM	Europe	Industrial Production m/m	0.80%	0.80%	-3.20%	Medium
6:00 PM	US	Retail Sales m/m	0.70%	0.40%	0.60%	High
6:00 PM	US	Empire State Manufacturing Index	-14.3	-5.2	-20.9	High
Tuesday, April 16, 2024						
7:30 AM	China	Industrial Production y/y	4.50%	6.00%	7.00%	High
7:30 AM	China	GDP q/y	5.30%	4.80%	5.20%	Medium
11:30 AM	UK	Claimant Count Change		17.2k	16.8k	High
11:30 AM	UK	Average Earnings Index 3m/y		5.50%	5.60%	Medium
6:00 PM	US	Building Permits		1.51M	1.52M	Medium
6:00 PM	US	Industrial Production m/m		0.40%	0.10%	Medium
10:45 PM	US	Fed Chair Powell Speaks		-	-	High
Wednesday, April 17, 2024						
11:30 AM	UK	CPI y/y		3.10%	3.40%	High
2:30 PM	Europe	Final CPI y/y		2.40%	2.40%	Medium
8:00 PM	US	Crude Oil Inventories		-	5.8M	Medium
9:30 PM	UK	BOE Gov Bailey Speaks		-	-	High
Thursday, April 18, 2024						
6:00 PM	US	Unemployment Claims		214k	211k	Medium
7:30 PM	US	Existing Home Sales		4.20M	4.38M	Medium
Friday, April 19, 2024						
11:30 AM	UK	Retail Sales m/m		0.30%	0.00%	High





Pankaj Pandey Head – Research pankaj.pandey@icicisecurities.com

ICICI Direct Research Desk,

ICICI Securities Limited,

Third Floor, Brillanto House,

Road No 13, MIDC,

Andheri (East)

Mumbai – 400 093

research@icicidirect.com

8

Disclaimer



I/We, Jay Thakkar MBA (Finance), Raj Deepak Singh BE, MBA (Finance), Saif Mukadam BSc, MMS (Finance), Anup Sahu BSc, MBA (Finance) Research Analysts, authors and the names subscribed to this report, hereby certify that all of the views expressed in this research report accurately reflect our views about the subject issuer(s) or view(s) in this report, the also certify that no part of our compensation was, is, or will be directly or indirectly or indirectly related to the specific recommendation(s) or view(s) in this report have above mentioned and view or traceived any compensation from the componies mentioned in the report in the preceding twelve months and do not serve an officer, director or employee of the componies mentioned in the report in the

Terms & conditions and other disclosures:

ICICI Securities Limited (ICICI Securities) is a full-service, integrated investment banking and is, inter alia, engaged in the business of stock brokering and distribution of financial products.

ICICI Securities is Sebi registered stock broker, merchant banker, investment adviser, portfolio manager and Research Analyst. ICICI Securities is registered with Insurance Regulatory Development Authority of India Limited (IRDAI) as a composite corporate agent and with PFRDA as a Point of Presence. ICICI Securities Limited Research Analyst SEBI Registration Number – INH000000990. ICICI Securities Limited SEBI Registration is INZ000183631 for stock broker. Registered Office Address: ICICI Venture House, Appasaheb Marathe Marg, Prabhadevi, Mumbai – 400 025. CIN: L67120MH1995PLC086241, Tel: (91 22) 6807 7100. ICICI Securities is a subsidiary of ICICI Bank which is India's largest private sector bank and has its various subsidiaries engaged in businesses of housing finance, asset management. Iffe insurance, general insurance, energl insurance, energl insurance.

Investments in securities market are subject to market risks. Read all the related documents carefully before investing.

Registration granted by Sebi and certification from NISM in no way guarantee performance of the intermediary or provide any assurance of returns to investors. None of the research recommendations promise or guarantee any assured, minimum or risk-free return to the investors.

Name of the Compliance officer (Research Analyst): Mr. Atul Agrawal
Contact number: 022-40701000 E-mail Address: complianceofficer@icicisecurities.com

For any queries or grievances: Mr. Prabodh Avadhoot Email address: headservicequality@icicidirect.com Contact Number: 18601231122

ICICI Securities is one of the leading merchant bankers/ underwriters of securities and participate in virtually all securities trading markets in India. We and our associates might have investment banking and other business relationship with a significant percentage of companies covered by our Investment Research Department. ICICI Securities and its analysts, persons reporting to analysts and their relatives are generally prohibited from maintaining a financial interest in the securities or derivatives of any companies that the analysts cover.

Recommendation in reports based on technical and derivative analysis centre on studying charts of a stock's price movement, outstanding positions, trading volume etc as opposed to focusing on a company's fundamentals and, as such, may not match with the recommendation in fundamental reports. Investors may visit icicidirect.com to view the Fundamental and Technical Research Reports.

Our proprietary trading and investment businesses may make investment decisions that are inconsistent with the recommendations expressed herein.

The information and opinions in this report have been prepared by ICICI Securities and are subject to change without any notice. The report and information contained herein is strictly confidential and meant solely for the selected recipient and may not be altered in any way, transmitted to, copied or distributed, in part or in whole, to any other person or to the media or reproduced in any form, without prior written consent of ICICI Securities. While we would endeavour to update the information herein on a reasonable basis, ICICI Securities is under no obligation to update or keep the information current. Also, there may be regulatory, compliance or other reasons that may prevent ICICI Securities from doing so. Non-rated securities indicate that rating on a particular security has been suspended temporarily and such suspension is in compliance with applicable regulations and/or ICICI Securities policies, in circumstances where ICICI Securities might be acting in an advisory capacity to this company, or in certain other circumstances.

This report is based on information obtained from public sources and sources believed to be reliable, but no independent verification has been made nor is its accuracy or completeness guaranteed. This report and information herein is solely for informational purpose and shall not be used or considered as an offer document or solicitation of offer to buy or sell or subscribe for securities or other financial instruments. Though disseminated to all the customers simultaneously, not all customers may receive this report as a seme time. ICICI Securities will not treat recipients as customers by virtue of their receiving this report. Nothing in this report constitutes investment, legal, accounting and tax advice or a representation that any investments or strategy is suitable or propriate to your specific circumstances. The securities discussed and opinions expressed in this report may not be suitable for all investors, who must make their own investment deicisions, based on their own investment objectives, financial positions and needs of specific recipient. This may not be taken in substitution for the exercise of independent judgment by any recipient. The recipient should independently evaluate the investment risks. The value and return on investment may vary because of changes in interest rates, foreign exchange rates or any other reason. ICICI Securities accepts no liabilities whatsoever for any loss or damage of any kind arising out of the use of this report. Past performance is not necessarily a guide to future performance. Investors are advised to see Risk Disclosure Document to understand the risks associated before investing in the securities markets. Actual results may differ materially from those set forth in projections. Forward-looking statements are not predictions and may be subject to change without notice.

ICICI Securities or its associates might have managed or co-managed public offering of securities for the subject company or might have been mandated by the subject company for any other assignment in the past twelve months.

ICICI Securities or its associates might have received any compensation from the companies mentioned in the report during the period preceding twelve months from the date of this report for services in respect of managing or co-managing public offerings, corporate finance, investment banking or merchant banking, brokerage services or other advisory service in a merger or specific transaction.

ICICI Securities or its associates might have received any compensation for products or services other than investment banking or merchant banking or brokerage services from the companies mentioned in the report in the past twelve months.

ICICI Securities encourages independence in research report preparation and strives to minimize conflict in preparation of research report. ICICI Securities or its analysts did not receive any compensation or other benefits from the companies mentioned in the report or third party in connection with preparation of the research report. Accordingly, neither ICICI Securities nor Research Analysts and their relatives have any material conflict of interest at the time of publication of this report.

Compensation of our Research Analysts is not based on any specific merchant banking, investment banking or brokerage service transactions.

ICICI Securities or its subsidiaries collectively or Research Analysts or their relatives do not own 1% or more of the equity securities of the Company mentioned in the report as of the last day of the month preceding the publication of the research report.

Disclaimer



Since associates of ICICI Securities and ICICI Securities as an entity are engaged in various financial service businesses, they might have financial interests or actual/ beneficial ownership of one percent or more or other material conflict of interest in various companies including the subject company/companies mentioned in this report.

ICICI Securities may have issued other reports that are inconsistent with and reach different conclusion from the information presented in this report.

Neither the Research Analysts nor ICICI Securities have been engaged in market making activity for the companies mentioned in the report.

We submit that no material disciplinary action has been taken on ICICI Securities by any Regulatory Authority impacting Equity Research Analysis activities.

This report is not directed or intended for distribution to, or use by, any person or entity who is a citizen or resident of or located in any locality, state, country or other jurisdiction, where such distribution, publication, availability or use would be contrary to law, regulation or which would subject ICICI Securities and affiliates to any registration or licensing requirement within such jurisdiction. The securities described herein may or may not be eligible for sale in all jurisdictions or to certain category of investors. Persons in whose possession this document may come are required to inform themselves of and to observe such restriction.