Derivatives Daily



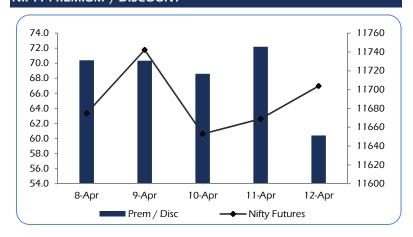
15-Apr-19

Date	Date Nifty Spot Nifty Future I		Pre/	Nifty Future	Nifty Future	PCR	VIX	Most Active	Most Active		Nifty
			Dis Curr. exp		Total OI (OI)			Call	Put	P/E	P/B
12-Apr	11643	11,704	60.40	1,50,75,675	1,67,70,825	1.24	21.00	12000	11500	29.06	3.72
11-Apr	11597	11,669	72.20	1,53,15,675	1,69,45,275	1.18	20.96	11800	11500	28.94	3.70
Chg	0.40%	0.30%		-1.57%	-1.03%		0.19%				

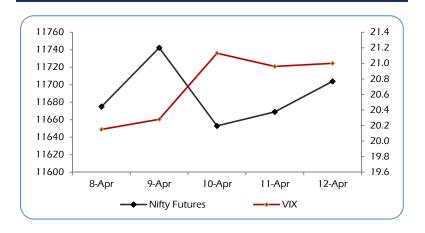
Nifty Options Data is for the expiry 25-Apr-19



NIFTY PREMIUM / DISCOUNT



CNX NIFTY vs INDIA VIX



MARKET OVERVIEW

India Volatility Index (VIX), a gauge for market's short term expectation of volatility increased by 0.19% and reached 21.00.

Nifty April 2019 futures closed at 11703.85 on Friday, at a premium of 60.40 points over spot closing of 11643.45.

Nifty May 2019 futures ended at 11765.50, at a premium of 122.05 points over spot closing.

Nifty April futures saw a contraction of 0.24 million (mn) units, taking the total outstanding open interest (OI) to 15.08 mn units.

The Nifty Put Call Ratio (PCR) finally stood at 1.24 for April month contract.

The top five scrips with highest PCR on OI were Shree Cement (1.50), Bosch (1.48), Bajaj Finserv (1.14), ICICI Prudential Life Insurance (1.08) and Maruti Suzuki (1.39).

From the most active contracts, Reliance Industries April 2019 futures traded at a premium of 12.50 points at 1352.50 compared with spot closing of 1340.00. The numbers of contracts traded were 28,792.

ITC April 2019 futures traded at a premium of 0.05 points at 307.45 compared with spot closing of 307.40. The numbers of contracts traded were 17,516.

Maruti Suzuki India April 2019 futures traded at a premium of 31.60 points at 7379.60 compared with spot closing of 7348.00. The numbers of contracts traded were 16,882.

Tata Motors April 2019 futures traded at a premium of 1.05 points at 216.65 compared with spot closing of 215.60. The numbers of contracts traded were 16,720.

Tata Consultancy Services April 2019 futures traded at a premium of 13.80 points at 2026.85 compared with spot closing of 2013.05. The numbers of contracts traded were 16,366.

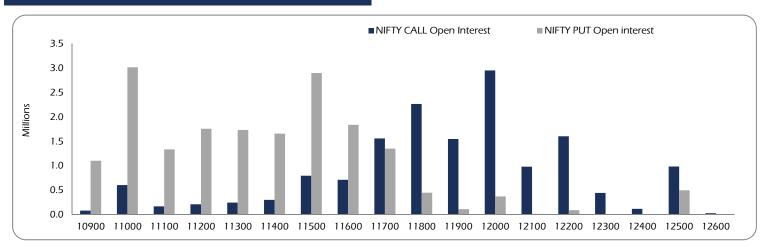


Nifty C	all Options					
Strike	Nifty Call OI	Chg in Ol	Curr.	Prev.	LTP	Net
Strike	Wiity Call Of	Crigiii Oi	IV	IV		Chg
11400	3,02,325	-13950	13.0		325.1	24.3
11500	7,96,500	-21900	12.4		240.9	22.2
11600	7,13,100	-38700	12.0		168.4	17.0
11700	15,60,825	1650	11.5		105.8	10.3
11800	22,65,675	-91575	11.2		60.0	5.5
11900	15,48,225	-149550	10.8		30.9	2.8
12000	29,52,375	-346050	11.0		15.1	-0.7
12100	9,82,275	24450	11.4		6.7	-1.3
12200	16,05,150	-58125	12.4		4.2	-0.9
12300	4,45,800	-22950	13.5		3.0	-0.6

Nifty Pu	ıt Options					
Strike	Nifty Put OI	Chq in Ol	Curr.	Prev.	LTP	Net
Strike	Wilty Fut Of	Crig iii Oi	IV	IV		Chg -8.9 -12.5 -19.1 -23.4 -26.7 -29.9 -37.2 -22.9 -24.8
11400	16,58,475	38250	13.2		24.2	-8.9
11300	29,00,325	240750	13.9		41.0	-12.5
11400	18,39,075	75675	13.2		64.4	-19.1
11500	13,51,950	111375	12.6		102.7	-23.4
11600	4,50,900	-450	11.9		156	-26.7
11700	1,13,250	11700	11.4		226	-29.9
11800	3,72,750	-825	10.4		304	-37.2
11900	15,450	-675	9.4		400	-22.9
12000	91,650	-1050	8.2		497	-24.8
12100	900	-75	7.9		615	-43.3

Nifty Options Data is for the expiry 25-Apr-19

OPEN INTEREST – NIFTY CALL & NIFTY PUT

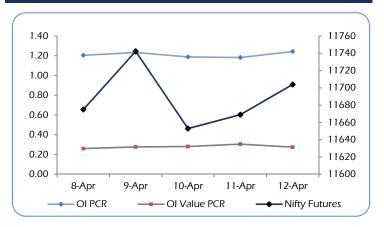


Among Nifty calls, 12,000 SP from the April month expiry was the most active call with a contraction of 0.35 million open interests.

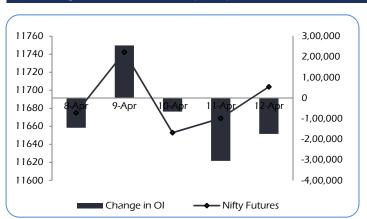
Among Nifty puts, 11,500 from the April month expiry was the most active put with an addition of 0.24 million open interests.

The maximum OI outstanding for Calls was at 12,000 SP (2.95mn) and that for Puts was at 11,000 SP (3.02mn).

OI PCR, OI Value PCR vs NIFTY FUTURES



Change in OPEN INTEREST (Total) vs NIFTY FUTURES





NIFTY OPTIONS

Nifty Bullish Call Spread											
Action	Strike	Premium	Max	Max							
			Profit	Loss							
Buy	11700	105.8	54.25	45.75							
Sell	11800	60.0	31.23	15.75							
Buy	11800	60.0	70.85	29.15							
Sell	11900	30.9									
Buy	11700	105.8	125.10	74.90							
Sell	11900	30.9	125.10	7 1.70							

	Nifty Bearish	Put Spread			
	Action	Strike	Premium	Max	Max
				Profit	Loss
-	Buy	11800	156	46.30	53.70
	Sell	11700	103	10.50	33.70
	Buy	11700	103	61.75	38.25
	Sell	11600	64		
-	Buy	11800	156	108.05	91.95
	Sell	11600	64	100.00	71.75

Note: Above spread are provided for information purposes.

STOCK OPTIONS

Most Active	Calls				
Scrip	Strike Price	Price	Spot	Turnover (Rs Crs.)	Expiry
TCS	2100	21.85	2015	438	25-Apr-19
MARUTI	7500	80.40	7343	374	25-Apr-19
RELIANCE	1360	24.65	1343	422	25-Apr-19
RELIANCE	1400	11.60	1343	404	25-Apr-19
RELIANCE	1420	7.25	1343	365	25-Apr-19

Most Active	Most Active Puts										
Scrip	Strike Price	Price	Spot	Turnover (Rs Crs.)	Expiry						
RELIANCE	1340	24.80	1343	360	25-Apr-19						
TCS	2000	35.00	2015	261	25-Apr-19						
TCS	1900	9.00	2015	203	25-Apr-19						
RELIANCE	1320	16.70	1343	229	25-Apr-19						
RELIANCE	1300	10.60	1343	222	25-Apr-19						

STOCK FUTURES

LONG BUILDU	P (Price ri	se OI rise)			
Stock	CMP	Price Chg	Ol Chg	(NSE+BSE) %Delivery	Recovery
SUZLON	7	7.5%	5.7%	37%	7%
ADANIPOWER	53	5.5%	7.1%	17%	6%
TVSMOTOR	500	3.3%	0.5%	22%	3%
ITC	306	3.2%	6.2%	45%	3%
LUPIN	833	2.9%	1.0%	30%	3%

SHORT BUILD	SHORT BUILDUP (Price fall OI rise)										
Stock	CMP	Price	OI +	(Fall from						
		chg	chg ,	%Delivery	High						
IOC	155	-1.6%	1.3%	49%	3%						
COLPAL	1212	-1.5%	5.6%	64%	2%						
HAVELLS	743	-1.4%	5.2%	43%	1%						
MCDOWELL-N	547	-1.3%	0.5%	43%	2%						
HEXAWARE	338	-1.3%	7.1%	35%	2%						

SHORT UNWI	NDING (F	Price rise C	OI fall)		
Stock	CMP	Price Chg	Ol Chg	(NSE+BSE) %Delivery	Recovery
PCJEWELLER	112	16.6%	-13.0%	9%	17%
TV18BRDCST	39	9.3%	-0.3%	19%	10%
INFIBEAM	47	4.7%	-7.2%	13%	6%
BHEL	78	4.5%	-12.3%	44%	4%
JISLJALEOS	58	4.4%	-1.6%	33%	4%

LONG UNWI	NDING (F	Price fall O			
Stock	CMP	Price	OI (NSE+BSE)		Fall from
		chg	chg (%Delivery	High
GSFC	104	-2.0%	-2.5%	34%	2%
CGPOWER	39	-2.0%	-1.5%	19%	3%
IBULHSGFIN	830	-1.9%	-0.6%	12%	3%
RPOWER	10	-1.6%	-0.5%	31%	2%
PVR	1696	-1.3%	-1.2%	31%	1%

Long positions were witnessed in stocks like SUZLON & ADANIPOWER

Short positions were witnessed in stocks like IOC & COLPAL



30%

FII's ACTIVITY	II DEMI	111723						NSE DERIVATI	VES FORME	VEN		
12-Apr-19	Buy	Sell	Net	OI	%	OI	%	Rs. Crs	12-Apr	11-Apr	%	FII's
Rs. Crs				Value	Chg	Contracts	Chg				Chg	Contributio
INDEX FUTURES	1,992	2,428	-436	18,252	1.0%	2,28,582	0.9%	INDEX FUTURES	15,286	15,456	-1%	29%
INDEX OPTIONS	1,07,258	1,06,199	1060	69,323	2.9%	8,72,713	2.5%	INDEX OPTIONS	4,82,484	19,01,557	-75%	44%
TOTAL INDEX	1,09,250	1,08,627	624					TOTAL INDEX	4,97,771	19,17,012	-74%	
STOCK FUTURES	10,259	10,673	-414	88,904	0.1%	13,74,602	-0.3%	STOCK FUTURES	42,670	40,342	6%	49%
STOCK OPTIONS	5,904	6,106	-202	7,365	3.6%	1,16,049	2.5%	STOCK OPTIONS	42,211	37,642	12%	28%
TOTAL STOCKS	16,163	16,779	-616					TOTAL STOCKS	84,881	77,983	9%	

DISCLAIMERS AND DISCLOSURES

LKP Sec. Itd. (CIN-L67120MH1994PLC080039, www. Lkpsec.com) and its affiliates are a full-fledged, brokerage and financing group. LKP was established in 1992 and is one of India's leading brokerage and distribution house. LKP is a corporate trading member of Bombay Stock Exchange Limited (BSE), National Stock Exchange of India Limited(NSE), MCX Stock Exchange Limited (MCX-SX).LKP along with its subsidiaries offers the most comprehensive avenues for investments and is engaged in the businesses including stock broking (Institutional and retail), merchant banking, commodity broking, depository participant, insurance broking and services rendered in connection with distribution of primary market issues and financial products like mutual funds etc.

FIIs contribution to the total Derivatives turnover

LKP hereby declares that it has not defaulted with any stock exchange nor its activities were suspended by any stock exchange with whom it is registered in last five years. However, SEBI and Stock Exchanges have conducted the routine inspection and based on their observations have issued advice letters or levied minor penalty on LKP for certain operational deviations in ordinary/routine course of business. LKP has not been debarred from doing business by any Stock Exchange / SEBI or any other authorities; nor has its certificate of registration been cancelled by SEBI at any point of time.

LKP offers research services to clients. The analyst for this report certifies that all of the views expressed in this report accurately reflect his or her personal views about the subject company or companies and its or their securities, and no part of his or her compensation was, is or will be, directly or indirectly related to specific recommendations or views expressed in this report.

Other disclosures by LKP and its Research Analyst under SEBI (Research Analyst) Regulations, 2014 with reference to the subject company(s) covered in this report:

Research Analyst or his/her relative's financial interest in the subject company. (NO)

LKP or its associates may have financial interest in the subject company.

LKP or its associates and Research Analyst or his/her relative's does not have any material conflict of interest in the subject company. The research Analyst or research entity (LKP) has not been engaged in market making activity for the subject company.

LKP or its associates may have actual/beneficial ownership of 1% or more securities of the subject company at the end of the month immediately preceding the date of publication of Research Report.

Research Analyst or his/her relatives have actual/beneficial ownership of 1% or more securities of the subject company at the end of the month immediately preceding the date of publication of Research Report: (NO)

LKP or its associates may have received any compensation including for investment banking or merchant banking or brokerage services from the subject company in the past 12 months.

LKP or its associates may have received compensation for products or services other than investment banking or merchant banking or brokerage services from the subject company in the past 12 months.

LKP or its associates may have received any compensation or other benefits from the Subject Company or third party in connection with the research report.

Subject Company may have been client of LKP or its associates during twelve months preceding the date of distribution of the research report and LKP may have co-managed public offering of securities for the subject company in the past twelve months.

Research Analyst has served as officer, director or employee of the subject company: (NO)

LKP and/or its affiliates may seek investment banking or other business from the company or companies that are the subject of this material. Our salespeople, traders, and other professionals may provide oral or written market commentary or trading strategies to our clients that reflect opinions that are contrary to the opinions expressed herein, and our proprietary trading and investing businesses may make investment decisions that may be inconsistent with the recommendations expressed herein.

In reviewing these materials, you should be aware that any or all of the foregoing, among other things, may give rise to real or potential conflicts of interest including but not limited to those stated herein. Additionally, other important information regarding our relationships with the company or companies that are the subject of this material is provided herein. This report is not directed to, or intended for distribution to or use by, any person or entity who is a citizen or resident of or located in any locality, state, country or other jurisdiction where such distribution, publication, availability or use would be contrary to law or regulation or which would subject LKP or its group companies to any registration or licensing requirement within such jurisdiction. Specifically, this document does not constitute an offer to or solicitation to any U.S. person for the purchase or sale of any financial instrument or as an official confirmation of any transaction to any U.S. person.

Unless otherwise stated, this message should not be construed as official confirmation of any transaction. No part of this document may be distributed in Canada or used by private customers in United Kingdom.

All trademarks, service marks and logos used in this report are trademarks or registered trademarks of LKP or its Group Companies. The information contained herein is not intended for publication or distribution or circulation in any manner whatsoever and any unauthorized reading, dissemination, distribution or copying of this communication is prohibited unless otherwise expressly authorized. Please ensure that you have read "Risk Disclosure Document for Capital Market and Derivatives Segments" as prescribed by Securities and Exchange Board of India before investing in Indian Securities Market. In so far as this report includes current or historic information, it is believed to be reliable, although its accuracy and completeness cannot be guaranteed.

All material presented in this report, unless specifically indicated otherwise, is under copyright to LKP. None of the material, nor its content, nor any copy of it, may be altered in any way, transmitted to, copied or distributed to any other party, without the prior express written permission of LKP

LKP Securites Ltd, 13th Floor, Raheja Center, Free Press Road, Nariman Point, Mumbai-400 021. Tel -91-22 - 66351234 Fax- 91-22-66351249. www.lkpsec.com