

# Oil & Gas

## Our previous oil & gas reports







## Iran-Israel conflict could lead to a supply crunch...

...resulting in elevated oil, refining GRMs, and spot LNG prices

- The conflict intensifies: The clash between Iran and Israel escalated significantly over the weekend, as Iran launched drone and rocket attacks on Israel. This conflict has, in turn, led to the expectation that crude oil, refining GRMs, and spot LNG prices could scale new highs in the near term. While our base case scenario remains that de-escalation efforts will likely control the crisis, in this note, we examine the implications for commodities and stocks if the crisis escalates further.
- The Strait of Hormuz (SoH) remains critical for oil, refined products, and LNG:
  About 15/6mnbopd of crude oil/refined products flow through the SoH (i.e., 15% and 8% of global crude and refined product consumption, respectively), which Iran has threatened to block. Further, we note that ~20% of the global LNG trade moves via SoH, including almost all LNG exports from Qatar and the UAE.
- Three key implications in the event of SoH blockade: 1) if Iran successfully enforces a complete or partial blockade of the SoH, we anticipate materially higher crude oil prices, refining GRM, and spot LNG prices; 2) while alternative routes do exist, they may only be able to accommodate a fraction (~7-8mnbopd of crude oil/refined products) of the volume currently passing through the SoH (~21mnbopd), and that too at elevated freight costs; 3) while investors focus on oil, we believe that spot LNG prices will witness even sharper escalation if the SoH is closed due to the absence of alternative routes.

## All about the SoH

- The SoH is a narrow sea passage between Oman and Iran. It is ~40km wide at the narrowest point, with 2km of navigable channels for incoming and outgoing ships. It is the key route through which crude oil is exported by Saudi Arabia (~6.3mnbopd), the UAE, Kuwait, Qatar, Iraq (3.3mnbopd) and Iran (1.3mnbopd).
- Oil flow via the SoH was 21mnbopd or 21% of global oil consumption in CY22. Of this, ~15mnbopd was crude oil & condensate, while ~6mnbopd was refined products.
- We further note that ~20% of global LNG trade moves through SoH, including almost all LNG exports from Qatar and the UAE. Unlike oil, for which alternative routes via the Red Sea are available, no alternative routes are available for LNG.

## Can commodity flows continue through the alternative routes?

- Both Saudi Arabia and the UAE have alternative export routes, which avoid the SoH. Saudi Arabia has the East-West pipeline with a capacity of ~7mnbopd according to the IEA. However, this pipeline opens up into the Red Sea, where traffic flow has already been disrupted due to attacks by Houthi rebels.
- The UAE has onshore oil fields linked with Fujairah export terminal with a capacity of 1.5mnbopd; however, of this, ~30-40% capacity is already being utilized as per the IEA.

Abhishek Nigam - Research Analyst (Abhishek.Nigam@MotilalOswal.com)

Aman Chowdhary - Research Analyst (Aman.Chowdhary@MotilalOswal.com)

## What is the risk to Iran's crude oil exports?

Iran currently exports around 1.5mnbopd of crude oil with China being the biggest customer. The IEA estimates that Iran's oil production would rise by 280kbopd in CY24. Should the crisis intensify, we now believe this additional supply growth could be at risk.

## Will OPEC+ step in and raise production?

- We believe the motivation for OPEC+ to raise production remains strong. In a bid to balance the oil markets, OPEC's supply has been declining. The supply dropped by more than 1.5mnbopd to 41.7mnbopd in Mar'24 from 43.2mnbopd in Sep'23.
- However, OPEC+ has been losing market share. We note that in Mar'24, the IEA raised its global oil supply guidance by 0.8mnbopd to 102.9mnbopd, even as it adjusted the production guidance of OPEC+ downwards.
- According to the EIA's Apr'24 update, the US oil production is set to rise to 13.2/13.7mnbopd in CY24/25 from 12.9mnbopd in CY23. In key markets, such as India, the US has been gaining market share at the expense of other producers.
- The IEA forecasts non-OPEC production growth at 1.6mnbopd in CY24. This is almost in line with the EIA's production growth guidance of 1.5mnbopd from mainly the US, Canada, Guyana and Brazil. As such, we believe OPEC+ could feel the pressure to gain market share and use this opportunity to end the current production curbs.

## Which importer countries are the most dependent on product flow via SoH?

- The IEA estimates that ~80% of crude oil exported via the SoH route flows through to Asia with China, India, and Japan being the top destinations.
- About 80% of LNG being transported via the SoH is intended for Asian markets, and an estimated 25% of all of Asia's LNG imports in CY23 were delivered via the SoH route.
- In CY23, China, India, and Korea were the top LNG import markets, which were dependent on LNG trade flows via the SoH.

## Headwinds for OMCs/CGDs; outlook mixed for GAIL

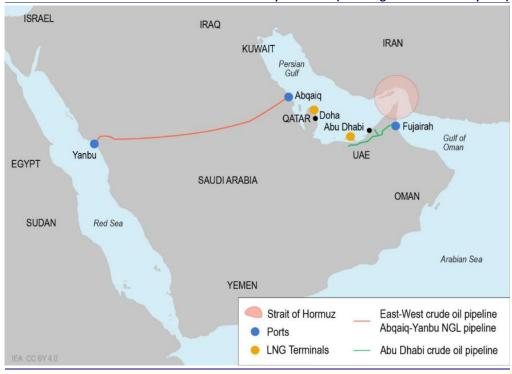
- Overall, we see elevated crude/refined product prices as negative for integrated margins of oil marketing companies (HPCL>BPCL>IOCL). Every INR1 change in gross marketing margin impacts consolidated EBITDA of HPCL/BPCL/IOCL by 25%/22%/23% for FY25.
- High spot LNG prices could potentially dent the volume and margin outlook for gas utilities (GAIL/ PLNG) and the CGD sector (GUJGA, IGL, MAHGL) respectively.
- RELIANCE could be a beneficiary of elevated GRMs, while high crude prices bring limited earnings surprises for ONGC and OINL, given their net realization remains capped at ~USD75/bbl.

**Exhibit 1: Valuation snapshot** 

Company	Reco	TP	TP EPS		PS (INR)		P/E (x)		P/BV (x)		EV/EBITDA (x)			ROE (%)			
		(INR)	FY24E	FY25E	FY26E	FY24E	FY25E	FY26E	FY24E	FY25E	FY26E	FY24E	FY25E	FY26E	FY24E	FY25E	FY26E
Aegis Logistics	Neutral	430	14.8	16.0	17.2	32.6	30.0	27.9	4.4	4.0	3.6	18.7	16.9	15.7	14.0	13.9	13.6
BPCL	Neutral	620	144.3	74.5	75.3	4.2	8.1	8.0	1.8	1.6	1.5	3.9	6.6	6.1	49.2	21.2	19.2
Castrol India	Buy	230	8.7	9.7	10.4	25.6	23.0	21.4	10.4	9.8	9.2	17.1	15.8	14.6	43.1	43.8	44.3
GAIL (India)	Buy	214	14.2	13.1	16.6	14.1	15.4	12.1	1.9	1.8	1.6	11.3	12.2	9.6	15.9	13.2	15.2
Gujarat Gas	Buy	675	14.5	21.9	24.8	38.6	25.6	22.6	5.0	4.4	3.9	21.7	15.4	13.8	13.6	18.4	18.3
Guj.St.Petronet	Buy	450	23.0	19.0	20.0	16.4	19.8	18.8	2.1	1.9	1.8	13.8	13.6	12.6	13.3	10.2	10.0
HPCL	Buy	590	105.7	79.5	80.0	4.5	6.0	6.0	1.6	1.3	1.1	5.4	6.5	6.3	39.8	23.9	20.5
IOCL	Buy	196	34.4	16.2	15.4	4.9	10.5	11.1	1.4	1.3	1.2	4.6	7.8	7.8	31.0	12.9	11.4
Indraprastha Gas	Sell	350	25.9	24.1	25.9	17.9	19.2	17.9	3.9	3.4	3.0	12.4	12.5	11.5	23.4	18.9	17.8
Mahanagar Gas	Buy	1,740	132.6	118.2	124.3	10.8	12.1	11.5	2.9	2.5	2.2	7.4	7.8	7.2	28.9	22.2	20.5
MRPL	Sell	180	17.5	14.2	13.8	12.6	15.7	16.1	3.2	2.8	2.4	13.4	14.7	14.6	27.9	18.9	16.1
Oil India	Buy	694	65.2	67.0	74.0	9.4	9.1	8.3	1.7	1.5	1.4	7.7	7.1	6.2	21.4	17.6	17.5
ONGC	Buy	315	37.5	43.2	47.9	7.1	6.2	5.5	1.1	1.0	0.9	4.3	3.6	3.0	16.3	16.9	16.7
Petronet LNG	Neutral	300	23.7	23.2	25.0	12.9	13.2	12.2	2.7	2.4	2.2	7.4	7.1	6.3	22.4	19.5	19.0
Reliance Inds.	Buy	3,215	100.9	118.5	138.9	29.1	24.8	21.1	2.1	2.0	1.8	14.7	12.7	10.9	8.0	8.7	9.4

Source: Companies, MOFSL

Exhibit 2: Oil flow via the SoH route was 21mnbopd in CY22 (21% of global oil consumption)



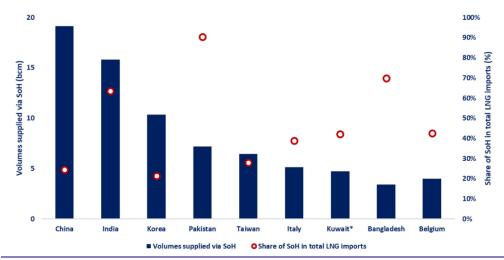
Source: IEA, MOFSL

Exhibit 3: Exports through the SoH route (mnbopd), Jan-Oct'23

Country	Crude (incl. Condensate)	Refined products	Total
Bahrain	-	0.2	0.2
Iran	1.3	0.6	1.8
Iraq	3.3	0.3	3.7
Kuwait	1.6	0.9	2.4
Qatar	0.8	0.7	1.5
Saudi Arabia	6.3	0.8	7.1
UAE	2.1	1.3	3.4
Saudi- Kuwaiti Neutral Zone	0.3	-	0.3
Total Hormuz	15.7	4.7	20.3

Source: IEA, MOFSL

Exhibit 4: Largest LNG import markets relying on SoH and the share of SoH transit in their total LNG imports (Jan-Oct'23)



\*In the case of Kuwait, non-Qatari and non-UAE imports are accounted which need to transit via SoH Source: ICIS (CY23), LNG Edge, MOFSL

Exhibit 5: Brent has surpassed the USD90/bbl mark for the first time since Oct'23

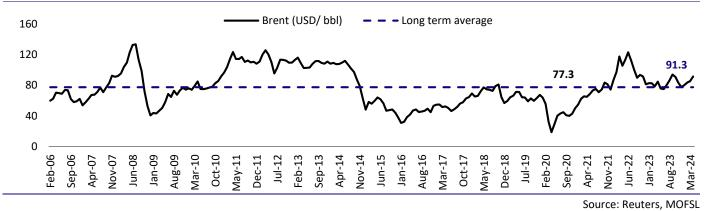
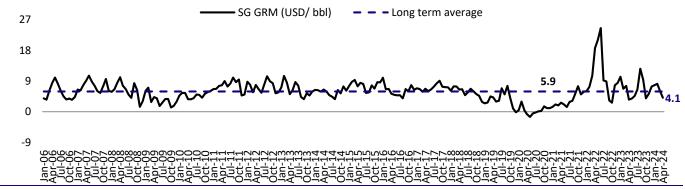
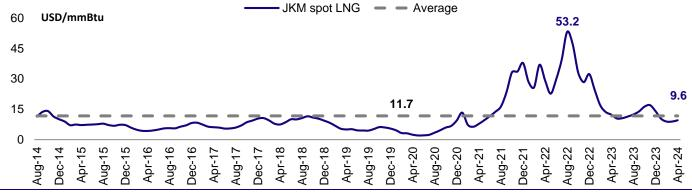


Exhibit 6: SG GRM has declined further to USD4.1/bbl in Apr'24 after averaging USD7.3/bbl in 4QFY24



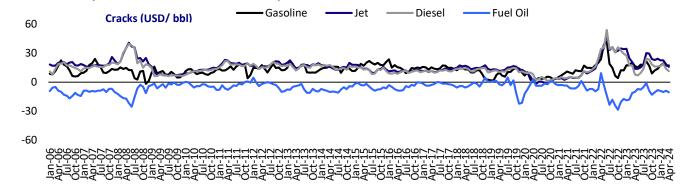
Source: Reuters, MOFSL

Exhibit 7: Spot LNG prices corrected 40% QoQ in 4QFY24, but has now increased by 2% in Apr'24 to USD9.6/mmBtu



Source: Reuters, MOFSL

Exhibit 8: Various product cracks have declined in Apr'24



Source: Reuters, MOFSL

Exhibit 9: Oil realization mostly capped for ONGC...

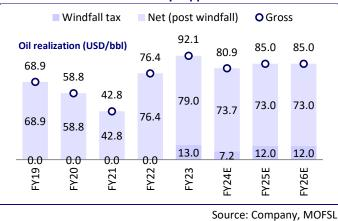
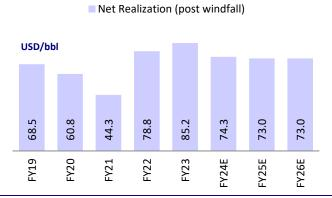


Exhibit 10: ...with not much of a difference for OINL



Source: Company, MOFSL

5

Investment in securities market are subject to market risks. Read all the related documents carefully before investing

15 April 2024

NOTES

Explanation of Investment Rating					
Investment Rating	Expected return (over 12-month)				
BUY	>=15%				
SELL	<-10%				
NEUTRAL	< - 10 % to 15%				
UNDER REVIEW	Rating may undergo a change				
NOT RATED	We have forward looking estimates for the stock but we refrain from assigning recommendation				

\*In case the recommendation given by the Research Analyst is inconsistent with the investment rating legend for a continuous period of 30 days, the Research Analyst shall be within following 30 days take appropriate measures to make the recommendation consistent with the investment rating legend.

#### Disclosures

The following Disclosures are being made in compliance with the SEBI Research Analyst Regulations 2014 (herein after referred to as the Regulations).

Motilal Oswal Financial Services Ltd. (MOFSL) is a SEBI Registered Research Analyst having registration no. INH000000412. MOFSL, the Research Entity (RE) as defined in the Regulations, is engaged in the business of providing Stock broking services, Depository participant services & distribution of various financial products. MOFSL is a listed public company, the details in respect of which are available on www.motilaloswal.com. MOFSL (erstwhile Motilal Oswal Securities Limited - MOSL) is registered with the Securities & Exchange Board of India (SEBI) and is a registered Trading Member with National Stock Exchange of India Ltd. (NSE) and Bombay Stock Exchange Limited (BSE), Multi Commodity Exchange of India Limited (MCX) and National Commodity & Derivatives Exchange Limited (NCDEX) for its stock broking activities & is Depository participant with Central Depository Services Limited (CDSL) National Securities Depository Limited (NSDL), NERL, COMRIS and CCRL and is member of Association of Mutual Funds of India (AMFI) for distribution of financial products and Insurance Regulatory & Development Authority of India (IRDA) as Corporate Agent for insurance products. Details of associate entities of Motilal Oswal Financial Services Limited are available on the website at http://onlinereports.motilaloswal.com/Dormant/documents/List%20of%20Associate%20companies.pdf

MOFSL and its associate company(ies), their directors and Research Analyst and their relatives may; (a) from time to time, have a long or short position in, act as principal in, and buy or sell the securities or derivatives thereof of companies mentioned herein. (b) be engaged in any other transaction involving such securities and earn brokerage or other compensation or act as a market maker in the financial instruments of the company(ies) discussed herein or act as an advisor or lender/borrower to such company(ies) or may have any other potential conflict of interests with respect to any recommendation and other related information and opinions.; however the same shall have no bearing whatsoever on the specific recommendations made by the analyst(s), as the recommendations made by the analyst(s) are completely independent of the views of the associates of MOFSL even though there might exist an inherent conflict of interest in some of the stocks mentioned in the research report.

MOFSL and / or its affiliates do and seek to do business including investment banking with companies covered in its research reports. As a result, the recipients of this report should be aware that MOFSL may have a potential conflict of interest that may affect the objectivity of this report. Compensation of Research Analysts is not based on any specific merchant banking, investment banking or brokerage transactions. Details of pending Enquiry Proceedings Motilal Oswal Financial Services xy.motilaloswal.com/ResearchAnalyst/PublishViewLitigation.aspx

A graph of daily closing prices of securities is available at www.nseindia.com, www.bseindia.com. Research Analyst views on Subject Company may vary based on Fundamental research and Technical Research. Proprietary trading desk of MOFSL or its associates maintains arm's length distance with Research Team as all the activities are segregated from MOFSL research activity and therefore it can have an independent view with regards to Subject Company for which Research Team have expressed their views.

#### Regional Disclosures (outside India)

This report is not directed or intended for distribution to or use by any person or entity resident in a state, country or any jurisdiction, where such distribution, publication, availability or use would be contrary to law, regulation or which would subject MOFSL & its group companies to registration or licensing requirements within such jurisdictions.

## For Hong Kong:

This report is distributed in Hong Kong by Motilal Oswal capital Markets (Hong Kong) Private Limited, a licensed corporation (CE AYY-301) licensed and regulated by the Hong Kong Securities and Futures Commission (SFC) pursuant to the Securities and Futures Ordinance (Chapter 571 of the Laws of Hong Kong) "SFO". As per SEBI (Research Analyst Regulations) 2014 Motilal Oswal Securities (SEBI Reg. No. INH00000412) has an agreement with Motilal Oswal capital Markets (Hong Kong) Private Limited for distribution of research report in Hong Kong. This report is intended for distribution only to "Professional Investors" as defined in Part I of Schedule 1 to SFO. Any investment or investment activity to which this document relates is only available to professional investor and will be engaged only with professional investors." Nothing here is an offer or solicitation of these securities, products and services in any jurisdiction where their offer or sale is not qualified or exempt from registration. The Indian Analyst(s) who compile this report is/are not located in Hong Kong & are not conducting Research Analysis in Hong Kong.

## For U.S.

Motilal Oswal Financial Services Limited (MOFSL) is not a registered broker - dealer under the U.S. Securities Exchange Act of 1934, as amended (the "1934 act") and under applicable state laws in the United States. In addition MOFSL is not a registered investment adviser under the U.S. Investment Advisers Act of 1940, as amended (the "Advisers Act" and together with the 1934 Act, the "Acts), and under applicable state laws in the United States. Accordingly, in the absence of specific exemption under the Acts, any brokerage and investment services provided by MOFSL, including the products and services described herein are not available to or intended for U.S. persons. This report is intended for distribution only to "Major Institutional Investors" as defined by Rule 15a-6(b)(4) of the Exchange Act and interpretations thereof by SEC (henceforth referred to as "major institutional investors"). This document must not be acted on or relied on by persons who are not major institutional investors. Any investment or investment activity to which this document relates is only available to major institutional investors and will be engaged in only with major institutional investors. In reliance on the exemption from registration provided by Rule 15a-6 of the U.S. Securities Exchange Act of 1934, as amended (the "Exchange Act") and interpretations thereof by the U.S. Securities and Exchange Commission ("SEC") in order to conduct business with Institutional Investors based in the U.S., MOFSL has entered into a chaperoning agreement with a U.S. registered broker-dealer, Motilal Oswal Securities International Private Limited. ("MOSIPL").

Any business interaction pursuant to this report will have to be executed within the provisions of this chaperoning agreement.

The Research Analysts contributing to the report may not be registered /qualified as research analyst with FINRA. Such research analyst may not be associated persons of the U.S. registered broker-dealer, MOSIPL, and therefore, may not be subject to NASD rule 2711 and NYSE Rule 472 restrictions on communication with a subject company, public appearances and trading securities held by a research analyst account.

## For Singapore

In Singapore, this report is being distributed by Motilal Oswal Capital Markets (Singapore) Pte. Ltd. ("MOCMSPL") (UEN 2011294012), which is a holder of a capital markets services license and an exempt financial adviser in Singapore. This report is distributed solely to persons who (a) qualify as "institutional investors" as defined in section 4A(1)(c) of the Securities and Futures Act of Singapore ("SFA") or (b) are considered "accredited investors" as defined in section 2(1) of the Financial Advisers Regulations of Singapore read with section 4A(1)(a) of the SFA. Accordingly, if a recipient is neither an "institutional investor" nor an "accredited investor", they must immediately discontinue any use of this Report and inform MOCMSPL

In respect of any matter arising from or in connection with the research you could contact the following representatives of MOCMSPL. In case of grievances for any of the services rendered by MOCMSPL write to grievances@motilaloswal.com.

Rajani

Nainesh

Email: nainesh.rajani@motilaloswal.com

Contact: (+65) 8328 0276

## Specific Disclosures

- MOFSL, Research Analyst and/or his relatives does not have financial interest in the subject company, as they do not have equity holdings in the subject company.
- 2 MOFSI. Research Analyst and/or his relatives do not have actual/beneficial ownership of 1% or more securities in the subject company
- MOFSL, Research Analyst and/or his relatives have not received compensation/other benefits from the subject company in the past 12 months
- MOFSL, Research Analyst and/or his relatives do not have material conflict of interest in the subject company at the time of publication of research report
- Research Analyst has not served as director/officer/employee in the subject company
- MOFSL has not acted as a manager or co-manager of public offering of securities of the subject company in past 12 months
- MOFSL has not received compensation for investment banking/merchant banking/brokerage services from the subject company in the past 12 months
- 8 MOFSL has not received compensation for other than investment banking/merchant banking/brokerage services from the subject company in the past 12 months
- MOFSL has not received any compensation or other benefits from third party in connection with the research report
- MOFSL has not engaged in market making activity for the subject company

## The associates of MOFSL may have:

- financial interest in the subject company
- actual/beneficial ownership of 1% or more securities in the subject company at the end of the month immediately preceding the date of publication of the Research Report or date of the public appearance.
- received compensation/other benefits from the subject company in the past 12 months
- any other potential conflict of interests with respect to any recommendation and other related information and opinions.; however the same shall have no bearing whatsoever on the specific recommendations made by the analyst(s), as the recommendations made by the analyst(s) are completely independent of the views of the associates of MOFSL even though there might exist an inherent conflict of interest in some of the stocks mentioned in the research report.
- acted as a manager or co-manager of public offering of securities of the subject company in past 12 months
  - be engaged in any other transaction involving such securities and earn brokerage or other compensation or act as a market maker in the financial instruments of the company(ies) discussed herein or act as an advisor or lender/borrower to such company(ies)
- received compensation from the subject company in the past 12 months for investment banking / merchant banking / brokerage services or from other than said services.
- Served subject company as its clients during twelve months preceding the date of distribution of the research report.

Above disclosures include beneficial holdings lying in demat account of MOFSL which are opened for proprietary investments only. While calculating beneficial holdings, It does not consider demat accounts which are opened in name of MOFSL for other purposes (i.e holding client securities, collaterals, error trades etc.). MOFSL also earns DP income from clients which are not considered in above disclosures.

Analyst Certification

The views expressed in this research report accurately reflect the personal views of the analyst(s) about the subject securities or issues, and no part of the compensation of the research analyst(s) was, is, or will be directly or indirectly related to the specific recommendations and views expressed by research analyst(s) in this report.

#### **Terms & Conditions:**

This report has been prepared by MOFSL and is meant for sole use by the recipient and not for circulation. The report and information contained herein is strictly confidential and may not be altered in any way, transmitted to, copied or distributed, in part or in whole, to any other person or to the media or reproduced in any form, without prior written consent of MOFSL. The report is based on the facts, figures and information that are considered true, correct, reliable and accurate. The intent of this report is not recommendatory in nature. The information is obtained from publicly available media or other sources believed to be reliable. Such information has not been independently verified and no guaranty, representation of warranty, express or implied, is made as to its accuracy, completeness or correctness. All such information and opinions are subject to change without notice. The report is prepared solely for informational purpose and does not constitute an offer document or solicitation of offer to buy or sell or subscribe for securities or other financial instruments for the clients. Though disseminated to all the customers simultaneously, not all customers may receive this report at the same time. MOFSL will not treat recipients as customers by virtue of their receiving this report.

#### Disclaimer

The report and information contained herein is strictly confidential and meant solely for the selected recipient and may not be altered in any way, transmitted to, copied or distributed, in part or in whole, to any other person or to the media or reproduced in any form, without prior written consent. This report and information herein is solely for informational purpose and may not be used or considered as an offer document or solicitation of offer to buy or sell or subscribe for securities or other financial instruments. Nothing in this report constitutes investment, legal, accounting and tax advice or a representation that any investment or strategy is suitable or appropriate to your specific circumstances. The securities discussed and opinions expressed in this report may not be suitable for all investors, who must make their own investment decisions, based on their own investment objectives, financial positions and needs of specific recipient. This may not be taken in substitution for the exercise of independent judgment by any recipient. Each recipient of this document should make such investigations as it deems necessary to arrive at an independent evaluation of an investment in the securities of companies referred to in this document (including the merits and risks involved), and should consult its own advisors to determine the merits and risks of such an investment. The investment discussed or views expressed may not be suitable for all investors. Certain transactions -including those involving futures, options, another derivative products as well as non-investment grade securities - involve substantial risk and are not suitable for all investors. No representation or warranty, express or implied, is made as to the accuracy, completeness or fairness of the information and opinions contained in this document. The Disclosures of Interest Statement incorporated in this document is provided solely to enhance the transparency and should not be treated as endorsement of the views expressed in the report. This information is subject to change without any prior notice. The Company reserves the right to make modifications and alternations to this statement as may be required from time to time without any prior approval. MOFSL, its associates, their directors and the employees may from time to time, effect or have effected an own account transaction in, or deal as principal or agent in or for the securities mentioned in this document. They may perform or seek to perform investment banking or other services for, or solicit investment banking or other business from, any company referred to in this report. Each of these entities functions as a separate, distinct and independent of each other. The recipient should take this into account before interpreting the document. This report has been prepared on the basis of information that is already available in publicly accessible media or developed through analysis of MOFSL. The views expressed are those of the analyst, and the Company may or may not subscribe to all the views expressed therein. This document is being supplied to you solely for your information and may not be reproduced, redistributed or passed on, directly or indirectly, to any other person or published, copied, in whole or in part, for any purpose. This report is not directed or intended for distribution to, or use by, any person or entity who is a citizen or resident of or located in any locality, state, country or other jurisdiction, where such distribution, publication, availability or use would be contrary to law, regulation or which would subject MOFSL to any registration or licensing requirement within such jurisdiction. The securities described herein may or may not be eligible for sale in all jurisdictions or to certain category of investors. Persons in whose possession this document may come are required to inform themselves of and to observe such restriction. Neither the Firm, not its directors, employees, agents or representatives shall be liable for any damages whether direct or indirect, incidental, special or consequential including lost revenue or lost profits that may arise from or in connection with the use of the information. The person accessing this information specifically agrees to exempt MOFSL or any of its affiliates or employees from, any and all responsibility/liability arising from such misuse and agrees not to hold MOFSL or any of its affiliates or employees responsible for any such misuse and further agrees to hold MOFSL or any of its affiliates or employees free and harmless from all losses, costs, damages, expenses that may be suffered by the person accessing this information due to any errors and delays.

This report is meant for the clients of Motilal Oswal only.

Investment in securities market are subject to market risks. Read all the related documents carefully before investing.

Registration granted by SEBI and certification from NISM in no way guarantee performance of the intermediary or provide any assurance of returns to investors.

Registered Office Address: Motilal Oswal Tower, Rahimtullah Sayani Road, Opposite Parel ST Depot, Prabhadevi, Mumbai-400025; Tel No.: 022 - 71934200 / 71934263; www.motilaloswal.com.

Correspondence Address: Palm Spring Centre, 2nd Floor, Palm Court Complex, New Link Road, Malad (West), Mumbai- 400 064. Tel No: 022 71881000. Details of Compliance Officer: Neeraj Agarwal, Email Id: na@motilaloswal.com, Contact No: 022-40548085.

Grievance Redressal Cell:

Contact Person	Contact No.	Email ID
Ms. Hemangi Date	022 40548000 / 022 67490600	query@motilaloswal.com
Ms. Kumud Upadhyay	022 40548082	servicehead@motilaloswal.com
Mr. Ajay Menon	022 40548083	am@motilaloswal.com

Registration details of group entities.: Motilal Oswal Financial Services Ltd. (MOFSL): INZ000158836 (BSE/NSE/MCX/NCDEX); CDSL and NSDL: IN-DP-16-2015; Research Analyst: INH000000412 . AMFI: ARN .: 146822. IRDA Corporate Agent – CA0579. Motilal Oswal Financial Services Ltd. is a distributor of Mutual Funds, PMS, Fixed Deposit, Insurance, Bond, NCDs and IPO products.

Customer having any query/feedback/ clarification may write to query@motilaloswal.com. In case of grievances for any of the services rendered by Motilal Oswal Financial Services Limited (MOFSL) write to grievances@motilaloswal.com, for DP to dpgrievances@motilaloswal.com.